

# CORPORACIÓN DE LAS ARTES MUSICALES DE PUERTO RICO (A Component Unit of the Commonwealth of Puerto Rico)

Basic Financial Statements and Required Supplementary Information

For the Fiscal Year Ended June 30, 2021.

# CORPORACIÓN DE LAS ARTES MUSICALES DE PUERTO RICO

(A Component Unit of the Commonwealth of Puerto Rico)

# **Table of Contents**

Independent Auditor's Report	3
Management's Discussion and Analysis (Unaudited)	6
Basic Financial Statements: Statements of Net Position (Deficit)	12
Statements of Cash Flows	
Other Supplementary Information:	
Combined Schedule of Net Position (Deficit)	38
Combined Schedule of Revenues, Expenses and Changes in Net Position (Deficit)	39
Combined Schedule of Cash Flows	40



#### INDEPENDENT AUDITOR'S REPORT

The Board of Directors of Corporación de las Artes Musicales de Puerto Rico (A Component Unit of the Commonwealth of Puerto Rico)

#### Opinion

We have audited the accompanying financial statements of Corporación de las Artes Musicales de Puerto Rico (a Component Unit of the Commonwealth of Puerto Rico, the Corporation), which comprise the balance sheet as of June, 30 2021, and the related statement of income, net assets, and cash flow for the year then ended, and the related notes to the financial statements.

In our opinion, the financial statements referred to above present fairly, in all material respects, the financial position of Corporación de las Artes Musicales de Puerto Rico as of June, 30 2021, and the results of its operations and its cash flow for the year then ended in accordance with accounting principles generally accepted in the United States of America.

#### **Basis for Opinion**

We conducted our audit in accordance with auditing standards generally accepted in the United States of America. Our responsibilities under those standards are further described in the Auditor's Responsibilities for the Audit of the Financial Statements section of our report. We are required to be independent of Corporación de las Artes Musicales de Puerto Rico and to meet our other ethical responsibilities in accordance with the relevant ethical requirements relating to our audit. We believe that the audit evidence we have obtained is sufficient and appropriate to provide a basis for our audit opinion.

#### **Emphasis of Matter**

Substantial Doubt about the Company's Ability to Continue as a Going Concern

As discussed in Note 8 to the basic financial statements, the Corporation is highly dependent on the Commonwealth of Puerto Rico (the Commonwealth) appropriations to finance its operations. The financial difficulties experienced by the Commonwealth, including the uncertainty as to its ability to fully satisfy its obligations, raises substantial doubt about the Corporation's ability to continue as a going concern. Management's plans in regard to these matters. The basic financial statements do not include any adjustments that might result from the outcome of this uncertainty.

#### Other Matters

Required Supplementary Information

Accounting principles generally accepted in the United States of America require that the Management's Discussion and Analysis on pages 6 through 10 be presented to supplement the basic financial statements. Such information, although not a part of the basic financial statements, is required by the Governmental Accounting Standards Board, who considers it to be an essential part of financial reporting for placing the basic financial statements in an appropriate operational, economic, or historical context. We have applied certain limited procedures to the required supplementary information in accordance with auditing standards generally accepted in the United States of America, which consisted of inquiries of management about the methods of preparing the information and comparing the information for consistency with management's responses to our inquiries, the basic financial statements, and other knowledge we obtained during our audit of the basic financial statements. We do not express an opinion or provide any assurance on the information because the limited procedures do not provide us with sufficient evidence to express an opinion or provide any assurance.



#### Other Supplementary Information

Our audit was conducted for the purpose of forming opinion on the basic financial statements as a whole. The accompanying supplementary information included in page 38 through 40 is presented for purposes of additional analysis and is not a required part of the basic financial statements. Such information is the responsibility of management and we derived from and relates directly to the underlying accounting and other records used to prepare the basic financial statements. The information has been subjected to the auditing procedures applied in the audit of thebasic financial statements and certain additional procedures, including comparing and reconciling such information directly to the underlying accounting and other records used to prepare the basic financial statements or to the basic financial statements themselves, and other additional procedures in accordance with auditing standards generally accepted in the United States of America. In our opinion, except for the effect on the supplementary information of the matters discussed in the Basis for Qualified Opinion paragraph, the information is fairly stated in all material respects in relation to the basic financial statements as a whole.

#### **Responsibilities of Management for the Financial Statements**

Management is responsible for the preparation and fair presentation of the financial statements in accordance with accounting principles generally accepted in the United States of America, and for the design, implementation, and maintenance of internal control relevant to the preparation and fair presentation of financial statements that are free from material misstatement, whether due to fraud or error.

In preparing the financial statements, management is required to evaluate whether there are conditions or events, considered in the aggregate, that raise substantial doubt about Corporación de las Artes Musicales de Puerto Rico's ability to continue as a going concern within one year after the date that the financial statements are available to be issued.

### Auditor's Responsibilities for the Audit of the Financial Statements

Our objectives are to obtain reasonable assurance about whether the financial statements as a whole are free from material misstatement, whether due to fraud or error, and to issue an auditor's report that includes our opinion. Reasonable assurance is a high level of assurance but is not absolute assurance and therefore is not a guarantee that an audit conducted in accordance with generally accepted auditing standards will always detect a material misstatement when it exists. The risk of not detecting a material misstatement resulting from fraud is higher than for one resulting from error, as fraud may involve collusion, forgery, intentional omissions, misrepresentations, or the override of internal control. Misstatements are considered material if there is a substantial likelihood that, individually or in the aggregate, they would influence the judgment made by a reasonable user based on the financial statements.

In performing an audit in accordance with generally accepted auditing standards, we:

- Exercise professional judgment and maintain professional skepticism throughout the audit.
- Identify and assess the risks of material misstatement of the financial statements, whether due to fraud or
  error, and design and perform audit procedures responsive to those risks. Such procedures include
  examining, on a test basis, evidence regarding the amounts and disclosures in the financial statements.
- Obtain an understanding of internal control relevant to the audit in order to design audit procedures that are appropriate in the circumstances, but not for the purpose of expressing an opinion on the effectiveness of Corporación de las Artes Musicales de Puerto Rico's internal control. Accordingly, no such opinion is expressed.
- Evaluate the appropriateness of accounting policies used and the reasonableness of significant accounting estimates made by management, as well as evaluate the overall presentation of the financial statements.
- Conclude whether, in our judgment, there are conditions or events, considered in the aggregate, that raise substantial doubt about Corporación de las Artes Musicales de Puerto Rico's ability to continue as a going concern for a reasonable period of time.




We are required to communicate with those charged with governance regarding, among other matters, the planned scope and timing of the audit, significant audit findings, and certain internal control related matters that we identified during the audit.

# Strategic CPA Consulting Group, LLC

Strategic CPAs Consulting Group, LLC Certified Public Accountants & Consultants License Number 342 Expiration Date December 1<sup>st</sup>, 2022

San Juan, Puerto Rico August 6, 2022.



#### CORPORACIÓN DE LAS ARTES MUSICALES DE PUERTO RICO

(A Component Unit of the Commonwealth of Puerto Rico)

#### MANAGEMENT DISCUSSION AND ANALYSIS (UNAUDITED)

FISCAL YEAR ENDED JUNE 30, 2021.

This section of the Corporación de las Artes Musicales de Puerto Rico (the Corporation) annual financial report presents management's discussion and analysis (MD&A) of financial performance during the year ended June 30, 2021. This MD&A should be read in conjunction with the Corporation's basic financial statements and notes.

#### OVERVIEW OF THE BASIC FINANCIAL STATEMENTS

The Corporation's financial report consists of this MD&A, financial statements and notes to the financial statements. The Corporation's basic financial statements are prepared using U.S. generally accepted accounting principles applied to government units using the economic resources measurement focus and the accrual basis of accounting where revenues are recognized when earned and expenses are recognized when incurred, regardless of the timing of related cash flows.

All assets, deferred outflows of resources, liabilities and deferred inflows of resources of the Corporation at June 30, 2021 are included in the statement of net position. For the year ended June 30, 2021 the Corporation revenues and expenses are reported in the statements of revenues, expenses and changes in net position. The statement of cash flows reports, cash receipts, cash payments and net changes in cash resulting from operating, financing and investing activities.

#### FINANCIAL HIGHLIGHTS

This section of the Corporation's annual financial report presents our discussion and analysis of the Corporation's financial performance during fiscal year ended June 30, 2021.

- The total assets amounted to \$7,049,431 and is below liabilities by \$30,429,330 which amounted to \$37,478,760 at the close of the current fiscal year.
- At the close of the fiscal year, the Corporation reported net deficit amounting to \$29,132,610; this shows a decrease of \$2,448,146 as compared to prior year's net deficit.
- The Cash and accounts receivable amounted to \$6,091,748 represent 86.4% of total assets.
- In net position, \$945,585 represents net investment in capital assets (e.g. furniture and equipment, musical instruments and library), which are not available for future spending.
- The operating loss for the year was \$3,447,076. This loss is \$10,204,987 less than prior year's operating loss
- At the close of the fiscal year the Corporation net position (deficit) amounting to \$(29,132,610), which shows a decrease of \$2,448,146 as compared to prior year net position (deficit).
- At the close of the fiscal year the Corporation operating revenues of \$477,939 which shows an increase of \$201,231 or 72.7%, in comparison to prior year.

As noted earlier, net position may serve as a useful indicator of the Corporation financial position.

FISCAL YEAR ENDED JUNE 30, 2021.

#### FINANCIAL ANALYSIS

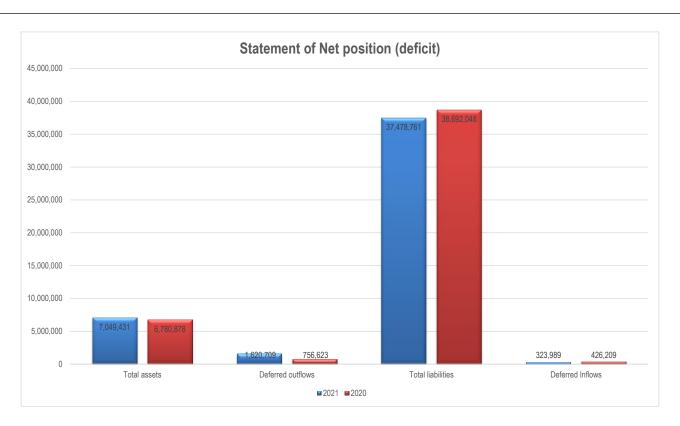
The Corporation condensed Statements of Net Position (Deficit) as of June 30, 2021 and 2020 were as follows:

Statement of net position		<u>2021</u>	2020
<u>Assets</u>			
Current and other assets	\$	6,103,846	\$ 5,759,476
Noncurrent assets		945,585	1,021,402
Total assets		7,049,431	6,780,878
Deferred outflows of resources -			
OPED and pension related		1,620,709	 756,623
<u>Liabilities</u>			
Current liabilities		1,705,947	3,155,473
Noncurrent liabilities		35,772,814	 35,536,575
Total liabilities		37,478,761	 38,692,048
Deferred inflows of resources -			
pension related		323,989	 426,209
Net position (Deficit)			
Net investment in capital		945,585	1,021,402
Restricted		200,000	200,000
Unrestricted	(	(30,278,195)	 (32,802,158)
	\$ (	(29,132,610)	\$ (31,580,756)

## Net Position Fiscal year 2021 compared to 2020

- Current and other assets- The current and other assets increased by \$344,370 or 5.9% as compared to prior year; mainly due to increase in cash.
- Cash- This Corporation has a cash management account that supplies all funds for the operations of the
  Corporation and its related companies. The cash accounts are divided by programs. Each program has
  a regular account, which receives all deposits, especially the monthly legislative funds and generates
  payments to suppliers. In addition, the Corporation makes payments to professors of the "Servicios
  Integrados a la Comunidad" educational programs. The Corporation and its subsidiaries companies have
  only one payroll bank account, but expenses are recorded in each subsidiary.
- Non-current assets- The long term assets decreased by \$75,817 mostly due to accumulated depreciation that reduce capital assets during the fiscal year 2021.
- Current liabilities- The current liabilities decreased by \$1,449,526 mostly due to decrease in the total pension liability compared to prior year.
- Non-current liabilities- Non-current liabilities comprise the accrual for termination benefits. The CAM's non-current liabilities increased by \$236,239 or 25.5% at June 30, 2021.
- Net position (deficit) represents the residual interest in assets after liabilities are deducted. The net deficit decreased by \$2,448,146; or 7.8%, from \$31,580,756 as of June 30, 2020 to \$29,132,610 as of June 30, 2021.

FISCAL YEAR ENDED JUNE 30, 2021.



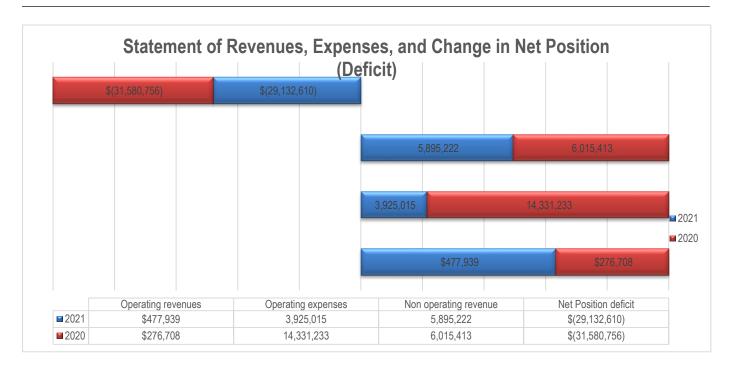
The Corporation's condensed statements of Revenues, Expenses and Change in the Net Position (Deficit) for the years ended in June 30, 2021 and 2020 were as follows:

Statement of Revenues, Expenses and		
Change in Net Position (Deficit)	<u>2021</u>	<u>2020</u>
Operating revenues	\$ 477,939	\$ 276,708
Operating expenses	3,925,015	14,331,233
Operating loss	(3,447,076)	(14,054,525)
Non operating revenue	5,895,222	6,015,413
Decrease in net position (deficit)	2,448,146	(8,039,112)
Net position (deficit), beginning of year	(31,580,756)	(23,541,644)
Net Position deficit, end of year	\$ (29,132,610)	\$(31,580,756)

# Revenues, Expenses and Change in Net Position Fiscal year 2021 compared to 2020

- Operating revenues- Operating revenue represents administrative services charged to customer. The operating revenues for the current and prior year were \$477,939 and \$276,708 respectively.
- Non-operating revenues- The net operating revenues decreased by \$120,191 or 2%, as compared to
  prior fiscal year. The Corporación de las Artes Musicales de Puerto Rico received less grants and
  legislative appropriations in 2021 than in 2020. Most of the revenues during 2020 are from non-operating
  revenues, which represent 89.2% of the total revenues.

FISCAL YEAR ENDED JUNE 30, 2021.



#### **Capital Assets and Debt Administration**

Capital Assets- The total capital assets are as follows:

- Furniture and equipment- All assets in administrative area, such as executive offices, finance, personnel and general services.
- Musical instruments- All instruments used in the public center where the programs are implemented.
- Motor vehicle- The automobile for the Executive Director.
- Library- Includes all educational books and material used in the different programs. Refer to Note 1 of the basic financial statements.

#### Liabilities

Total current liability is as follows:

- Compensated absences- Employee accrue vacations at a rate of 2.5 days per month, up to a maximum of 60 days and accumulated sick leave at a rate pf 1.5 days per month, up to a maximum of 90 days. Accrued vacations and sick leave benefits as of June 30, 2021 amounted to \$529,170. Refer to Note 4 of the basic financial statements.
- Termination benefits- The Corporation accounts for termination benefits in accordance with the provisions of GASB Statement No. 47, Accounting for termination Benefits, which indicates that employers should recognize a liability and expense for voluntary termination benefits when the offer is accepted and the amount can be estimated. During the fiscal year ended in June 30, 2021, a decrease of termination benefits accrual amounted to \$48,185. This decrease was basically due to the periodic payments of amounts accrued, regarding to Act No. 70 pf July 2, 2010, which provided certain early separation benefits.

#### CORPORACIÓN DE LAS ARTES MUSICALES DE PUERTO RICO

MANAGEMENT DISCUSSION AND ANALYSIS (UNAUDITED)

(A Component Unit of the Commonwealth of Puerto Rico)

FISCAL YEAR ENDED JUNE 30, 2021.

• Total pension liability- The Orquesta Sinfónica of Puerto Rico Retirement System plan (System) is a single-employer defined benefit pension plan administered by the Board of Trustees of the Retirement System. A pension liability was determined in accordance with GASB Statement No. 27, Accounting for Pensions by State and Local Government Employers, as amended by GASB Statement No. 50, Pension Disclosures, GASB Statement No. 68, Accounting and Financial Reporting for Pensions, and GASB Statement No. 73, Accounting and Financial Reporting for Pensions and Related Assets that are not within the scope of GASB Statement No. 68 and Amendments Certain Provisions at GASB Statements No. 67 and 68. Refer to Notes 6 of the basic financial statements.

#### **BUDGETARY HIGHLIGHTS**

The consolidated budget for the fiscal year 2020-2021 was \$5,713,870. The resources include: \$5,184,000 from a Joint Resolution from Legislative Appropriations and a Special Appropriation of \$529,870.

The following summarizes the consolidated budget for the fiscal years ended June 30, 2021 and 2020, distributed to each corporation:

	Corporación
	de las Artes
	Musicales de
Year	Puerto Rico
	·
2021	\$ 5,713,870
2020	\$ 5,864,610

This financial report is designed to provide a general overview of the Corporation's finances for all those with an interest in the government's finances. Questions concerning any of the information provided in this report for additional financial information should be addressed to the Office of the Finance Director, Corporación de las Artes Musicales de Puerto Rico- P.O. Box 4122, Minillas Station, San Juan P.R. 00940-1227.

AS OF JUNE 30, 2021.

Assets	
Current assets:  Cash and cash equivalents	\$ 5,783,427
Accounts receivable:	φ 5,765,427
Individuals and private entities	18,402
Goverment entities	289,919
Other assets	12,098
	320,419
Total current assets	6,103,846
Non-currents assets:	0.45.505
Capital assets, net	945,585
Total non-current assets	945,585
Total assets	7,049,431
Deferred outflows of resources	
Pension related	1,602,866
OPEB pension related	17,843
Total deferred outflows of resources	1,620,709
Liabilities	
Current liabilities:	
Accounts payable:	
Individuals and private entities	81,840
Government entities	808,772
Accrued expenses and withholding payable	37,980 530,470
Compensated absences Termination benefits payable	529,170 48,185
Unearned revenue	200,000
Total current liabilities	1,705,947
Non-current liabilites: Termination benefits payable	266,528
OPEB liability	235,739
Total pension liability	35,270,547
Total non-current liabilities	35,772,814
Total liabilities	37,478,761
Deferred inflows of resources:	
Pension related	323,989
Total deferred inflows of resources	323,989
Net Position (deficit)	
Net investment in capital	945,585
Restricted	200,000
Unrestricted	(30,278,195)
Total net position (deficit)	\$ (29,132,610)

See accompanying notes to financial staments.

#### CORPORACIÓN DE LAS ARTES MUSICALES DE PUERTO RICO

(A Component Unit of the Commonwealth of Puerto Rico)

# STATEMENT OF REVENUES, EXPENSES AND CHANGES IN NET POSITION (DEFICIT)

FOR THE YEAR ENDED JUNE 30, 2021.

Operating revenues:	
Sale of tickets	\$ 26,539
Charges for services	 451,400
Total operating revenues	 477,939
On and the second second	
Operating expenses:	4 470 474
Salaries, payroll and fringe benefits  Pension cost	4,476,174
	(1,810,278)
Termination benefits recovery	36,922
Rent	117,461
Scholarships and financial aid  Travel and meals	39,000
	1,904
Publicity and advertisement	56,265
Professional, artistic and cosulting services Utilities	768,123
	9,269
Depreciation	80,577 24,122
Repairs and maintenance	
Insurance and other expenses	 125,476
Total operating expenses	 3,925,015
Operating loss	(3,447,076)
Non-operating revenues:	
Legislative appropriations	5,184,000
Special appropriations	529,870
Donations	151,777
Interest and other income	 29,575
Total non-operating revenues	5,895,222
rotarnon-operating revenues	 5,695,222
Change in net position (deficit)	2,448,146
Net position ( deficit) at beginning of year	 (31,580,756)
Net position (deficit) at end of year	\$ (29,132,610)

See accompanying notes to financial staments.

FOR THE YEAR ENDED JUNE 30, 2021.

Cash flows from operating activities Receipts from customers Payments to suppliers Payments to employees Other	\$ 477,939 (1,254,686) (4,883,777) (92,174)
Net cash used in operating activities	(5,752,698)
Cash flows fron noncapital financing activities Commonwealth appropiations Donations Other non-operating receipts	 5,713,870 151,777 22,870
Net cash provided by noncapital financing activies	5,888,517
Cash flows from capital and related financing activities Purchase of capital assets	 (4,760)
Net cash used by capital and related financing activies	(4,760)
Cash Flows from investing activities Interest from bank accounts	6,705
Net cash provided by investing activities	 6,705
Net change in cash and cash equivalents	137,764
Cash and cash equivalents at beginning of year	 5,645,663
Cash and cash equivalents at end of year	\$ 5,783,427
RECONCILIATION OF OPERATING LOSS TO NET CASH USED IN OPERATING ACTIVITIES	
Operating loss	\$ (3,447,076)
Adjustment to reconcile operating loss to net cash provided by (used in) operating activities:  Depreciation Increase in assets:	80,577
Accounts receivable Increase (decrease) in deferred outflows of resources	(206,606)
OPED related Pension related Increase (decrease) in liabilities	401 (864,427)
Accounts payable Accrued expenses and withholding payable OPEB liability	(537) (159,944) 9,442
Total pension liability	(1,062,308)
Decrease in deferred inflows of resources	 (102,220)
Net cash used in operating activities	\$ (5,752,698)

The accompanying notes are an integral part of these statements.

FISCAL YEAR ENDED JUNE 30, 2021

#### **NOTE 1 REPORTING ENTITY**

The Corporación de las Artes Musicales de Puerto Rico (the Corporation) is a public corporation and component unit of the Commonwealth of Puerto Rico (the Commonwealth) created on July 31, 1985, pursuant to Act No. 4, as amended, (the Act) to replace the Administración para el Fomento de las Artes y la Cultura originally created on May 30, 1980 under Act No. 76. The Corporation was created to develop and execute the public policy towards the development to the fine arts and cultural programs for Puerto Rico and its people.

The Corporation is responsible for its debts and is entitled to its surplus.

<u>Board of Directors</u>- The Board of Directors is appointed by the Governor of the Commonwealth, with the counsel and approval of the Senate of Puerto Rico. The Board has the power to make decisions and is responsible for them.

<u>Designation of management</u>- The Board of Directors appoints an Executive Director who appoints the other members of management. Management reports to the Board of Directors.

<u>Capacity to manage operations</u>- The Corporation has the legal capacity to make significant decisions in the managing of its operations. This legal capacity includes but is not limited to: control of its assets, which include facilities and properties; formalize contracts and develop programs.

#### **Basis of Presentation- Blended Component Unit**

The basic financial statements of the Corporation as of June 30, 2021 include the financial position and operations of the Corporación de las Artes Escénico-Musicales de Puerto Rico and the Corporación de la Orquesta Sinfónica de Puerto Rico.

The Corporación de las Artes Escénico Musicales de Puerto Rico and the Corporación de la Orquesta Sinfónica de Puerto Rico were created as subsidiaries of the Corporation, pursuant to Acts No. 42 and 44, approved on May 12, 1980, respectively to develop, coordinate and promote the operation and programs of the Orquesta Sinfónica de Puerto Rico and in addition, provides for the incorporation of Festival Casals, Museo Pablo Casals, Festival de la Orquesta Sinfónica Juvenil de América and Festival Iberoamericano de las Artes.

During fiscal year ended June 30, 2021 the Corporation de las Artes Escénico-Musicales de Puerto Rico and the Corporación de la Orquesta Sinfónica de Puerto Rico present a net gain (loss) after non-operating revenues of \$(111,559) and \$2,354,238 respectively.

#### NOTE 2 SUMMARY OF SIGNIFICANT ACCOUNTING POLICIES

#### Measurement Focus, Basis of Accounting and Financial Statement Presentation

The accounting and reporting policies of the Corporation conform to the accounting rules prescribed by the Governmental Accounting Standards Board (GASB). The Corporation follows Governmental Account Standards Board pronouncements under the hierarchy established by GASB Statement No. 76, *The Hierarchy of Generally Accepted Accounting Principles for State and Local Governments*, in the preparation of its basic financial statements.

FISCAL YEAR ENDED JUNE 30, 2021

#### NOTE 2 SUMMARY OF SIGNIFICANT ACCOUNTING POLICIES (CONTINUATION)

#### Measurement Focus, Basis of Accounting and Financial Statement Presentation (continuation)

The basic financial statements utilize an "economic resources" measurement focus. The accounting objectives of this measurement focus are the determination of operating income, changes in net position (or cost recovery), financial position and cash flows. All assets and liabilities (whether current or long-term, financial, or non-financial) associated with their activities are reported. Legislative appropriations and similar items are recognized as revenue as soon as all eligibility requirements imposed by the provider have been met. The legislative appropriations and donations for permanent betterments or for any specify activity not used in the fiscal year are credited to a deferred income account and income when expended.

The basic financial statements are presented using the accrual basis of accounting. Revenues are recognized when earned and expenses (including depreciation and amortization) are recorded when the liability was incurred, or economic asset used. Revenues, expenses, gains losses, assets and liabilities from non- exchange transactions would be recognized when all applicable eligibility requirements are met and the amounts are "available".

Operating revenues and expenses generally result from providing services in connection with the Corporation ongoing operations. All revenues and expenses not meeting this definition are reported as non-operating revenues and expenses.

**Use of Estimates in the Preparation of Basic Financial Statements-** The preparation of basic financial statements in conformity with accounting principles generally accepted in the United States of America (US GAAP) requires management to make estimates and assumptions that affect reported amounts of assets and liabilities and related disclosures at the date of the basic financial statements and the reported amounts of revenues and expenses during the reporting period. Actual results could differ from those estimates.

**Cash and cash equivalents-** The Corporation maintains cash in deposit accounts with high credit financial institutions. The laws of the Commonwealth of Puerto Rico require that public fund deposited in commercial banks be collateralized when the funds exceed the amount insured by the Federal Government. The securities pledged by the banks as collateral for those deposits are under the custody of the Secretary of the Treasury in the name of the Commonwealth of Puerto Rico.

**Accounts receivable-** Accounts receivable from governmental and non-governmental customers of the Corporation are stated net of estimated allowances for doubtful accounts, which are determined based upon past collection experience and current economic conditions. These receivables arise primarily from service charges to users. Accounts receivable from the primary government and other component units that arise from service charges do not have allowances for doubtful accounts, as these are deemed fully collectible.

Management believes that the concentration of the risks mentioned above does not represent a significant risk of loss in relation to the financial position of the Corporation at June 30, 2021.

FISCAL YEAR ENDED JUNE 30, 2021

#### NOTE 2 SUMMARY OF SIGNIFICANT ACCOUNTING POLICIES (CONTINUATION)

**Capital assets-** The capital assets are stated at historical costs when purchased or at estimated fair market value when donated. Costs of normal maintenance and repairs, which do not increase the value of the asset or materially extend assets lives, are not capitalized. Assets which cost or estimated fair market value is stated under \$150 are expensed when purchased or when received as a donation.

The Museum and the historic photograph of Pablo Casals are stated at the value established when they were donated to the Corporation, which approximated the market value at such date. These assets are not depreciated. Furthermore, the artwork and historic collections exhibited in the Museum are not included in the basic financial statements due to the lack of information about their cost or market value. At present, the Museum is open to the public at Sala Sinfónica Pablo Casals in the Centro de Bellas Artes Luis A. Ferré.

Major outlays for capital assets, renewals and betterments are capitalized. In accordance with practices followed by similar entities, the Corporation records depreciation expense using the straight-line method over the following estimated useful lives:

Assets	Years
Furnitures and equipments	3-10
Library	10
Musical instruments	5
Motor vehicles	5
Software	3

**Deferred outflows/inflows of resources-** In addition to assets, the statement of net position (deficit) reports a separate section for deferred outflows of resources. This separate financial statement element, deferred outflows of resources, represents a consumption of net position that applies to a future period and will not be recognized as an outflow of resources (expenses) until then. The Corporation has one item that qualify for reporting in this category in the statement of net position (deficit), which is related to certain pension related items. The pension related items, which are related with the GASB Statement No. 68 and GASB Statement No. 71, changes in proportional share of contributions and differences between expected and actual experience, are capitalized and recognized over a period equal to the expected remaining working lifetime of active and inactive participants. Net differences between projected and actual earnings on pension plan investments is deferred and recognized over a five-year period. Pensions contributions made subsequent to the measurement date will be recognized as a reduction of the total pension liability after the next measurement date according to the requirements of the GASB Statement No. 71.

In addition to liabilities, the statement of net position (deficit) reports a separate section for deferred inflows of resources. This separate financial statement element, deferred inflows of resources, represents an acquisition of net position that applies to a future period and will not be recognized as an inflow of resources (revenue) until that time. The Corporation has two items that qualifies for reporting in this category in the statement of net position (deficit), which are related to defer income and certain pension related items (GASB Statement No. 68). Changes in proportional share of contributions, differences between expected and actual experience, and changes in actuarial assumptions, are defer red and recognized over a period equal to the expected remaining working lifetime of active and inactive participants. Net differences between projected and actual earnings on pension plan investments is deferred and recognized over a five-year period.

FISCAL YEAR ENDED JUNE 30, 2021

#### NOTE 2 SUMMARY OF SIGNIFICANT ACCOUNTING POLICIES (CONTINUATION)

**Net position (deficit)-** In basic financial statements, net position (deficit) represents the difference between assets, deferred outflows of resources, liabilities, and deferred inflows of resources in the statements of net position (deficit). The net position is reported in three categories:

- <u>Net investment in capital-</u> Consists of historical cost of capital assets less accumulated depreciation and less any debt that remains outstanding that was used to finance those assets.
- Restricted net position- Consists of net position with constraints placed on the use either by: (1) external groups such as grantors, contributors or laws and regulations of other governments, or (2) law through constitutional provisions or enabling legislation.
- <u>Unrestricted net position-</u> All other assets that do not meet the definition of "restricted" or "net investment in capital assets".

It is the Corporation policy to first use restricted position prior to the use of unrestricted position when an expense is incurred for purposes for which both restricted and unrestricted position are available. Restricted position includes assets that are legally restricted as to their use.

**Compensated absences-** Employees accrue vacations at a rate of 2.5 days per month, up to a maximum of 60 days and accumulated sick leave at a rate of 1.5 days per month, up to a maximum of 90 days. Upon retirement, an employee receives compensation for all accumulated unpaid vacation leave at the current rate. Accrued vacations and sick leave benefits as June 30, 2021 amounted to \$529,170.

**Legislative and special appropriation-** The Corporation receives from the Commonwealth of Puerto Rico appropriations for the operations that are recognized when granted.

**Contributions and donations-** The contributions and donations related to the acquisition and financing of capital expenditures are recorded as contributed capital. The contributed capital for operations was recorded as revenue when received. The contributions and donations for permanent betterments not used in the fiscal year are credited to deferred revenues account and credited to revenue when expended.

**Impairment of long-lived assets-** The Corporation follows GASB Statement No. 42, *Accounting and Financial Reporting for Impairments of Capital Assets and for Insurance Recoveries.* This statement establishes accounting and financial reporting standards for impairment of capital assets. A capital asset is considered impaired when its service utility has declined significantly and unexpectedly. This statement also establishes accounting requirements for insurance recoveries.

A capital asset generally should be considered impaired if both: (a) the decline in service utility of the capital asset is large in magnitude, and (b) the event or change in circumstance is outside the normal life cycle of the capital asset. During the year ended June 30, 2021, the Corporation performed an impairment analysis of its capital assets and did not identify impairments to be recorded in its basic financial statements.

FISCAL YEAR ENDED JUNE 30, 2021

#### NOTE 2 SUMMARY OF SIGNIFICANT ACCOUNTING POLICIES (CONTINUATION)

**Accounting for pension costs-** The Corporation accounts for pension under the provisions of GASB No. 67, *"Financial for Pension Plans, an amendment of GASB No. 25"*, which change the computation and assumptions of total pension liability (NPL), and GASB Statement No. 68, *"Accounting and Financial Reporting for Pensions-an amendment of GASB No. 27"*, which were effective for fiscal years beginning after June 15, 2013 and June 15, 2014, respectively.

For purposes of the stand-alone basic financial statements of the plan trust, the pension cost is accounted from the standpoint of a participant in a single-employer defined benefit pension plan. Accordingly, pension costs recognized are equal to the statutorily or contractually required contributions, with a liability recorded for any unpaid required contributions. The basis of accounting used by the Corporation was accrual basis.

For purposes of measuring the total pension liability, deferred outflows of resources and deferred inflows of resources related to pensions, and pension expense, information about the fiduciary net position of the Pension Plans (the Plans) and additions to/deductions from their fiduciary net position have been determined on the same basis as they are reported by the Plans. For this purpose, benefit payments (including refunds of employee contributions) are recognized when due and payable in accordance with the benefit terms. Investments are reported at fair value.

**Risk management-** The Corporation is exposed to various risks of loss from torts; theft of, damage to, and destruction of assets; business interruption; errors and omissions; natural disaster; among other. Commercial insurance coverage is purchased for claims arising from such matters. Settled claims have not exceeded this commercial insurance coverage in any of the 3 preceding years.

**Termination benefits-** The Corporation accounts for termination benefits in accordance with the provisions of GASB No. 47, *Accounting for Termination Benefits*, which indicates that employers should recognize a liability and expense for voluntary termination benefits when the offer is accepted, and the amount can be estimated. A liability and expense for involuntary termination benefits should be recognized when a plan of termination has been approved by those with the authority to commit the government to the plan, the plan has been communicated to the employees and the amount can be estimated.

FISCAL YEAR ENDED JUNE 30, 2021

#### NOTE 2 SUMMARY OF SIGNIFICANT ACCOUNTING POLICIES (CONTINUATION)

**Future accounting pronouncements-** GASB has issued the following statements that the Corporation has not yet adopted:

- GASB Statement No. 87, Leases. The requirements of this Statement are effective for reporting periods beginning after December 15, 2021.
- GASB Statement No. 89, Accounting for Interest Cost Incurred before the End of a Construction Period.
   The requirements of this Statement are effective for reporting periods beginning after December 15, 2020. Earlier application is encouraged.
- GASB Statement No. 91, Conduit Debt Obligations. The requirements of this Statement are effective for reporting periods beginning after December 15, 2021. Earlier application is encouraged.
- GASB Statement No. 92, Omnibus 2020. The requirements of this Statement are effective for reporting periods beginning after June 15, 2021. Earlier application is encouraged.
- GASB Statement No. 94, Public-Private and Public-Public Partnerships and Availability Payment Arrangements. The requirements of this Statement are effective for reporting periods beginning after June 15, 2022. Earlier application is encouraged.
- GASB Statement No. 96, Subscription-Based Information Technology Arrangements. The requirements
  of this Statement are effective for reporting periods beginning after June 15, 2022. Earlier application is
  encouraged.
- GASB Statement No. 97, Certain Component Unit Criteria, and Accounting and Financial Reporting for Internal Revenue Code Section 457 Deferred Compensation Plans. The requirements of this Statement are effective for reporting periods beginning after December 15, 2021. Earlier application is encouraged.
- GASB Statement No. 98, The Annual Comprehensive Financial Report, establish the term annual comprehensive financial report and its acronym ACFR. That new term and acronym replace instances of comprehensive annual financial report and its acronym in generally accepted accounting principles for state and local government. The requirements of this statement are effective for reporting periods beginning after December 15, 2021. Earlier application is encouraged.

Management is evaluating the impact that these statements will have, if any, on the Corporation's basic financial statements.

#### **CONCENTRATION OF RISKS**

	Rest	ricted		Unrestricted						
Boo	ok balance	Bar	nk balance		Book balance			Book balance Bank		
\$	200,000	\$	200,000		\$	5,583,427		\$	5,649,591	

FISCAL YEAR ENDED JUNE 30, 2021

#### NOTE 2 SUMMARY OF SIGNIFICANT ACCOUNTING POLICIES (CONTINUATION)

#### **CONCENTRATION OF RISKS (CONTINUATION)**

**Custodial credit risk-** This is the risk that in the event of a bank failure, the Corporation's deposits may not be recovered. At June 30, 2021 all the Corporation's bank accounts and deposits are maintained in domestic commercial banks, which are required by the Commonwealth to maintain collateral securities pledged for security of public deposits at amounts in excess of federal insurance coverage. Deposits either insured or collateralized are not considered to be subject to custodial credit risk.

In April 2016, the Commonwealth enacted the Puerto Rico Emergency Moratorium and Rehabilitation Act (The "Moratorium Act"), whereby the Commonwealth and certain instrumentalities suspended the payment of debt service on their respective debts and redirected certain revenues assigned to certain public corporations for the funding of operational expenses.

On April 8, 2016 the Governor of Puerto Rico signed an executive order, E0-2016-010 (EO 10), declaring GOB to be in a state of emergency pursuant to Act.21. EO 10, in accordance with the emergency powers provided for in Act No. 21, implemented a regulatory framework governing GDB's operations and liquidity, including establishing a procedure with respect to governmental withdrawals, payments and transfer requests in respect of funds held on deposit at GOB and loan disbursements by GDB. The procedures implemented by the EO 10 resulted in restrictions on the ability of the Corporation to withdraw any funds held on deposit at GDB.

In addition, in response to this crisis, in June 2016 the U.S. Federal Government enacted the Puerto Rico Oversight, Management and Economic Stability Act (PROMESA), which among other things, establishes an oversight board (the Oversight Board) composed of seven members appointed by the U.S. Federal Government, with broad powers over the finances of the Commonwealth and its instrumentalities.

PROMESA seeks to provide the Commonwealth with (1) fiscal and economic discipline through the creation of the Oversight Board, (2) relief from creditor lawsuits through the enactment of a temporary stay on litigation to enforce rights or remedies related to outstanding liabilities of the Commonwealth and its instrumentalities and municipalities and (3) two separate process for the restructuring of the debt obligations of such entities.

In January 2018, the Commonwealth enacted the Financial Emergency and Fiscal Responsibility Act to replace certain provisions of the Moratorium Act. It extended the Governor's power to suspend debt service obligations until year 2018, by prioritizing the payment of essential services over debt service.

In addition, in February 2018 it submitted a fiscal plan that was approved by the Oversight Board, which among other initiatives, it calls for significant reductions in operational expenses and subsides for the municipalities and the University of Puerto Rico.

In May 2018, the Commonwealth and the Oversight Board filed for bankruptcy under Title III of PROMESA for restructuring of the Commonwealth and certain of its instrumentalities.

# **NOTE 3 CAPITAL ASSETS**

Capital assets activity for the year ended June 30, 2021 was as follows:

	;	Balance 30-Jun-20	Recla	ssifications	ln	creases	Dec	reases	_	Balance )-Jun-21
Capital assets, not being depreciated:										
Art collection/Historical Trasures	\$	568,000	\$	-	\$	-	\$	-	\$	568,000
Construction in progress								-		-
Total capital assets, not										
being depreciated		568,000								568,000
Capital assets, being depreciated/amortized	l:									
Leasehold improvement		112,000		-		-		-		112,000
Furniture and equipments		297,680		-		-		-		297,680
Musical instruments		540,970		-		-		-		540,970
Library		115,783		-		4,760		-		120,543
Computer software		85,980		-		-		-		85,980
Computer equipment		91,048		-		-		-		91,048
Vehicles		27,648						_		27,648
Total capital assets, being										
depreciated		1,271,109	-			4,760				1,275,869
Total cost basis of capital assets		1,839,109	-	-		4,760		-		1,843,869
ss: accumulated depreciation:										
Leasehold improvement		(16,800)		-		(5,600)		-		(22,400)
Furniture and equipments		(231,852)		-		(24,091)		-		(255,943)
Musical instruments		(316,148)		-		(23,580)		-		(339,728)
Library		(96,333)		-		(4,126)		-		(100,459)
Computer software		(61,226)		-		(9,117)		-		(70,343)
Computer equipment		(67,700)		-		(14,063)		-		(81,763)
Vehicles		(27,648)								(27,648)
Total accumulated depreciation		(817,707)		-		(80,577)		-		(898,284)
Net capital assets	\$	1,021,402	\$	-	\$	(75,817)	\$	-	\$	945,585

# **NOTE 4 LONG-TERM DEBT**

Changes in non-current liabilities for the year ended June 30, 2021 are as follows:

			seginning Balance	Ad	ditions	Re	ductions	Ending Balance		Amount due within one year	
Termination benefits		\$	362,898	\$	-	\$	48,185	\$	314,713	\$	48,185
Compensated absences			632,959		-	10	03,789.00		529,170		529,170
Other postemployment benefits			226,237		9,502		-		235,739		17,843
Total pension liability		3	6,332,854			2,0	95,560.00		34,237,294	1	,319,045
	Total	\$3	7,554,948	\$	9,502	\$ :	2,247,534	\$	35,316,916	\$ 1	,914,243

FISCAL YEAR ENDED JUNE 30, 2021

#### **NOTE 5 VOLUNTARY TERMINATION BENEFITS**

On July 2, 2010 the Commonwealth enacted Act No.70, to establish a program that provides benefits of early retirement or economic incentives for voluntary employment termination to eligible employees, as defined, including employees of the Corporation. Act No. 70 established that early retirement benefits will be provided to eligible employees that have completed between 15 to 29 years of credited services in the Retirement System and will consist of biweekly benefits ranging from 37.5% to 50.0% of each employee's salary, as defined. In this early retirement benefit program, the Corporation will make the employer contributions to the Retirement System and pay the corresponding pension until the employee complies with the requirements of age and 30 days of creditable service of the Retirement System.

Economic incentives are available to eligible employees who have less than 15 years of credited service in the Retirement System or who have at least 30 years of credited service in the Retirement Service and the age for retirement or who have the age for retirement. Economic incentives will consist of a lump sum payment ranging from one-month to six-month salary based on employment years. Additionally, eligible employees that choose to participate in the early retirement benefits program or that choose the economic incentive and have less than 15 years of creditable services in the Retirement System are eligible to receive health plan coverage for up to 12 months in health plan selected by management of the Corporation.

The financial impact resulting for the benefits granted to participants by Act No. 70 in the Corporation's basic financial statements resulted in a liability of \$314,713 which was presented in the statement of net position (deficit) as of June 30, 2021. The charges for the termination benefits were recorded net of annual payments required by Act No. 70 of \$48,185 for the year ended June 30, 2021.

#### **NOTE 6 RETIREMENT PLAN**

The Employees' Retirement System of the Government of the Commonwealth of Puerto Rico (ERS) is a multiemployer defined benefit plan administered by the Retirement System Board.

The Corporation accounts for pension liability based on actuarial valuations measured as of the beginning of the year (June 30, 2019). The Corporation retirement plan were administered as trusts following the guidance in GASB Statement No. 73 since there are no assets accumulated in trusts meeting the following criteria established by GASB Statement No. 68:

- Contributions from employers and nonemployer contributing entities to the pension plan and earnings on those contributions are irrevocable.
- Pension plan assets are dedicated to providing pensions to plan members in accordance with the benefit terms.
- Pension plan assets are legally protected from the creditors of employers, nonemployer contributing entities, and the pension plan administrator. Defined benefit pension plan assets also are legally protected from creditors of the plan members.

On January 18, 2022, the Title III Court entered an order confirming the Eighth Amended Plan for the Commonwealth, ERS, and PBA. The Eighth Amended Plan preserves all accrued pension benefits for current retirees and employees at ERS. For further information on the Eighth Amended Plan's impact on pension benefits, refer to the final version of the Eighth Amended Plan, which is available at https://cases.primeclerk.com/puertorico/Home-DocketInfo.

FISCAL YEAR ENDED JUNE 30, 2021

#### **NOTE 6 RETIREMENT PLAN (CONTINUATION)**

#### **ERS**

*Plan Description* – Prior to Act No. 106-2017, ERS administered different benefit structures pursuant to Act No. 447-1951, as amended, including a cost-sharing, multi-employer, defined benefit program, a

defined contribution program (System 2000 program) and a contributory hybrid program. Benefit provisions vary depending on member's date of hire. Substantially all full-time employees of the Commonwealth and its instrumentalities (the Commonwealth, 78 municipalities, and 55 public corporations) were covered by the ERS. These benefits were paid by the ERS until June 30, 2018. Through Act No. 106-2017, the Commonwealth transformed the retirement systems into a single pay-asyou-go system (whereby future benefit payments are guaranteed by the Commonwealth's General Fund) and created the Retirement System Board as the new Retirement Systems governing body.

Certain provisions are different for the three groups of members who entered ERS prior to July 1, 2013, as described below:

- Members of Act No. 447 are generally those members hired before April 1, 1990 (contributory, defined benefit program).
- Members of Act No. 1 of February 16,1990 (Act No 1) are generally those members hired on or after April 1, 1990, and on or before December 31, 1999 (contributory, defined benefit program).
- Members of Act No. 305 of September 24,1999 (Act No. 305-1999 or System 2000) are generally those members hired on or after January 1, 2000, and on or before June 30, 2013 (defined contribution program).

All regular employees hired for the first time on or after July 1, 2013, and former employees who participated in the defined benefit program and the System 2000 program, and were rehired on or after July 1, 2013, became members of the Contributory Hybrid Program as a condition to their employment. In addition, employees who at June 30, 2013, were participants of previous programs became part of the Contributory Hybrid Program on July 1, 2013. Also, Act No. 3 of April 4, 2013 (Act No. 3 of 2013) froze all retirement benefits accrued through June 30, 2013 under the defined benefit program and, thereafter, all future benefits accrued under the defined contribution formula used for the System 2000 participants.

The Commonwealth, through Act No. 106-2017, created a "New Defined Contribution Plan" that consisted of a trust fund, not subject to the provisions of Act No. 219-2012, known as "The Trusts Act", that will maintain an individual account for each participant of the Retirement Systems that becomes a participant of the plan.

The following employees will participate in the New Defined Contribution Plan:

- All active participants of the ERS as of July 1, 2017
- New hires entering the public service workforce after July,1 2017
- Any business or public corporation with employees not participating in the Retirement Systems
  as of July 1, 2017, can, through an approved resolution by its board of directors or governing
  body, join the New Defined Contribution Plan. The Retirement Systems Board is responsible of
  establishing the eligibility requirements and procedures to be followed to join the New Defined
  Contribution Plan.

Enrollment in the New Defined Contribution Plan is optional for the chiefs of public corporations and for employees of public corporations of the Commonwealth of Puerto Rico working and living outside the territorial limits of Puerto Rico.

FISCAL YEAR ENDED JUNE 30, 2021

#### **NOTE 6 RETIREMENT PLAN (CONTINUATION)**

The following summary of ERS plan provisions is intended to describe the essential features of the plan. All eligibility requirements and benefit amounts should be determined in strict accordance with the applicable laws and regulations.

#### Service Retirements

(a) Eligibility for Act No. 447-1951 Members: Act No. 447-1951 members who were eligible to retire as of June 30, 2013 would continue to be eligible to retire at any time. Prior to July 1, 2013, Act No. 447-1951 members could retire upon (1) attainment of age 55 with 25 years of credited service; (2) attainment of age 58 with 10 years of credited service; and (3) any age with 30 years of credited service, (4) for Public Officers in High-Risk Positions (the Commonwealth Police and Firefighter Corps, the Municipal Police and Firefighter and the Custody Office Corps), attainment of age 50 with 25 years credited service, and (5), for Mayor of Municipalities, attainment of age 50 with 8 years credited service as a Mayor. In addition, Act No. 447 members who attained 30 years of credited service by December 31, 2013 would be eligible to retire at any time.

Act No. 447 members who were not eligible to retire as of June 30, 2013 and did not attain 30 years of credited service by December 31, 2013 are eligible to retire with 10 years of credited service upon attainment of the retirement eligibility age shown in the table below.

	Attained age	
D	as of June 30,	Retirement
Date of birth	2013	eligibility age
July 1, 1957 or later	55 or less	61
July 1, 1956 to June 30, 1957	56	60
Before July 1, 1956	57 and up	59

In addition to the requirements in the table above, Act No. 447 Public Officers in High-Risk Positions who were not eligible to retire as of June 30, 2013 and did not attain 30 years of credited service by December 31, 2013 are eligible to retire directly from active service upon the attainment of age 55 with 30 years of credited service.

- (b) Eligibility for Act No. 1 Members: Act No. 1-1990 members who were eligible to retire as of June 30, 2013 continue to be eligible to retire at any time. Prior to July 1, 2013, Act No. 1-1990 members could retire upon (1) attainment of age 55 with 25 years of credited service and (2) attainment of age 65 with 10 years of credited service, (3) for Public Officers in High-Risk Positions, any age with 30 years of credited service, (4) for Mayor, attainment of 50 age and 8 years of credited service of Mayor.
  - Act No. 1-1990 members who were not eligible to retire as of June 30, 2013, are eligible to retire upon attainment of age 65 with 10 years of credited service. In addition, Act No. 1 Public Officers in High-Risk Positions who were not eligible to retire as of June 30, 2013 are eligible to retire directly from active service upon the attainment of 55 with 30 years of credited service.
- (c) Eligibility for System 2000 Members: System 2000 members who were eligible to retire as of June 30, 2013, continue to be eligible to retire at any time. Prior to July 1, 2013, System 2000 members could retire upon attainment of age 55 for Public Officers in High-Risk Positions and upon attainment of age 60 otherwise.

#### **NOTE 6 RETIREMENT PLAN (CONTINUATION)**

System 2000 members who were not eligible to retire as of June 30, 2013 are eligible to retire upon attainment of age 55 for Public Officers in High-Risk Positions and upon attainment of the retirement eligibility age shown in the table below otherwise.

	Attained age	
Date of birth	as of June 30, 2013	Retirement eligibility age
July 1, 1957 or later	55 or less	65
July 1, 1956 to June 30, 1957	56	64
July 1, 1955 to June 30, 1956	57	63
July 1, 1954 to June 30, 1955	58	62
Before July 1, 1954	59 and up	61

- (d) Eligibility for Members Hired after June 30, 2013: Attainment of age 58 if a Public Officers in High-Risk Positions and attainment of age 67 otherwise.
- (i) Service Retirement Annuity Benefits

An annuity payable for the lifetime of the member equal to the annuitized value of the balance in the Defined Contribution Hybrid Contribution Account at the time of retirement, plus, for Act No. 447 and Act No. 1 members, the accrued benefit determined as of June 30, 2013. If the balance in the Defined Contribution Hybrid Contribution Account was \$10,000 or less, it shall be paid as a lump sum instead of as an annuity. For System 2000 participants this service retirement annuity benefit is not available.

(a) Accrued Benefit as of June 30, 2013 for Act No. 447 Members: The accrued benefit as of June 30, 2013 shall be determined based on the average compensation, as defined, for Act No. 447 members, the years of credited service, and the attained age of the member all as of June 30, 2013. For Act 447 Mayors, the highest compensation, as defined, as a Mayor is determined as of June 30, 2013.

If the Act No. 447 member had at least 30 years of credited service as of June 30, 2013, the accrued benefit equals 65% of average compensation if the member was under age 55 as of June 30, 2013, or 75% of average compensation if the member was at least age 55 as of June 30, 2013. For participants selecting the Coordination Plan, the benefit was recalculated at the Social Security Retirement Age (SSRA), as defined, as 1.5% of average compensation up to \$6,600 multiplied by years of credited service, up to 30 years, plus 65% (75% if member was at least age 55 as of June 30, 2013) of average compensation in excess of \$6,600.

If the Act No. 447 member had less than 30 years of credited service as of June 30, 2013 and attains 30 years of credited service by December 31, 2013, the accrued benefit equaled 55% of average compensation if the member was under age 55 as of June 30, 2013 or 60% of average compensation if the member was at least age 55 as of June 30, 2013. For participants selecting the Coordination Plan, the benefit was recalculated at SSRA as 1.5% of average compensation up to \$6,600 multiplied by years of credited service, up to 30 years, plus 55% (60% if member was at least age 55 as of June 30, 2013) of average compensation in excess of \$6,600. Member contributions received from Act No. 447 members eligible for this transitory benefit during the period beginning July 1, 2013 and ending upon the attainment of 30 years of credited service were considered pre- July 1, 2013 contributions; the contributions to the Defined Contribution Hybrid Contribution Account begin after the member attains 30 years of credited service.

FISCAL YEAR ENDED JUNE 30, 2021

#### NOTE 6 RETIREMENT PLAN (CONTINUATION)

If the Act No. 447 member had less than 30 years of credited service as of December 31, 2013, the accrued benefit equaled 1.5% of average compensation multiplied by years of credited service up to 20 years, plus 2% of average compensation multiplied by years of credited service in excess of 20 years. Maximum benefit is 75% of average compensation. Except for Commonwealth Police and Commonwealth Firefighter, the benefit is actuarially reduced for each year payment commences prior to age 58. For participants selecting the Coordination Plan, the basic benefit is recalculated at SSRA as 1% of average compensation up to \$6,600 multiplied by years of credited service up to 20 years, plus 1.5% of average compensation up to \$6,600 multiplied by years of credited service in excess of 20 years, plus 1.5% of average compensation in excess of \$6,600 multiplied by years of credited service up to 20 years, plus 2.0% of average compensation in excess of \$6,600 multiplied by years of credited service in excess of 20 years. Except for Police and Firefighter, the benefit is actuarially reduced for each year payment commences prior to age

For Act 447 Mayors with at least 8 years for credit service as a mayor, the accrued benefit will no be less than 5% of the highest compensation, as defined, as a mayor for each year of credited service as a Mayor up to 10 years, plus 1.5% of highest compensation as Mayor for each year of non-Mayoral credited service in excess of 20 years. Non-Mayoral credited service includes service earned as Mayor in excess of 10 years. Maximum benefit is 90% of highest compensation as a Mayor.

(b) Accrued Benefit as of June 30, 2013 for Act No. 1 Members: The accrued benefit as of June 30, 2013 is determined based on the average compensation for Act No. 1 members, the years of credited service, and the attained age of the member all as of June 30, 2013. For Act No. 1 Mayors, the highest compensation as a Mayor is determined as of June 30, 2013.

If the Act No.1 member is a police officer or firefighter with at least 30 years of credited service as of June 30, 2013, the accrued benefit equals 65% of average compensation if the member was under age 55 as of June 30, 2013, or 75% of average compensation if the member at least 55 as of June 30, 2013.

For all other Act No. 1 members, the accrued benefit equaled 1.5% of average compensation multiplied by years of credited service. The benefit was actuarially reduced for each year payment commences prior to age 65.

For Act No.1 Mayors with a least 8 years of credited service as Mayor, the accrued benefit will no be less than 5% of highest compensation as Mayor for each year the credited service as a Mayor up to 10 years, plus 1.5% of highest compensation as Mayor for each year of non-Mayoral credited service up to 20 years, plus 2% of highest compensation as Mayor for each year non-Mayoral credited of service in excess of 20 years. Non-Mayoral credited service includes service earned as Mayor in excess of 10 years. Maximum benefit is 90% of highest compensation as a Mayor.

#### (ii) Compulsory Retirement

All Act No. 447 and Act No. 1 Public Officer in High Risk Positions most retire upon attainment of age 58 and 30 years of credited service. A two-year extension may be requested by the member from Superintendent of the Puerto Rico Police, the Chief of Firefighter Corps, or supervising authority as applicable.

FISCAL YEAR ENDED JUNE 30, 2021

#### NOTE 6 RETIREMENT PLAN (CONTINUATION)

#### (iii) Special Benefits

#### (a) Minimum Benefits

- i. *Past Ad hoc Increases*: The Legislature, from time to time, increased pensions for certain retirees as described in Act No. 124-1973 and Act No. 23-1983. The benefits were paid 50% by the Commonwealth and 50% by ERS.
- ii. Minimum Benefit for Members Who Retired before July 1, 2013 (Act No. 156-2003, Act No. 35-2007, and Act No. 3-2013): The minimum monthly lifetime income for members who retired or become disabled before July 1, 2013, is \$500 per month effective July 1, 2013 (\$400 per month effective July 1, 2007, and \$300 per month up to June 30, 2007).
- iii. Coordination Plan Minimum Benefit: A minimum monthly benefit was payable upon attainment of SSRA such that the benefit, when added to the Social Security Benefit, was not less than the benefit payable prior to SSRA.
- (b) Cost of Living Adjustments (COLA) to Pension Benefits: The Legislature, from time to time, increased pensions by 3% for retired and disabled members. Beneficiaries were not entitled to COLAs granted after the retiree's death. The first increase was granted by Act No. 10-1992. Subsequent 3% increases have been granted every third year since 1992, with the latest 3% increase established on April 24, 2007, and effective July 1, 2007 (retroactive to January 1, 2007) for retired and disabled members that were receiving a monthly benefit on or before January 1, 2004 (Act No. 35-2007). In addition, effective July 1, 2008, any retired or disabled member that was receiving a monthly annuity on or before January 1, 2004, less than \$1,250 per month received an increase of up to 3% without exceeding the limit of \$1,250 per month (Act No. 35-2007).

#### (c) Special "Bonus" Benefits

- (i) Christmas Bonus (Act No. 144, as Amended by Act No. 3): An annual bonus of \$200 for each retiree, beneficiary, and disabled member paid in December provided the member retired prior to July 1, 2013.
- (ii) Medication Bonus (Act No. 155, as Amended by Act No. 3): An annual bonus of \$100 for each retiree, beneficiary, and disabled member to cover health costs paid in July provided the member retired prior to July 1, 2013. Evidence of coverage is not required. The amount is prorated if there are multiple beneficiaries.

Before July 1, 2017, the Commonwealth made contributions to the ERS for the special benefits granted by special laws. The funding of the special benefits was provided to the ERS through legislative appropriations each January 1 and July 1. Special benefits to eligible Act 447-1951 participants are being paid by each employer as they become due since July 1, 2017.

#### **NOTE 6 RETIREMENT PLAN (CONTINUATION)**

#### Contributions

Contributions by members consists, as a minimum, of an 8.5% of their compensation directly deposited by the Puerto Rico Department of Treasury in the individual member accounts under the

New Defined Contribution Plan created pursuant to Act No. 106-2017. Also, as of that date, System's participants shall make no individual contributions or payments to the accumulated pension benefits payment account or additional contributions to ERS.

Participating employers are responsible for the payment of the PayGo fee to the accumulated pension benefits payment account, which is computed based on the amount of actual benefits paid to retirees, disabled and beneficiaries of each participating employer.

#### (iii) Early Retirement Programs

On July 2, 2010, the Commonwealth enacted Act No. 70 establishing a program that provides benefits for early retirement or economic incentives for voluntary employment termination to eligible employees, as defined. Act No. 70-2010 also established that early retirement benefits will be provided to eligible employees that have completed between 15 and 29 years of creditable services and will consist of monthly benefits ranging from 37.5% to 50% of each employees' monthly salary. Benefits under this program will be paid by the General Fund of the Commonwealth and by the public corporations, covering their respective employees until the plan member reaches the later of age 55 for members under Act No. 447-1951 or age 65 for members under Act No. 1-1990, or the date the plan member would have completed 30 years of service had the member continued employment. In addition, the public corporations will also be required to continue making the required employee and employer contributions to ERS. The General Fund of the Commonwealth will be required to continue making its required employer contributions. ERS will be responsible for benefit payments afterward.

On December 8, 2015, the Commonwealth enacted the Voluntary Early Retirement Law, Act No. 211 of 2015 (Act No. 211-2015), establishing a voluntary program to provide pre-retirement benefits to eligible employees, as defined. Act 106-2017 repealed Act No. 211-2015, while creating an incentives, opportunities, and retraining program for public workers.

Total Pension Liability, Deferred Outflows of Resources and Deferred Inflows of Resources Related to Pension:

As of June 30, 2021, the Corporation reported a liability of \$8,165,769 for its proportionate share of the total pension liability.

Total pension liability beginning of year	\$7,132,516
Less: Contributions	(385,314)
Balance after contributions	6,747,202
Increase or (decrease)	1,418,567
Total pension liability end of year	\$8,165,769

FISCAL YEAR ENDED JUNE 30, 2021

#### **NOTE 6 RETIREMENT PLAN (CONTINUATION)**

As of June 30, 2021, the reported deferred outflows of resources and deferred inflows of resources related to pensions from the following sources:

			D	eferred
	Deferred outflows		inflows of	
Description	0	f resources	resources	
Net differences between projected and actual				
earning on plan investments.	\$	-	\$	-
Differences between actual and expected experience		16,843		183,819
Changes in assumptions		1,025,132		140,170
Change in employer's proportion and differences				
between the employer's contributions and the				
employer's proportionate share of contributions		190,602		-
Pension contributions subsequent to measurement date		370,289		-
Total	\$	1,602,866	\$	323,989

Other amounts reported as deferred outflows of resources and deferred inflows of resources related to pensions will be recognized as adjustment to pension expense as follows:

Year ended June 30,	Amount		
2022	\$	(227,147)	
2023		(227,147)	
2024		(227,147)	
2025		(227,147)	
Thereafter		(694,278)	
Total	\$	(1.602.866)	

#### **Actuarial Assumptions and Methods:**

The actuarial valuation used the following actuarial methods and assumptions applied to all periods in the measurement actuarial cost method: Asset valuation method: Inflation rate: Salary increases: Entry age normal Market value of assets 3% per year. No compensation increase are assumed until July 1, 2021 as a result of Act no. 66 and the current general economy. The mortality tables used in the June 30, 2020 valuation were as follows:

**Pre-Retirement Mortality-** For general employees not covered by Act No. 127, PubG-2010 Employee Mortality Rates for males and females adjusted to reflect Mortality Improvement Scale MP-2020 from 2006 base year and projected forward using MP-2020 on generational basis. For memberscoveredunderActNo.127, RP-2014 Employee Mortality Rates are assumed with blue collar adjustments for males and females adjusted to reflect Mortality Improvement Scale MP-2020 from 2006 base year and projected forward using MP-2020 on generational basis. As generational tables, they reflect mortality improvements both before and after the measurement date.100% of deaths while in active service are assumed to be occupied only for members covered under Act No. 127.

**Post-Retirement Healthy Mortality** - Rates which vary by gender are assumed for healthy retirees and beneficiaries based on a study of aPlan's experience from 2013 to 2018 and updated expectations regarding future mortality improvement. The 2010 base rates are equal to 100% of the rated from the UP-1994 Mortality Table for Males and 110% of the rates from the UP-1994 Mortality Table for Females, both projected from 1994 to 2010 using Scale AA. The base rates are projected using Mortality Improvement Scale MP-2020 on a generational basis. As a generation atable, it reflects mortality improvement both before and after the measurement date.

FISCAL YEAR ENDED JUNE 30, 2021

#### NOTE 6 RETIREMENT PLAN (CONTINUATION)

**Post-Retirement Disabled Mortality-** Rates which vary by gender are assumed for disabled retirees based on a study of the Plan's experience from 2007 to 2012 and updated expectations regarding future mortality improvement. The 2010 base rates are 105% of the rates from the UP-1994 Mortality Table for Females. The base rates are projected using Mortality Improvement ScaleMP-2020 on a generational basis Asa generation at table, it reflects mortality improvements both before and after the measurement date.

**Discount Rate** - The Retirement System's net position was not projected to be available make all projected future benefit payments on current and active and inactive employees. Therefore, the tax-free municipal bond index (Bond Buyer General Obligation 20-Bond Municipal Bond Index) was applied to all periods of projected benefits payments to determine total pension liability. The discount rate was 2.21% at June 30, 2020.

**Sensitivity of the Corporation's proportionate share of total pension liability to change in the discount rate** - The following table presents the Corporation's proportionate share of the total pension liability calculated using the current discount rate of 2.21% as well what the Corporation's proportionate share of the total pension liability would be if it were calculated using a discount rate that is one percentage point lower or one percentage point higher than the current rate:

	At 1% decrease	At current discount rate	At 1% increase
	(1.21%)	(2.21%)	(3.21%)
Total pension liability	\$ 9,367,066	\$ 8,165,769	\$ 7,197,235

**Pension plan fiduciary net position** - Additional information on the Retirement System is provided on its standalone basic financial statements for the year ended June 30, 2021, a copy of which can be obtained from the Employees' Retirement System of the Commonwealth of Puerto Rico.

#### Plan for the Musicians of the Orquesta Sinfónica de Puerto Rico:

**Plan Description -** The Corporación de la Orquesta Sinfónica de Puerto Rico Retirement System (the System) is a single-employer defined benefit pension plan administered by the Retirement Committee. The System provides retirement, disability, and death benefits to plan members and beneficiaries. The general administration of the plan and the responsibility for carrying out its provisions are placed in the Retirement Committee, the members of which are appointed by the Board of Directors of the employer and by the participants on an equal representation basis.

**Funding Policy-** The contribution requirements of plan members and the Symphony Orchestra (the Orchestra) are established and may be amended by the Retirement Committee. Plan members are required to contribute 3.5% of their eligible Plan Compensation. The Orchestrais supposed to contribute at an actuarially determined rate; the current rate is 999.61% of annual covered payroll.

**Contributions**- The plan is funded through member's contributions of 3.50% of eligible plan compensation and employer contributions of approximately 7.50% of payroll, pursuant to the Orchestra's holding entity (Corporación de las Artes Musicales) Board of Directors resolution dated April 20, 1989. These contributions have not been enough to cover the Annual Required Contributions (ARCs under GASS Statements No. 25 and No. 27) and, subsequent to the effective dates of GASB Statements No. 67 and 68, the actuarially determined contributions are computed using the GASB 25/27 Methodology and assumptions. For the period of plan ended August 14, 2021, there were employer contributions of \$247,794 and employee contributions of \$106,857.

FISCAL YEAR ENDED JUNE 30, 2021

#### NOTE 6 RETIREMENT PLAN (CONTINUATION)

Plan Membership - At August 14, 2021, the Retirement Plan Membership consisted of the following:

Description	Count
Retirees and beneficiaries receiving benefits	39
Terminated plan participants entitled to but not yet receiving benefits	19
Active plan participants	73
Total	131

**Rate of Return** - For the year ended August 14, 2021, the annual money-weighted rate of return on pension plan investments, net of pension plan investment expense, was 15.91%. The money-weighted rate of return expresses investment performance, net of investment expense, adjusted for the changing amounts actually invested. Investment Managers can only provide assets information at the end of month. Therefore, even though the actuarial valuation date is August 14<sup>th</sup>, assets employed to develop the rate of return are those at August 31<sup>st</sup>.

**Discount Rate** - The discount rate used to measure the total pension liability was 2.43%. The projection of cash flows used to determine the discount rate assumed that Symphony Orchestra contributions will continue on average at a rate of 7.50% of payroll. Based on those assumptions, it is expected that the Plan's fiduciary will be exhausted by 2025, at which point a municipal bond rate of 2.39% is to be used to discount the benefit payments not covered by the Plan's fiduciary net position. The rate equals the S&P Municipal Bond 20 Year High Grade Rate Index (Yield to Maturity) at August 14, 2021.

**Actuarial Cost Method** - The Aggregate Cost Method is used to determine the normal cost for retirement, termination, and ancillary benefits. Under this cost method, the total of the present value of all future benefits for all participants reduced by the actuarial value of assets is divided by the present value of future compensation to determine the Normal Cost Rate (NCR). The present value of future benefits is determined by discounting, to the valuation date, the total future benefits cash flow from the plan to all of the current participants, using the actuarial assumptions. The actuarial value of assets is adjusted by the funding standard account balance.

The present value of future compensation, on the other hand, is determined by discounting, to the valuation date, all of the compensation anticipated to be paid to the current participants, using the actuarial assumptions. The NCR is then multiplied by the compensation for participants under retirement age to arrive at the Normal Cost payable on the valuation date. The final Normal Cost, after increasing this result for expected administrative expenses, if applicable, may not be less than zero. For this purpose, "retirement age", means the earliest age at which probability of retirement is 100%.

**Sensitivity of the Total Pension Liability to Change in the Discount Rate** - The following table presents the total pension liability, calculated using the current discount rate of 2.43% as well what the Orchestra's total pension liability would be if it were calculated using a discount rate that is one percentage point lower (1.43%) or one percentage point higher (3.43%) than the current rate:

	At 1% decrease	At current discount rate	At 1% increase
	(1.43%)	(2.43%)	(3.43%)
Employer's net pension liability	\$ 32,029,084	\$ 27,104,778	\$ 32,065,730

Actuarial Valuation Report was not available; therefore, the total pension liability (TPL) was estimated based on the ARC rate and amortization period (open-basis) determined in the last valuation available c1s of August 14, 2021. This valuation report considered the implementation of GASB No. 67, "Financial Reporting for Pension Plans, an **amendment** of GASB No. 25", which change the computation and assumptions of TPL.

FISCAL YEAR ENDED JUNE 30, 2021

#### NOTE 6 RETIREMENT PLAN (CONTINUATION)

**Annual Pension Cost and Total Pension Liability** – For the fiscal year ended June 30, 2021, the Actuarial Valuation Report was not available; therefore the total pension liability was estimated based on the ARC rate and amortization period (open-basis) determined in the last valuation available c1s of August 14, 2021. This valuation report considered the implementation of GASB No. 67, "Financial Reporting for Pension Plan, an **amendment** of GASB No. 25", which change the computation and assumptions of TPL.

For purpose of the basic financial statements, the Corporation's estimated annual pension cost (APC), measured on the accrual basis of accounting, for the year ended June 30, 2021, amounted to approximately \$875,513. The difference of the statutorily required contributions and the ARC Increased the TPL at June 30, 2021 to \$27,104,778. This amount is presented in the statement of net position (deficit) as of June 30, 2021.

The Orchestra's APC and TPL to the System as of August 14, 2021, was as follows:

Description	 Amount
ARC	\$ 1,182,435
Interest on TPL	582,873
Changes of assumption	(2,793,123)
Adjustment to ARC (1)	 (1,315,538)
APC	(2,343,353)
Contributions made	 247,794
Increase in TPL	(2,095,559)
TPL at beginning of year (2)	 29,200,337
TPL at end of year	\$ 27,104,778

- (1) Amortization over expected working lifetime of active group. Obtained by dividing Present Value of Future Participating Payroll by Valuation Payroll for Participants under the Assumed Retirement Aged.
- (2) The total pension liability at beginning of the year was estimated based on the annual required contribution rate and amortization period (open-basis) determined in the last valuation available as of August 14, 2020.

The employer contribution rate established by the American Federation of Musicians of the United States of America and Canada differs significantly from the actuarially determined annual contribution.

For the year ended June 30, 2021, the annual required contribution was determined by the Actuarial Valuation Report as of August 14, 2021, using the aggregate actuarial cost method and the level percentage of payroll as amortization method. The actuarial assumptions included(a) 7.5% investment rate of return, (b) projected salary increases of 3% per year, (c) RP-2020 Combined Healthy Mortality Tables for males and females, and (d) 2% of the inflation already included in the investment return and in projected salary increase. The actuarial value of assets is equal to the market value of assets.

The adjustment to the ARC is determined by amortizing the TPL at the beginning of the period as a level percentage to pay over the expected working lifetime of the current active group. The three-year pension cost trend information was as follows:

FISCAL YEAR ENDED JUNE 30, 2021

#### **NOTE 6 RETIREMENT PLAN (CONTINUATION)**

#### Five years trend information

	An	nual pension	Е	mployer	Percentage of	١	let Pension
Fiscal year ending June 30,		Cost (APC)	Co	ontribution	APC Contributed		Obligation
2021	\$	(1,717,545)	\$	247,794	7.19%	\$	27,104,778
2020	\$	8,248,471	\$	196,647	5.65%	\$	29,200,337
2019	\$	(3,743,618)	\$	244,490	3.73%	\$	20,755,219
2018	\$	(3,979,805)	\$	219,745	5.52%	\$	20,415,467
2017	\$	(1,326,373)	\$	263,624	-19.10%	\$	21,546,854

The Schedule of Funding Progress and Schedule of Employer Contributions are presented in the accompanying required supplementary information.

#### NOTE 7 OTHER POSTEMPLOYMENT BENEFITS PLAN

#### a). Actuarial assumptions Discount rate

The discount rate for June 30, 2020 and 2019 was 2.21% and 3.50%, respectively. This represents the municipal bond return rate as chosen by the Commonwealth. The source is the Bond Buyer GO 20-Bond Municipal Bond Index, which includes tax-exempt general obligation municipal bonds with an average rating of AA/Aa or higher.

#### Mortality

#### **Pre-retirement Mortality**

For general employees not covered under Act No. 127, PubG-2010 Employee Mortality Rates, adjusted by 100% males and 110% females projected to reflect Mortality Improvement Scale MP-2020 on a generational basis. For members covered under Act No. 127, the PubG-2010 Employee Mortality Rates are assumed for males and females projected to reflect Mortality Improvement Scale MP-2020 on a generational basis. As generational tables, they reflect mortality improvements both before and after the measurement date.

100% of deaths while in active service are assumed to be occupational for members covered under Act No. 127.

#### **Post-retirement Healthy Mortality**

Rates which vary by gender are assumed for healthy retirees and beneficiaries based on a study of the Plan's experience from 2013 to 2018 and updated expectations regarding future mortality improvement. The PubG-2010 healthy retiree rates adjusted by 100% for males and 110% for females, project using MP-2020 on a generational basis. Prior to retiree's death, beneficiary mortally assumed to be the same as the post-retirement healthy retiree mortality. For periods after the retiree's death, the PubG-2010(B) contingent survivor rates, adjusted by 110% for males and 120% for females, projected using MP-2020 on a generational basis. As generational tables, it reflects mortality improvements both before and after the measurement date.

#### **Post-retirement Disabled Mortality**

Rates which vary by gender are assumed for disabled retirees based on a study of the Plan's experience from 2013 to 2018 and updated expectations regarding future mortality improvement. The PubG-2010 disabled retired rates, adjusted by 80% for males and 100% for females. The base rates are projected using Mortality Improvement Scale MP-2020 on a generational basis. As a generational table, it reflects mortality improvements both before and after the measurement date.

FISCAL YEAR ENDED JUNE 30, 2021

#### NOTE 7 OTHER POSTEMPLOYMENT BENEFITS PLAN (CONTINUATION)

#### b) Sensitivity of Total OPEB Liability to Changes in the Discount Rate

The following presents the collective total OPEB liability of the Plan at June 30, 2020 calculated using the discount rate of 2.21%, as well as the Plan's total OPEB liability if it were calculated using the discount rate of 1-percentage point lower (1.21%) or 1-percentage point higher (3.21%) than the current rate:

	At 19	% decrease (1.21%)	At current discount rate (2.21%)		_	% increase (3.21%)
Total OPEB liability	\$	259,900	\$	235,739	\$	215,324

#### OPEB Expense

The components of OPEB expense for the years ending June 30, 2021 is as follows:

Interest on total OPEB liability	\$ 7,046
Effect of economic /demographic gains or loss	(1,472)
Effect of assumptions changes or input	22,304
Total OPEB expense	\$ 27,878

#### **OPEB Liability**

As of June 30, 2021 the Corporation reported a liability of \$235,739 for its proportionate share of OPEB liability:

OPEB liability beginning balance OPEB benefits paid	\$ 226,237 (18,376)
Increase	27,878
OPEB liability as of 6/30/2020	\$ 235,739

#### **NOTE 8 GOING CONCERN**

The discussion in the following paragraphs regarding the Corporation financial and liquidity risks provides the necessary background and support for management's evaluation as to whether there is substantial doubt about the Corporation ability to continue as a going concern for 12 months beyond the date of the basic financial statements or for an extended period if there is currently known information that may raise substantial doubt shortly thereafter. GASS Statement No. 56, Codification of Accounting and Financial Reporting Guidance Contained in the AICPA Statement on Auditing Standards, establishes that the continuation of a legally separate governmental entity as a going concern is assumed in financial reporting in the absence of significant information to the contrary. Information that may significantly contradict the going concern assumption would relate to agovernmental entity's inability to continue to meet its obligations as they become due without substantial disposition of assets outside the ordinary course of governmental operations, restructuring of debt, submission to the oversight of a separate fiscal assistance authority or financial review board, or similar actions. Indicators such as negative trends in operating losses and negative cash flows, possible financial difficulties such as nonpayment or default or debt and/or restructurings or noncompliance with capital or reserve requirement, and internal or external matters impacting the governmental entity's ability to meet its obligations as they become due, are factors that area considered in this evaluation.

The Corporation faces significant risks and uncertainties, including liquidity risk, which is the risk of not having sufficient liquid financial resources to meet obligations when they come due. The risks and uncertainties facing the Corporation together with other factors further

FISCAL YEAR ENDED JUNE 30, 2021

#### **NOTE 8 GOING CONCERN (CONTINUATION)**

described below, have led management to conclude that there is substantial doubt as to the ability of the Corporation to continue as a going concern in accordance with GASB Statement No. 56.

The Corporation had a total net deficit position of approximately \$29 million as of June 30, 2021. The Corporation has had significant recurring operating losses and it is highly dependent on the Commonwealth to finance its operations and has historically relied on GOB for liquidity and financial management support. Approximately 90% of the Corporation's total revenues are derived from the Commonwealth's which amounted to approximately \$5.7 million for the year ended June 30, 2021. Moreover, the Corporation has limited ability to raise operating revenues due to the economic and political challenges of Puerto Rico. The Corporation ability to continue receiving similar operational support and financing from the Commonwealth is uncertain.

The Commonwealth's recurring deficits, negative financial position further deterioration of its economic condition, and inability to access the credit markets raise substantial doubt about the Commonwealth's ability to continue as a going concern. The significant financial difficulties being experienced by the Commonwealth is likely to have a significant adverse impact on the Corporation, given its reliance on Commonwealth appropriations.

The Commonwealth and several of its component units face significant risks and uncertainties, including liquidity risk. The risks and uncertainties facing the Commonwealth, together with other factors, have led the Commonwealth's management to conclude that there is substantial doubt as to the ability of the primary government and of various discretely presented component units, to continue as a going concern.

The Commonwealth currently faces a severe fiscal, economic and liquidity crisis, the culmination of many years of significant governmental deficits, a prolonged economic recession (which commenced in 2006), population decline, and high levels of debt and pension liability. Further stressing the Commonwealth's liquidity are the vulnerability of revenue streams during times of major economic downturns and large health care, education, pension and debt service costs.

As the Commonwealth's tax base has shrunk and its revenues affected by prevailing economic conditions, health care, pension and debt service costs have become an increasing portion of the General Fund budget, which has resulted in reduced funding available for other essential services. The Commonwealth's very high level of debt and unfunded pension liabilities and the resulting required allocation of revenues to service debt and pension liability have contributed to significant budget deficits during the past several years, which deficits the Commonwealth has financed, further increasing the amount of its debt. More recently, these matters and the Commonwealth's liquidity constraints among other factors, have adversely affected its credit ratings and its ability to obtain financing at reasonable interest rates, if at all.

The Commonwealth expects that its ability to finance future budget deficits will be severely limited even if it achieves a comprehensive debt restructuring, and, therefore, that it will be required to, among other measures, reduce the amount of resources that fund important governmental programs and services in order to balance its budget. Moreover, the measures to achieve budgetary balance through austerity may adversely affect the performance of the Commonwealth's economy which, in turn, may adversely affect governmental revenues. The current level of resources provided to the Corporation could be adversely affected in the future as result of the severe financial condition of the Commonwealth.

There is thus no assurance that the federally appointed Oversight Board of PROMESA will be successful in achieving budgetary and fiscal balance through a debt restructuring or otherwise.

In response to any potential delays of appropriations payments by the Commonwealth and the lack of available financing, the Corporation willdevelop various cash flow scenarios in an attempt to meet payment of key disbursements and will establish additional controls over cash management and budget monitoring.

FISCAL YEAR ENDED JUNE 30, 2021

# **NOTE 9 SUBSEQUENT EVENTS**

The Corporación de las Artes Musicales de Puerto Rico evaluated subsequent events through August 6, 2022, the date on which the financial statement are available to be issued. There are no material subsequent events that would require adjustments in the accompanying financial statement for the fiscal year ended June 30, 2021.

FISCAL YEAR ENDED JUNE 30, 2021

# Other Supplementary Information

# Combined Schedule of Net Position (Deficit) As of June 30, 2021

хх	Corporación de las Artes Musicales de Puerto Rico	Corporación de la Orquesta Sinfónica de Puerto Rico	Corporación de las Artes Escenico- Musicales de Puerto Rico	Elimination/ Reclassification Entries	<u>Total</u>	
ASSETS						
CURRENT ASSETS: Cash and cash equivalents	\$ 3,893,058	\$ 590,979	\$ 1,299,390	\$ -	\$ 5,783,427	
Accounts receivable: Individuals and private entities	250	18,152			18,402	
Government entities	200,000	70,002	19,917	-	289,919	
Related companies	100,703	205,348	250	(306,301)		
Other assets Prepaid expenses	-	12,098	- -	- -	12,098	
1,000	4,194,011	896,579	1,319,557	(306,301)	6,103,846	
NON- CURRENT ASSETS:	4,104,011	000,070	1,010,001	(000,001)	0,100,040	
Capital assets, net of accumulated depreciation	621,582	315,841	315,841 8,162		945,585	
·	021,302	313,041	0,102			
DEFERRED OUTFLOWS OF RESOURCES - OPED related	14.942	1 500	1 440		17.040	
Pension related	14,843 1,334,950	1,588 141,814	1,412 126,102	-	17,843 1,602,866	
Tabel deferred sufficient of accounts	4 240 702	442.400	407.544		4 600 700	
Total deferred outflows of resources	1,349,793	143,402	127,514		1,620,709	
Total assets and deferred outflows of resources	6,165,386	1,355,822	1,455,233	(306,301)	8,670,140	
LIABILITIES, DEFERRED INFLOWS OF RESOURCES AND NET POSITION (DEFICIT)  CURRENT LIABILITIES:  Accounts payable:						
Individuals and private entities	27,164	54,676	-	-	81,840	
Government entitiess	768,069	34,874	5,829	(000 004)	808,772	
Related companies OPEB liability Total pension obligation	233,278	31,523	41,500	(306,301)	-	
Accrued expenses and withholding payable	5,791	29,007	3,182	-	37,980	
Compensated absences, current portion	104,584	357,570	67,016	-	529,170	
Termination benefits payable Unearned revenue	35,031	13,154 50,000	150,000	-	48,185 200,000	
Choumed revenue				(200, 204)		
	1,173,917	570,804	267,527	(306,301)	1,705,947	
NON-CURRENT LIABILITIES:						
Termination Benefits Payable	261,014 194,106	5,514 22,896	- 18,737	-	266,528 235,739	
OPEB liability Total pension obligation	6,779,030	27,838,117	653,400	<u>-</u>	35,270,547	
	7,234,150	27,866,527	672,137		35,772,814	
Total liabilities	8,408,067	28,437,331	939,664	(306,301)	37,478,761	
DEFERRED INFLOWS OF RESOURCES:						
Pension related	268,908	29,162	25,919	<del>-</del>	323,989	
	268,908	29,162	25,919	<del>-</del>	323,989	
Total liabilities and deferred inflows of resources	8,676,975	28,466,493	965,583	(306,301)	37,802,750	
NET POSITION (DEFICIT):	201 =25		2.125		a.= =a=	
Net investment in capital Restricted	621,582 -	315,841 50,000	8,162 150,000	-	945,585 200,000	
Unrestricted	(3,133,171)	(27,476,512)	331,488		(30,278,195)	
Total net position (deficit)	\$ (2,511,589)	\$ (27,110,671)	\$ 489,650	\$	\$ (29,132,610)	

See accompanying notes to the combined financial statements.

Combined Schedule of Revenues, Expenses and Changes in Net Position (Deficit)
For the Year Ended June 30, 2021

		Corporación de las Artes Musicales de Puerto Rico		Corporación de la Orquesta Sinfónica de Puerto Rico		Corporación de las Artes Escenico- Musicales de Puerto Rico		Elimination/ Reclassification Entries		Total	
OPERATING REVENUES:											
Charges to related companies	\$	245,000	\$	-	\$	-	\$	(245,000)	\$	-	
Sale of tickets		-		17,128		9,411		-		26,539	
Enrollment fees		-		-		-		-		-	
Orchestra fees	-	-		487,978		-		(36,578)		451,400	
Total operating revenues		245,000		505,106		9,411		(281,578)		477,939	
OPERATING EXPENSES:											
Salaries, payroll and fringe benefits		930,982		3,353,179		192,013		-		4,476,174	
Pension cost		58,893		(1,877,435)		8,264		-		(1,810,278)	
Termination benefits recovery		36,922		-		-		-		36,922	
Rent		5,362		103,808		8,291		-		117,461	
Scholarships and financial aid		39,000		-		-		-		39,000	
Travel and meals		-		1,109		795		-		1,904	
Publicity and advertisement		3,900		30,220		22,145		-		56,265	
Professional, artistic and cosulting services		171,746		465,692		130,685		-		768,123	
General and administrative		75,000		85,000		85,000		(245,000)		-	
Utilities		9,269		-		-		-		9,269	
Depreciation		48,748		31,050		779		-		80,577	
Repairs and maintenance		20,162		3,960		-		-		24,122	
Insurance		70,015		-		-		-		70,015	
Other expenses	-	30,831		23,304		37,904		(36,578)		55,461	
Total operating expenses		1,500,830		2,219,887		485,876		(281,578)		3,925,015	
Operating loss		(1,255,830)		(1,714,781)		(476,465)		-		(3,447,076)	
NON-OPERATING REVENUES:								-			
Legislative appropriations		1,403,100		3,481,600		299,300		-		5,184,000	
Special appropriations		15,000		457,870		57,000		-		529,870	
Donations		35,000		116,777		-		-		151,777	
Interest and other income		8,197		12,772		8,606		-		29,575	
		1,461,297		4,069,019		364,906				5,895,222	
Net income (loss) after non-operating revenues		205,467		2,354,238		(111,559)		-		2,448,146	
Change in net position (deficit)		205,467		2,354,238		(111,559)		-		2,448,146	
Net position ( deficit) at beginning of year		(2,717,056)		(29,464,909)		601,209				(31,580,756)	
Net position (deficit) at end of year	\$	(2,511,589)	\$	(27,110,671)	\$	489,650	\$		\$	(29,132,610)	

See accompanying notes to the combined financial statements

Combined Schedule of Cash Flows For the Year Ended June 30, 2021

	Corporación de las Artes Musicales de Puerto Rico		la Orquesta		Corporación de las Artes Escénico - Musicales de Puerto Rico		Elimination/ Reclassification Entries			Total
CASH FLOWS FROM OPERATING ACTIVITIES: Receipts from interfund services provided Receipts from tickets sales and orchestra fees Receipts from enrollment fees	\$	245,000	\$	- 487,978 17,128	\$	- 9,411	\$	(245,000) (36,578)	\$	- 451,400 26,539
Payments to suppliers Payments to employees and related fringe benefits Termination benefits payments		(541,920) (957,314) (71,953)		(569,201) (3,638,292) (13,154)		(180,143) (203,064)		36,578 -		(1,254,686) (4,798,670) (85,107)
Payments for management services used Other		(75,000) (30,706)		(85,000) (23,439)		(85,000) (38,029)		245,000	-	(92,174)
Net cash provided by (used in) operating activities	\$	(1,431,893)	\$	(3,823,980)	\$	(496,825)	\$	-	\$	(5,752,698)
CASH FLOWS FROM NON-CAPITAL FINANCING ACTIVITIES:										
Legislative appropriations		1,403,100		3,481,600		299,300		-		5,184,000
Special appropriations		15,000		457,870		57,000		-		529,870
Donations		35,000		116,777				-		151,777
Other income		8,197		12,772		1,901		-		22,870
Transfers in		-		-		-		-		-
Transfers out		<del></del>		<del>-</del>		<del>-</del>	_			<u> </u>
Net cash provided by non-capital financing activies		1,461,297		4,069,019		358,201		-		5,888,517
CASH FLOWS FROM CAPITAL AND RELATED										
FINANCING ACTIVITIES				(4.700)						(4.700)
Purchase of property and equipment Net advances from related companies		177,934		(4,760) (194,403)		16,469		<u> </u>	_	(4,760)
Net cash provided by capital and related financing activities		177,934		(199,163)		16,469		-		(4,760)
Cash Flows from investing activities Interest from bank accounts						6,705				6,705
Net cash provided by investing activities						6,705	_			6,705
Net change in cash and cash equivalents		207,338		45,876		(115,450)		-		137,764
Cash and cash equivalents at beginning of year		3,685,720		545,103.00		1,414,840.00		<u> </u>	_	5,645,663
Cash and cash equivalents at end of year	\$	3,893,058	\$	590,979	\$	1,299,390	\$	-	\$	5,783,427
RECONCILIATION OF OPERATING LOSS TO NET CASH USED IN OPERATING ACTIVITIES										
Operating loss	\$	(1,255,830)	\$	(1,714,781)	\$	(476,465)	\$	-	\$	(3,447,076)
Adjustment to reconcile operating loss to net cash provided by (used in) operating activities:										
Depreciation (Increase) decrease in assets:		48,748		31,050.00		779		-		80,577
Accounts receivable (Increase) decrease in deferred outflows of resources		(199,055)		(7,551.00)		-		-		(206,606)
OPEB related		185		183.00		33		-		401
Pension related		(722,005)		(75,400.00)		(67,022)		-		(864,427)
Increase (decrease) in liabilities:										-
Accounts payable		(23,410)		42,030.00		(19,157)		-		(537)
Accrued expenses and withholding payable		(26,080)		(75,445.00)		(10,234)		-		(111,759)
Termination benefits payable		(35,031.00)		(13,154.00)		-				(48,185)
OPEB liability		7,827		855.00		760		-		9,442
Total pension Obligation		857,600		(2,002,567.00)		82,659		-		(1,062,308)
Increase (decrease) in deferred inflows of resources		(84,842)		(9,200.00)		(8,178)		-		(102,220)
		(176,063)	_	(2,109,199)		(20,360)	_		_	(2,305,622)
Net cash used in operating activities	\$	(1,431,893)	\$	(3,823,980)	\$	(496,825)	\$	-	\$	(5,752,698)

The accompanying notes are an integral part of these statements.