

GOVERNMENT OF PUERTO RICO

Department of the Treasury

Treasury Single Account ("TSA") FY 2024 Cash Flow As of December 22, 2023

Disclaimer

- The Department of the Treasury of Puerto Rico ("Hacienda"), the Government of Puerto Rico (the "Government"), and each of their respective officers, directors, employees, agents, attorneys, advisors, members, partners or affiliates (collectively, with Hacienda and the Government the "Parties") make no representation or warranty, express or implied, to any third party with respect to the information contained herein and all Parties expressly disclaim any such representations or warranties.
- The Parties do not owe or accept any duty or responsibility to any reader or recipient of this presentation, whether in contract or tort, and shall not be liable for or in respect of any loss, damage (including without limitation consequential damages or lost profits) or expense of whatsoever nature of such third party that may be caused by, or alleged to be caused by, the use of this presentation or that is otherwise consequent upon the gaining of access to this document by such third party.
- This document does not constitute an audit conducted in accordance with generally accepted auditing standards, an examination of internal controls or other attestation or review services in accordance with standards established by the American Institute of Certified Public Accountants or any other organization. Nor does this document constitute an audit of compliance with any other federal law, rule, or regulation. Accordingly, the Parties do not express an opinion or any other form of assurance on the financial statements or any financial or other information or the internal controls of the Government and the information contained herein.
- Any statements and assumptions contained in this document, whether forward-looking or historical, are not guarantees of future performance and involve certain risks, uncertainties, estimates and other assumptions made in this document. The economic and financial condition of the Government and its instrumentalities is affected by various financial, social, economic, environmental and political factors. These factors can be very complex, may vary from one fiscal year to the next and are frequently the result of actions taken or not taken, not only by the Government and its agencies and instrumentalities, but also by entities such as the government of the United States. Because of the uncertainty and unpredictability of these factors, their impact cannot be included in the assumptions contained in this document. Future events and actual results may differ materially from any estimates, projections, or statements contained herein. Nothing in this document should be considered as an express or implied commitment to do or take, or to refrain from taking, any action by Hacienda, the Government, or any government instrumentality in the Government or an admission of any fact or future event. Nothing in this document shall be considered a solicitation, recommendation or advice to any person to participate, pursue or support a particular course of action or transaction, to purchase or sell any security, or to make any investment decision.
- By receiving this document, the recipient shall be deemed to have acknowledged and agreed to the terms of these limitations.
- This document may contain capitalized terms that are not defined herein, or may contain terms that are discussed in other documents or that are commonly understood. You should make no assumptions about the meaning of capitalized terms that are not defined, and you should consult with advisors of Hacienda should clarification be required.

Glossary

| Term | Definition |
|-------------------------------------|--|
| ACAA | - Automobile Accident Compensation Administration, or Administración de Compensaciones por Accidentes de Automoviles, is a component unit of the Commonwealth of Puerto Rico. |
| Act 154 | - Act 154 means Act No. 154-2010, which, inter alia, imposes a temporary excise tax on the acquisition by multinationals of certain property manufactured or produced in whole or in part in Puerto Rico and on |
| | the acquisition of certain manufacturing services carried out in Puerto Rico. The Act 154 temporary excise tax expires on December 31, 2027. |
| AFI / PRIFA | - Infrastructure Financing Authority. |
| ASC | - Compulsory Liability Insurance, private insurance company. |
| ASES | Puerto Rico Health Insurance Administration, a public corporation and component unit of the Commonwealth of Puerto Rico. |
| CINE | - Puerto Rico Cinema Fund, a recipient of certain assigned sales and use tax revenues. |
| COFINA | - Puerto Rico Sales Tax Financing Corporation. |
| DTPR | - Department of the Treasury of Puerto Rico also referred to as "Hacienda". |
| DTPR Collection System | - This is the software system that DTPR uses for collections. |
| FAM | - Municipal Fund Administration, a recipient of certain assigned sales and use tax revenues. |
| General Fund Collections | - All gross tax collections received and deposited into the TSA from all Hacienda Collection Posts, through the Hacienda Colecturia Virtual (online), and/or SURI, as well as certain pass-through collections and others. |
| General Fund | - General Fund (Operating Fund) means the Commonwealth principal operating fund; disbursements from such fund are generally approved through the Commonwealth's annual budgeting process. |
| Gross Payroll | - Gross Payroll is equal to the sum of: (i) Net Payroll from the DTPR RHUM system; (ii) Other Payroll and (iii) Cash outlays for wage garnishments by Agency. |
| HTA | - Puerto Rico Highways and Transportation Authority, a public corporation and a component unit of the Commonwealth of Puerto Rico. |
| Liquidity Plan (LP) | - The Liquidity Plan is the translation of the Certified Fiscal Plan ("CFP") and Certified Budget ("Budget") into a cash flow projection. The TSA Liquidity Plan encompasses all cash flow activity within the TSA. |
| | Certain cash flow activity is contemplated in the CFP and Budget, but occurs outside the TSA. Cash flow bridges from the TSA to the CFP and Budget have been included to facilitate comparison. |
| NAP | - NAP, or the Nutrition Assistance Program, also known as PAN, or Programa de Asistencia Nutricional is a federal assistance nutritional program provided by the United States Department of Agriculture (USDA) |
| ОМВ | solely to Puerto Rico The Office of Management and Budget of Puerto Rico. |
| Other Payroll | - Other Payroll expenses relate to employee withholdings, social security, insurance, and other deductions. |
| Other State Collections | - Inflows related to various Health Department programs, the State Insurance Fund, the Commissioner of Financial Institutions, interest earned on TSA bank accounts and others. |
| PayGo | - PayGo - Puerto Rico pension system that is funded through a pay-as-you-go system. Retirement benefits expenses of government employers are paid by the central government and reimbursed by the |
| · | employers, with such funds received by the TSA. |
| Plan of Adjustment ("Plan") | - Plan to adjust the liabilities for the Commonwealth of Puerto Rico, the Puerto Rico Public Building Authority, and Employee Retirement System of the Government of Puerto Rico confirmed on 1/18/22 by the US District Court for the District of Puerto Rico under PROMESA. |
| PREPA | - Puerto Rico Electric Power Authority, a public corporation and a component unit of the Commonwealth of Puerto Rico. |
| PRITA | - Puerto Rico Integrated Transport Authority, a public corporation and component unit of the Commonwealth of Puerto Rico. |
| PSTBA | - The PSTBA is an amount established under Act 91-2006, as amended, and the Sales Tax Revenue Bond Resolution, as amended and restated on June 10, 2009 (the "Bond Resolution"), that currently must be received by COFINA from 5.5% of the SUT before the Commonwealth can receive any of the other 5.5% SUT. |
| Public Corporation | - Public corporations are governmental authorities with autonomous structure separate from the central government administration and with independent treasury functions. |
| RHUM System | - This is the software system that DTPR uses for payroll. |
| SIFC | State Insurance Fund Corporation, a public corporation and a component unit of the Commonwealth of Puerto Rico. |
| Special Revenue Receipts | - Collections made by central government agencies at collection posts for services rendered by the agencies as well as fees, licenses, permits, fines and others. |
| SURI | - Sistema Unificado de Rentas Internas is the new digital tool of the Department of the Treasury that will allow integration and streamlining of the administration of taxes and revenues and eliminate the |
| | complexity of the current systems for the benefit of the Treasury and the taxpayers. |
| SURI Sweep Account Transfers | - The SURI Sweep Account balance transfers is included as part of the General Fund Collections. |
| TSA | - Treasury Single Account, the Commonwealth's main operational bank account (concentration account) in which a majority of receipts from Governmental funds are deposited and from which most expenses are |
| | disbursed. TSA receipts include tax collections, charges for services, intergovernmental collections, the proceeds of short and long-term debt issuances and amounts held in custody by the Secretary of the |
| | Treasury for the benefit of the Commonwealth's fiduciary funds. Only a portion of the revenues received by the TSA is included in the annual General Fund budget presented to the Puerto Rico Legislative |
| | Assembly for approval. Other revenues are separately assigned by law to certain agencies or public corporations but still flow through the TSA. |
| | , , , , , , , , , , , , , , , , , , , |

Introduction

- Enclosed is the weekly Treasury Single Account ("TSA") cash flow report and supporting schedules with weekly YTD FY2024 actual results compared to the FY2024 Liquidity Plan.
- TSA is the Commonwealth's main operational bank account (concentration account) in which a majority of receipts from Governmental funds are deposited and from which most expenses are disbursed.
- Receipts in the TSA include tax collections (including revenues assigned to certain public corporations and pledged for the payment of their debt service), charges for services, intergovernmental collections (such as reimbursements from Federal assistance grants), the proceeds of short and long-term debt issuances held in custody by the Secretary of Treasury for the benefit of the Government fiduciary funds, and other receipts. Only a portion of the revenues received by the TSA is included in the annual General Fund budget presented to the Puerto Rico Legislative Assembly for approval. Other revenues are separately assigned by law to certain agencies or public corporations but still flow through the TSA.
- Disbursements from the TSA include payroll and related costs, vendor and operational disbursements (including those reimbursed by Federal assistance grants and funded from Special Revenue Funds), welfare expenditures, capital outlays, debt service payments, required budgetary formulas and appropriation payments, pass-through payments of pledged revenues to certain public corporations, tax refunds, payments of current pension benefits and other disbursements.
- Federal funds related to disaster relief for hurricanes Irma and Maria are deposited in a separate bank account overseen by the Government Authorized Representative ("GAR"). Funds may be transferred to the TSA either: (i) after admissible disbursements (per approved Project Worksheets) have been made or (ii) once supporting documentation for an accrual or related expense are provided to and approved by FEMA. Therefore, FEMA funding may also be received in advance of actual cash disbursement, as payments to vendors may occur subsequent to when the corresponding services are rendered / expenses are recorded.
- Data limitations and commentary:

The government has focused on cash transaction information for which access to reliable, timely, and detailed data is readily available. The government continues to work with DTPR and other parties to access additional reliable data that would help to provide additional detail in the future.

Executive Summary - TSA Cash Flow Actual Results (figures in Millions)

Bank Cash Position \$8,942 Weekly Cash Flow \$360 YTD Net Cash Flow \$668 YTD Actual vs LP Variance \$1,694

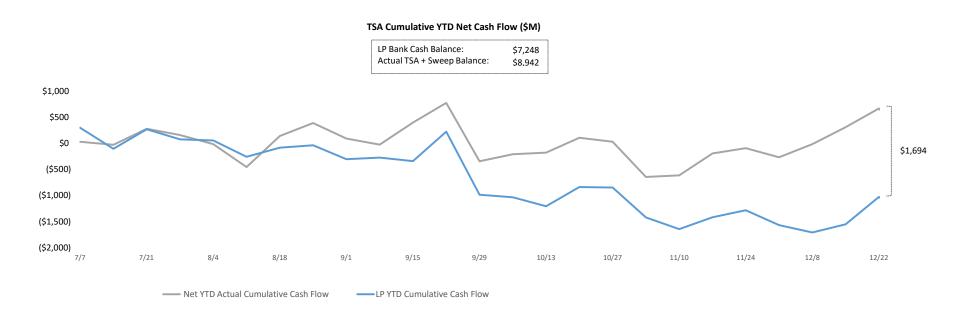
Bridge from FY24 Liquidity Plan projected TSA Cash Balance to actual FY24 TSA Cash Balance as of December 22, 2023

| Cash Flow line item | Variand | e Bridge (\$M) | Comments |
|---|-------------|----------------|--|
| Liquidity Plan Projected Cash Balance 12/22/23: | \$ | 7,248 | 1. State collections are currently higher than projected. The variance is mainly driven by General Fund Collections of \$386M and Special Revenue Funds of \$373M. |
| 1 State Collections | | 759 | The Federal Funds reimbursements are often received with a timing difference in |
| 2 Federal Fund Net Cash Flow | | (126) | comparison with the disbursements, causing weekly variances. The Federal Funds are currently lower than projected. The negative YTD variance is mainly driven by higher than |
| 3 Tax Credits & Refunds | | 400 | projected Medicaid outflows of (\$261M) and Operating Disbursements of (\$115M); partially offset by higher than projected receipts from All Other Federal Programs of |
| 4 Loans and Notes Transactions | | 254 | \$118M & All Other Federal Fund Transfers related to CRF and CSLFRF of \$70M, and lower than projected payroll expenses of \$62M. |
| All Other | | 406 | 3. Tax Refunds and other tax credits are temporarily under projected cash flow due to timing differences. |
| Actual TSA Cash Account Balance | \$ | 8,942 | 4. On December 14, the Commonwealth received a loan repayment from HTA for \$353M. On December 19, DTPR disbursed \$115M to PREPA as part of a \$300M loan originated by DTPR on December 2023. These loan-related items were not projected and were not included in the Liquidity Plan. |
| Memo: Summary of Cash Balances | | | |
| TSA Operational Cash | \$ | 6,981 | |
| TSA Reserves | | 1,960 | |
| Actual TSA Cash Account Balance | \$ | 8,942 | |

6

Puerto Rico Department of Treasury | Hacienda

YTD TSA Cash Flow Summary - Actual vs LP



YTD Actuals vs. Liquidity Plan

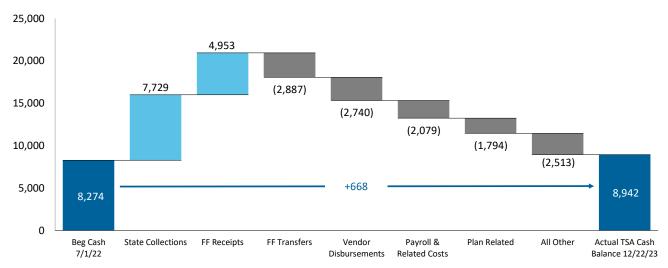
YTD net cash flow is \$668M and cash flow variance to the Liquidity Plan is \$1,694M, with various offsetting variances within.

YTD Cash Flow Summary - TSA Cash Flow Actual Results

Net Cash Flow - YTD Actuals

 The primary cash driver of FY24 are State Collections. Federal Fund inflows of \$4,953M represent 38% of YTD inflows, but are largely offset by Federal Fund transfers, with YTD net deficit of \$98M (Refer to page 13 for additional detail).

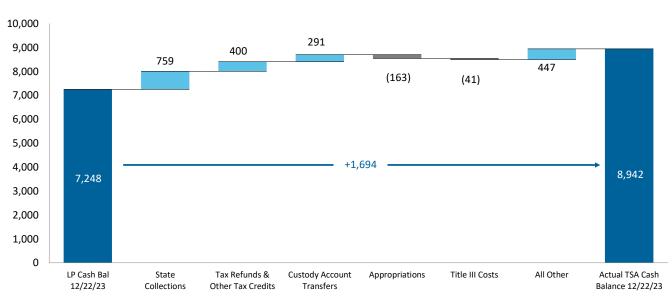
TSA YTD Cash Flow Actuals: Key Cash Flow Concepts (\$M)



Net Cash Flow YTD Variance - LP vs. Actual

 State Collections, Tax Refunds & Other Tax Credits, and Custody Account Transfers drive the YTD cash flow variance. This is partially offset by higher than projected Appropriations and Title III Costs.

TSA YTD Top Cash Flow Variances (\$M)



Puerto Rico Department of Treasury | Hacienda TSA Cash Flow Actual Results for the Week Ended December 22, 2023

| (figures in Millions) | FY24 Actual 12/22 | FY24 LP 12/22 | Variance 12/22 | FY24 Actual YTD | FY24 LP YTD | Variance YTD |
|--|----------------------|-------------------|-------------------|--------------------|---------------------|------------------|
| State Collections | | | | | | |
| General fund collections (a) | \$501 | \$689 | (\$188) | \$6,567 | \$6,180 | \$386 |
| Other fund revenues & Pass-throughs (b) | 3 | 4 | (1) | 153 | 172 | (19) |
| Special Revenue receipts | 6 | 27 | (21) | 215 | 220 | (5) |
| All Other state collections (c) | 19 | 16 | 3 | 793 | 398 | 396 |
| Sweep Account Transfers (a) Subtotal - State collections | \$528 | <u>+</u> \$736 | (\$208) | \$7,729 | \$6,970 | \$759 |
| Federal Fund Receipts | 4320 | 7730 | (7200) | <i>Ţ</i> ,,,23 | 70,570 | 7733 |
| Medicaid | 3 | _ | 3 | 869 | 1,022 | (154) |
| Nutrition Assistance Program | 80 | 62 | 18 | 1,466 | 1,375 | 90 |
| All Other Federal Programs | 131 | 159 | (28) | 2,268 | 2,150 | 118 |
| Other Subtotal - Federal Fund receipts | \$215 | \$221 | (\$7) | 350 \$4,953 | \$4,685 | \$268 |
| Balance Sheet Related | 7213 | YZZ1 | (77) | уч ,эээ | Ş 4 ,005 | 7200 |
| Paygo charge | 6 | 21 | (15) | 230 | 249 | (19) |
| Other | | - | - (4:-) | | | |
| Subtotal - Other Inflows | \$6 | \$21 | (\$15) | \$230 | \$249 | (\$19) |
| Plan of Adjustment Related | 4 | | | 100 | 24 | 7.0 |
| CW Intragovernmental Transfers (d) Other | 4 | _ | 4 | 100 | 24 | 76 — |
| Subtotal - Plan Inflows | \$4 | - | \$4 | \$100 | \$24 | \$76 |
| Total Inflows | \$753 | \$978 | (\$225) | \$13,011 | \$11,928 | \$1,084 |
| Payroll and Related Costs (e) | | | | | | |
| General fund | (26) | (109) | 83 | (1,447) | (1,491) | 44 |
| Federal fund Other State fund | (0) | (27) | 27 | (583) | (645) | 62 40 |
| Subtotal - Payroll and Related Costs | (2) | (4) (\$140) | \$112 | (49) (\$2,079) | (\$8) | \$146 |
| Operating Disbursements (f) | (\$20) | (7140) | Ų112 | (72,073) | (72,224) | 7140 |
| General fund | (30) | (36) | 6 | (820) | (808) | (12) |
| Federal fund | (68) | (68) | 1 | (1,582) | (1,467) | (115) |
| Other State fund | (49) | (25) | (24) | (339) | (463) | 124 |
| Subtotal - Vendor Disbursements | (\$146) | (\$129) | (\$18) | (\$2,740) | (\$2,738) | (\$2) |
| State-funded Budgetary Transfers General Fund | (10) | (34) | 24 | (1,401) | (1,238) | (163) |
| Other State Fund | (10) | (0) | 0 | (68) | (1,238) | (103) |
| Subtotal - Appropriations - All Funds | (\$10) | (\$35) | \$24 | (\$1,469) | (\$1,306) | (\$163) |
| Federal Fund Transfers | | | | | | |
| Medicaid | - | - | - | (1,130) | (1,023) | (108) |
| Nutrition Assistance Program | (71) | (76) | 5 | (1,476) | (1,386) | (90) |
| All other federal fund transfers Subtotal - Federal Fund Transfers | (8) (\$80) | (\$76) | (8) | (280) (\$2,887) | (137) (\$2,546) | (143) (\$341) |
| | (500) | (370) | (74) | (72,007) | (\$2,540) | (7541) |
| Other Disbursements - All Funds Retirement Contributions | (4) | (5) | 1 | (1,221) | (1,212) | (9) |
| Tax Refunds & other tax credits (g) | (5) | (45) | 40 | (288) | (689) | 400 |
| Title III Costs | (4) | (6) | 2 | (102) | (61) | (41) |
| State Cost Share Milestone Transfers | - | - (0) | _ | - (20) | - (05) | - |
| Milestone Transfers Custody Account Transfers | _ | (0) (18) | 0 18 | (29) (7) | (85) (298) | 56 291 |
| Custody Account Transfers Other items paid from FY23 Surplus | _ | (10) | - | (7) | (298) | 231 |
| Loans and Notes Transactions (h) | (115) | - | (115) | 254 | - | 254 |
| All Other | (64.20) | - (¢72) | | 20 | /¢2.245\ | 20 |
| Subtotal - Other Disbursements - All Funds | (\$128) | (\$73) | (\$55) | (\$1,374) | (\$2,345) | \$970 |
| Plan of Adjustment Related Disbursements to Paying Agent | _ | _ | _ | (1,794) | (1,794) | 0 |
| Direct Disbursements | | _ | | | | |
| Subtotal - Plan Disbursements | _ | - | = | (\$1,794) | (\$1,794) | \$0 |
| Total Outflows | (\$392) | (\$453) | \$60 | (\$12,343) | (\$12,953) | \$610 |
| Net Operating Cash Flow | \$360 | \$525 | (\$165) | \$668 | (\$1,026) | \$1,694 |
| Bank Cash Position, Beginning | 8,581 | 6,723 | 1,858 | 8,274 | 8,274 | (0) |
| Bank Cash Position, Ending | \$8,942 | \$7,248 | \$1,694 | \$8,942 | \$7,248 | \$1,694 |
| Memo: Summary of Accounts | | | | | | |
| Operational | \$6,981 | | | | | |
| Reserves (i) | 1,960 | | | | | |

FY24 TSA Cash Flow Actual Results - Footnotes

Footnotes:

- (a) Represents gross tax collections received and deposited from all Hacienda Collection Posts, through the Hacienda Colecturia Virtual (online) and/or SURI. Additionally, as of the date of this report, the "General Fund Collections" line item includes unreconciled collections due to DTPR transition to collecting various gross tax receipts through SURI system. The SURI Sweep Account balance transfers is included as part of the General Fund Collections.
- (b) These revenues are collected by DTPR and immediately appropriated.
- (c) Inflows related to the State Insurance Fund, the Department of Labor and Human Resources, the Commissioner of Financial Institutions, interest earned on TSA bank accounts and others. As of the date this report the TSA has received \$185.3M in interest income in FY24 from earnings on the TSA cash balance.
- (d) Transfer of CRIM portion pursuant to the POA. CRIM shall pay to the Commonwealth amounts collected by CRIM in connection with the 1.03% property tax levied pursuant to Act 83-1991 and which are due and owing to the Commonwealth.
- (e) Represents total gross payroll. Gross payroll includes net payroll disbursed to government employees, cash transfers to the Police Department for payroll costs, and other payroll related costs (employee withholdings, social security, insurance, and other deductions).
- (f) Includes payments to third-party vendors as well as intergovernmental payments to agencies with separate Treasuries.
- (g) Includes Federally Funded Employee Retention Credits.
- (h) On December 14, pursuant to Article 25 of the HTA Plan of Adjustment, the Agency has disbursed \$353M to fully repay the loan received by the Commonwealth. Additionally, On December 19, DTPR completed a first disbursement to PREPA for the amount of \$115M as part of the loan originated by the DTPR to PREPA by \$300M during December 2023. The \$115M will be use as follow: (i) \$80M to fund the PREPA Pension Obligations through the end of the third fiscal quarter of FY2024, and (ii) \$35M to fund the Rollover Reserve. These loan-related items were not projected, and as such, they were not included in the Liquidity Plan.
- (i) Funds are held in a separate bank account outside of the TSA Operational Cash. Some of these funds are not restricted, as defined by the Governmental Accounting Standard Board (GASB), but have been segregated by the Government for the service to the debt and the Disaster Relief Fund, among other purposes.

General Fund Collections Summary

Key Takeaways / Notes

General Fund Collections Year to Date: Actual vs. Forecast (\$M)

 Accumulated collections into TSA sweep accounts are generally transferred to the TSA with a 7-10 day lag. Since May 31, 2023, the SURI Sweep Account balance was included as part of Other General Fund Collections. Typically, the Other General Fund includes cash receipts that have not yet been allocated to specific concepts. The schedule on this page will be updated as information becomes available.

In accordance to Law 53-2021, since July 2023, funds previously transferred to HTA will now be part of the General Fund Collections.

| | Actual (a) YTD 12/22 | LP YTD 12/22 | Var \$ YTD 12/22 | Var % YTD 12/22 |
|---|-------------------------|-----------------|---------------------|--------------------|
| General Fund Collections | | | | |
| Corporations | \$1,217 | \$1,303 | (\$85) | -7% |
| Individuals | 1,529 | 1,727 | (198) | -11% |
| Partnerships | 100 | 196 | (95) | -49% |
| Act 154 | 61 | 39 | 22 | 57% |
| Non Residents Withholdings | 395 | 366 | 29 | 8% |
| Current Year Collections | 390 | 362 | 28 | 8% |
| Current Year NRW for FEDE (Act 73-2008) (b) | 5 | 3 | 1 | 42% |
| Motor Vehicles | 305 | 223 | 82 | 37% |
| Rum Tax (c) | 135 | 129 | 6 | 5% |
| Alcoholic Beverages | 124 | 144 | (20) | -14% |
| Cigarettes (d) | 56 | 62 | (7) | -11% |
| Other General Fund | 1,559 | 910 | 649 | 71% |
| Total | \$5,482 | \$5,098 | \$384 | 8% |
| SUT Collections (e) | 1,084 | 1,082 | 2 | 0% |
| Total General Fund Collections | \$ 6,567 | \$ 6,180 | \$ 386 | 6% |

YTD General Fund Receipts Cumulative Variance Liquidity Plan Reforecast vs. Actual Cumulative Variance by Category (\$M)



Footnotes:

- (a) General Fund gross cash receipts by concept are approximated using net General Fund revenues adjusted for recurring monthly gross-ups and other adjustments.
- (b) Relates to income tax reserves that are subsequently passed through to PRIDCO.
- (c) Rum Tax is lower than projected cashflow.
- (d) Includes some cigarette tax collections that are subsequently passed through to HTA, PRMBA and other.
- (e) SUT collections excludes PSTBA, FAM & CINE, and only includes the amounts deposited into the TSA for General Fund use.

11

Puerto Rico Department of Treasury | Hacienda

Other State Fund Collections Summary

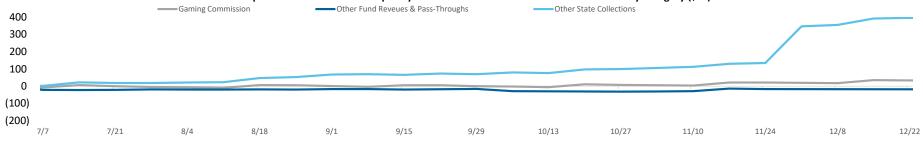
Key Takeaways / Notes

Other State Fund Collections Year to Date: Actual vs. Forecast (\$M)

1) Other State Fund Collections are higher than projected in the Liquidity Plan. The variance in Special Revenue Fund is mainly driven by timing differences. Other state collections variance is mainly driven by funds received by taxes collected from U.S. Customs and Border Protection (CBP) of \$205M received in December 2023 and projected in January 2024. In addition, collections from Gambling Commission of the Government of Puerto Rico are \$77M higher than projected.

| | Actual | LP | Var \$ | Var % |
|---|-----------|-----------|-----------|-----------|
| | YTD 12/22 | YTD 12/22 | YTD 12/22 | YTD 12/22 |
| Other State Fund Collections | | | | |
| Other Fund Revenues & Pass-Throughs | \$153 | \$172 | (\$19) | -11% |
| ACCA Pass Through | 40 | 38 | 2 | 6% |
| Other | 32 | 54 | (22) | -40% |
| Special Revenue Fund (Agency Collections) | 215 | 220 | (5) | -2% |
| Department of Education | 2 | 3 | (2) | -51% |
| Department of Health | 30 | 39 | (9) | -24% |
| Department of State | 8 | 7 | 1 | 8% |
| All Other | 177 | 171 | 6 | 3% |
| Other state collections | 793 | 398 | 396 | 100% |
| Interests Income | 185 | 152 | 34 | 22% |
| Gambling Commission of the Government of Puerto Rico | 183 | 106 | 77 | 73% |
| Department of Housing | 12 | 9 | 3 | 29% |
| Department of Health | 55 | 45 | 11 | 24% |
| Office of the Commisioner of Insurance | 2 | 3 | (0) | -17% |
| Funds under the Custody of the Department of Treasury | 14 | 12 | 3 | 22% |
| Commissioner of the Financial Institution | 35 | 22 | 13 | 59% |
| All Other | 306 | 50 | 256 | 518% |
| Total | \$1,162 | \$789 | \$373 | 47% |


YTD Other State Fund Receipts Cumulative Variance Liquidity Plan forecast vs. Actual Cumulative Variance by Category (\$M)



Sales and Use Tax Collections Summary

Key Takeaways / Notes

 The proceeds from the Puerto Rico 10.5% SUT rate are allocated as follows: Of the 10.5%, 5.5% is deposited into a COFINA BNY Mellon account until the PSTBA cap is reached, and 4.5% is deposited into the General Fund. The remaining 0.5% is remitted to FAM.



Footnotes

- (a) This schedule reflects gross cash activity and is subject to revision based on periodic reconciliations and accounting adjustments.
- (b) As of December 22, 2023 there is \$84M in SUT collected pending verification and allocation. The verification process includes matching receipts with the appropriate returns and reconciling government account information. Once this process is complete, SUT funds are distributed in accordance with the COFINA Plan of Adjustment based on the ownership of funds and otherwise based on the limits on distributions established therein.

Federal Funds Net Cash Flow Summary (a)

Key Takeaways / Notes

- 1) Receipts for the Nutritional Assistance Program (NAP) and Medicaid (ASES Pass-through) are received in advance of the subsequent pass through disbursements. Federal Funds received for Payroll and Vendor Payments are typically reimbursed following disbursement. There may be temporary week to week surplus / (deficit) due to timing differences. These funds are held in a separate account outside of TSA. Some of the measures funded by the accounts are initially paid out through TSA, and later reimbursed from the respective external account.
- 2) As of the date of the report, \$350M of reimbursements related to Coronavirus Relief Fund (CRF) and Coronavirus State and Local Fiscal Recovery Funds (CSLFRF) has been received and (\$280M) was disbursed and is reported as All Other Federal Funds Transfers; with a net cash flow of \$70M.
- 3) The Federal Funds are currently higher than projected. The negative YTD variance is mainly driven by lower than projected Medicaid outflows of (\$261M) and Operating Disbursements of (\$115M); partially offset by higher than projected receipts from All Other Federal Programs of \$118M & All Other Federal Fund Transfers related to CRF and CSLFRF of \$70M, and lower than projected payroll expenses of \$62M.

Weekly FF Net Surplus (Deficit)

Medicaid (ASES)
Nutritional Assistance Program (NAP)
Payroll / OpEx / Other Federal Programs, incl. COVID
Federally Reimbursable Tax Credits
Total

YTD Cumulative FF Net Surplus (Deficit)

Medicaid (ASES)

Nutritional Assistance Program (NAP)

Payroll / OpEx / Other Federal Programs, incl. COVID

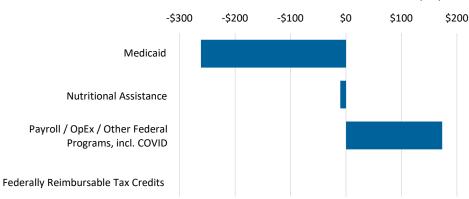
Federally Reimbursable Tax Credits

Total

| | | | | N | let Cash | LP | Net Cash | | |
|------|--------|----|----------|----|----------|----|----------|----|----------|
| FF I | nflows | FF | Outflows | | Flow | | Flow | ١ | /ariance |
| \$ | 3 | \$ | - | \$ | 3 | \$ | - | \$ | 3 |
| | 80 | | (71) | | 9 | | (14) | | 23 |
| | 131 | | (76) | | 55 | | 63 | | (8) |
| | - | | - | | - | | - | | - |
| \$ | 215 | \$ | (147) | \$ | 67 | \$ | 50 | \$ | 18 |

| | | | | | N | let Cash | LP | Net Cash | | |
|---|----|---------|----|----------|----|----------|----|----------|----|----------|
| | FF | Inflows | FF | Outflows | | Flow | | Flow | ١ | /ariance |
| | \$ | 869 | \$ | (1,130) | \$ | (262) | \$ | (0) | \$ | (261) |
| | | 1,466 | | (1,476) | | (10) | | (10) | | (0) |
| | | 2,618 | | (2,444) | | 174 | | 38 | | 136 |
| | | - | | - | | - | | | | - |
| _ | \$ | 4,953 | \$ | (5,051) | \$ | (98) | \$ | 28 | \$ | (126) |

YTD Federal Funds Net Cash Flows (\$M)



Footnotes

(a) Please note that federal fund classification as represented here is based on the fund classification at the point of transaction. Agencies regularly review cash transactions and make accounting adjustments that result in fund reclassifications.

Payroll / Vendor Disbursements Summary

Key Takeaways / Notes: Gross Payroll

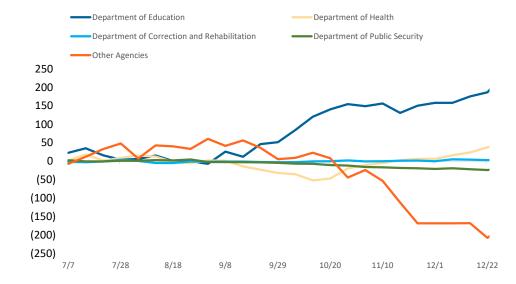
 Positive YTD payroll variance is primarily driven by lower than expected expenses by Department of Education and Department of Health, partially offset by higher than projected expenses by Department of Corrections & Rehabilitation and All Other Agencies.

| Gross Payroll (\$M) (a) | YTD |
|---|--------------|
| Agency | Variance |
| Department of Education | \$ 206 |
| Department of Correction & Rehabilitation | (42) |
| Department of Health | 26 |
| Police | (6) |
| All Other Agencies | (38) |
| Total YTD Variance | \$ 146 |

Department of Education Department of Health Department of Correction and Rehabilitation - Police Other Agencies 150 50 (50) (150)7/7 7/28 8/18 9/8 9/29 10/20 11/10 12/1 12/22

Cumulative YTD Variance - Payroll by Agency (\$M) (a)

Cumulative YTD Variance - Vendor Disbursements by Agency (\$M)



Key Takeaways / Notes: Vendor Disbursements

 Positive overall variance is due to lower than projected expenses by the Department of Education and Department of Health, partially offset by higher than projected disbursements by Department of Public Security and All Other Agencies.

| Vendor Disbursements (\$M) | YTD |
|---|--------------|
| Agency | Variance |
| Department of Education | \$ 187 |
| Department of Health | 38 |
| Department of Correction & Rehabilitation | 3 |
| Department of Public Security | (24) |
| All Other Agencies | (206) |
| Total YTD Variance | \$ (2) |

Footnotes

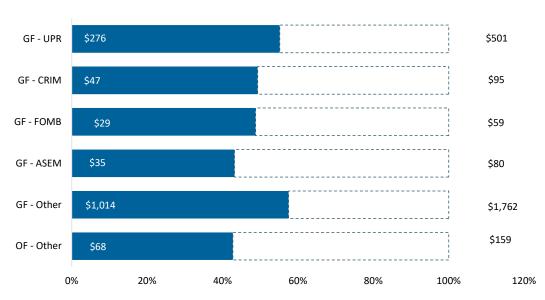
(a) Gross Payroll is equal to the sum of: (i) Net Payroll by Agency from the DTPR RHUM system; (ii) Other Payroll and (iii) Cash outlays for wage garnishments by Agency.

State Funded Budgetary Transfers Summary

Key Takeaways / Notes

1.) General Fund appropriations are generally executed throughout the year on a consistent basis in the first week of a given month. The amount transferred each month is usually the sum of the receiving entity's budgeted amount for FY24 divided into twelve, subject to a 2.5% holdback through the first nine months of the fiscal year, to be disbursed during the fourth quarter following reconciliation of General Fund revenues to Fiscal Plan projections and subsequent approval and authorization for release by the Oversight Board and the Director of FOMB. Other General Fund transfers and Other Fund transfers require the recognition of certain revenues within DTPR accounting records prior to sending funds to a receiving entity.

YTD FY2023 Budgeted Appropriations Executed (\$M)



Remaining Appropriation Budget (\$M)

| | | Full Year | |
|--------------------|----------------|-------------|-----------|
| Entity Name | Actual YTD | Expectation | Remaining |
| GF - UPR | \$ 276 \$ | 501 \$ | 225 |
| GF - CRIM | 47 | 95 | 48 |
| GF - FOMB | 29 | 59 | 30 |
| GF - ASEM | 35 | 80 | 46 |
| GF - Other | 1,014 | 1,762 | 748 |
| OF - Other | 68 | 159 | 91 |
| Total | \$ 1,469 \$ | 2,657 | \$ 1,188 |
| | | | |

YTD Appropriation Variance (\$M)

| | | Lie | quidity Plan | |
|--------------------|-------------------|-----|--------------|-------------|
| Entity Name | Actual YTD | | YTD | Variance |
| GF - UPR | \$ 276 | \$ | 244 | \$ (32) |
| GF - CRIM | 47 | | 47 | (1) |
| GF - FOMB | 29 | | 29 | - |
| GF - ASEM | 35 | | 39 | 4 |
| GF - Other | 1,014 | | 879 | (135) |
| OF - Other | 68 | | 68 | 1 |
| Total | \$ 1,469 | \$ | 1,306 | \$ (163) |
| | | | | |

Tax Refunds / PayGo and Pensions Summary

Key Takeaways / Notes : Tax Credits & Refunds

 Tax credits and refunds includes EITC distributions, refunds to individuals and seniors as well as other tax credits.
 Tax Credits and Refunds are \$400M lower than projected.



\$300

\$400

\$500

\$600

\$700

\$800

16

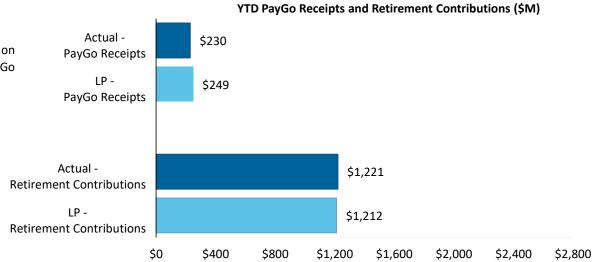
\$0

\$100

\$200

Key Takeaways / Notes : PayGo Receipts and Retirement Contributions

1) YTD PayGo Receipts are under projected. Further details on the status of PayGo can be found in the monthly PayGo Report on Hacienda website in Public Finance section.



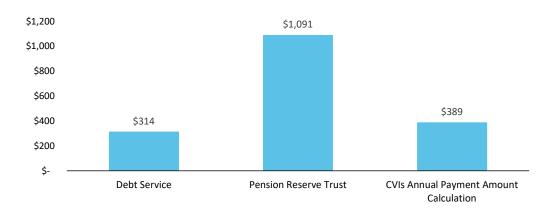
Plan of Adjustment TSA Transfers Summary

Key Takeaways / Notes: Plan Disbursements

1) A total of \$1,794M has been transferred out of the TSA for POA related payments during FY24.

| Plan-Related TSA Disbursements (\$M) | Act | ual YTD |
|--|-----|---------|
| Debt Service | \$ | 314 |
| Pension Reserve Trust | | 1,091 |
| CVIs Annual Payment Amount Calculation | | 389 |
| Total | \$ | 1,794 |

Plan-Related TSA Disbursements (\$M)



Schedule A: Central Government - Live Web Portal AP by Payee Type (a) (b) All Agencies

(figures in \$000s) Continues and Continued...

| | | 3rd Party Payables | Intergovernmental Payables | | Total | |
|-----|--|-----------------------|-------------------------------|----|---------|--|
| 071 | Department of Health | \$ 219,563 | \$ 8,076 | \$ | 227,639 | |
| 081 | Department of Education | 217,640 | 9,867 | | 227,508 | |
| 049 | Department of Transportation and Public Works | 66,169 | 551 | | 66,719 | |
| 025 | Hacienda (entidad interna - fines de contabilidad) | 24,297 | 22 | | 24,320 | |
| 045 | Department of Public Security | 18,297 | 4 | | 18,301 | |
| 055 | Department of Agriculture | 14,015 | - | | 14,015 | |
| 050 | Department of Natural and Environmental Resources | 10,596 | 9 | | 10,605 | |
| 241 | Administration for Integral Development of Childhood | 10,137 | 43 | | 10,181 | |
| 095 | Mental Health and Addiction Services Administration | 9,917 | 52 | | 9,968 | |
| 014 | Environmental Quality Board | 8,599 | 329 | | 8,928 | |
| 024 | Department of the Treasury | 8,250 | 0 | | 8,250 | |
| 137 | Department of Correction and Rehabilitation | 6,785 | 20 | | 6,805 | |
| 127 | Administration for Socioeconomic Development of the Farr | 6,673 | 14 | | 6,687 | |
| 123 | Families and Children Administration | 6,545 | 49 | | 6,595 | |
| 271 | Office of Information Technology and Communications | 5,258 | - | | 5,258 | |
| 067 | Department of Labor and Human Resources | 5,044 | 0 | | 5,044 | |
| 120 | Veterans Advocate Office | 5,037 | 2 | | 5,040 | |
| 122 | Department of the Family | 4,754 | 1 | | 4,755 | |
| 016 | Office of Management and Budget | 3,553 | 2 | | 3,555 | |
| 028 | Commonwealth Election Commission | 3,447 | - | | 3,447 | |
| 078 | Department of Housing | 3,364 | 0 | | 3,364 | |
| 043 | Puerto Rico National Guard | 2,868 | 5 | | 2,873 | |
| 126 | Vocational Rehabilitation Administration | 2,529 | 0 | | 2,530 | |
| 018 | Planning Board | 2,449 | 45 | | 2,494 | |
| 311 | Gaming Comission | 2,219 | 0 | | 2,219 | |
| 038 | Department of Justice | 2,174 | 23 | | 2,197 | |
| 208 | Contributions to Municipalities | - | 1,943 | | 1,943 | |
| 087 | Department of Sports and Recreation | 1,501 | 99 | | 1,600 | |
| 105 | Industrial Commission | 1,191 | 1 | | 1,193 | |
| 031 | General Services Administration | 946 | - | | 946 | |
| 155 | State Historic Preservation Office | 875 | 4 | | 879 | |
| 023 | Department of State | 812 | - | | 812 | |
| 026 | Special Appropriations for the Central Government Retirem | 652 | - | | 652 | |
| 124 | Child Support Administration | 621 | 0 | | 621 | |
| 015 | Office of the Governor | 535 | 9 | | 544 | |
| 152 | Elderly and Retired People Advocate Office | 503 | 0 | | 503 | |
| 022 | Office of the Commissioner of Insurance | 360 | - | | 360 | |
| 329 | Socio-Economic Development Office | 221 | 0 | | 221 | |
| 065 | Public Services Commission | 154 | 0 | | 154 | |
| 298 | Public Service Regulatory Board | 140 | 0 | | 140 | |
| 030 | Office of Administration and Transformation of HR in the G | 132 | - | | 132 | |
| 096 | Women's Advocate Office | 131 | 0 | | 131 | |

Schedule A: Central Government - Live Web Portal AP by Payee Type (a) (b) All Agencies

(figures in \$000s)
Continues and Continued...

| ID | Agency Name | 3rd Party Payables | Intergovernmental Payables | Total | |
|-----|--|-----------------------|-------------------------------|---------|--|
| 266 | Office of Public Security Affairs | 12 | 73 | 85 | |
| 220 | Correctional Health | 82 | - | 82 | |
| 075 | Office of the Financial Institutions Commissioner | 67 | - | 67 | |
| 153 | Advocacy for Persons with Disabilities of the Commonweal | 66 | - | 66 | |
| 281 | Office of the Electoral Comptroller | 57 | - | 57 | |
| 069 | Department of Consumer Affairs | 42 | 0 | 42 | |
| 231 | Health Advocate Office | 19 | 0 | 19 | |
| 226 | Joint Special Counsel on Legislative Donations | 15 | - | 15 | |
| 068 | Labor Relations Board | 14 | - | 14 | |
| 060 | Citizen's Advocate Office (Ombudsman) | 14 | 0 | 14 | |
| 279 | Public Service Appeals Commission | 8 | - | 8 | |
| 037 | Civil Rights Commission | 4 | - | 4 | |
| 139 | Parole Board | 2 | 0 | 2 | |
| 062 | Cooperative Development Commission | 2 | - | 2 | |
| 034 | Investigation, Prosecution and Appeals Commission | 1 | 0 | 1 | |
| | Other | 0 | - | 0 | |
| | Total | \$ 679,359 | \$ 21,249 | 700,608 | |

Footnotes:

- (a) Data presented above represents the Central Government live AP Web Portal repository of third party and intergovernmental invoices by agency, implemented for FY2019. The full transition to managing central government payables through the web portal is not yet complete and therefore the table above may not represent all Central Government AP. Ongoing efforts with the largest agencies to implement the appropriate processes and controls needed to fully transition to the web portal and realize improvements in reporting and efficiency continue as of the date of this report.
- (b) On a go-forward basis, vendors submit invoices for approval through the live AP Web Portal where they are logged electronically, matched with the appropriate purchase order or other relevant documentation, and approved / vouchered at the agency level through the online interface.

Schedule B: Central Government - Live Web Portal AP Aging (a) (b) All Agencies

(figures in \$000s) Continues and Continued...

| ID | Agency Name | (| 0 - 30 | 31 - 60 | (| 61 - 90 | Ove | er 90 days | Total |
|-----|--|----|---------|--------------|----|---------|-----|------------|---------------|
| 071 | Department of Health | \$ | 48,267 | \$ 14,231 | \$ | 7,338 | \$ | 157,803 | \$ 227,639 |
| 081 | Department of Education | | 135,323 | 33,659 | | 22,767 | | 35,759 | 227,508 |
| 049 | Department of Transportation and Public Works | | 9,728 | 7,550 | | 18,713 | | 30,728 | 66,719 |
| 025 | Hacienda (entidad interna - fines de contabilidad) | | 6,262 | 444 | | 706 | | 16,907 | 24,320 |
| 045 | Department of Public Security | | 6,357 | 1,156 | | 2,304 | | 8,484 | 18,301 |
| 055 | Department of Agriculture | | 12,632 | 86 | | 155 | | 1,143 | 14,015 |
| 050 | Department of Natural and Environmental Resources | | 4,042 | 1,484 | | 1,093 | | 3,987 | 10,605 |
| 241 | Administration for Integral Development of Childhood | | 2,324 | 2,323 | | 579 | | 4,954 | 10,181 |
| 095 | Mental Health and Addiction Services Administration | | 3,394 | 1,015 | | 404 | | 5,155 | 9,968 |
| 014 | Environmental Quality Board | | 321 | 74 | | 129 | | 8,404 | 8,928 |
| 024 | Department of the Treasury | | 6,897 | 309 | | 516 | | 528 | 8,250 |
| 137 | Department of Correction and Rehabilitation | | 3,669 | 1,337 | | 542 | | 1,256 | 6,805 |
| 127 | Administration for Socioeconomic Development of the Family | | 989 | 2,129 | | 802 | | 2,768 | 6,687 |
| 123 | Families and Children Administration | | 3,424 | 901 | | 481 | | 1,788 | 6,595 |
| 271 | Office of Information Technology and Communications | | 1,187 | 792 | | 597 | | 2,682 | 5,258 |
| 067 | Department of Labor and Human Resources | | 2,052 | 1,288 | | 153 | | 1,552 | 5,044 |
| 120 | Veterans Advocate Office | | 593 | 48 | | 4 | | 4,395 | 5,040 |
| 122 | Department of the Family | | 2,225 | 1,224 | | 594 | | 712 | 4,755 |
| 016 | Office of Management and Budget | | 2,345 | 189 | | 693 | | 328 | 3,555 |
| 028 | Commonwealth Election Commission | | 293 | 468 | | 814 | | 1,872 | 3,447 |
| 078 | Department of Housing | | 1,033 | 593 | | 411 | | 1,327 | 3,364 |
| 043 | Puerto Rico National Guard | | 492 | 312 | | 588 | | 1,482 | 2,873 |
| 126 | Vocational Rehabilitation Administration | | 1,082 | 350 | | 198 | | 899 | 2,530 |
| 018 | Planning Board | | 1,025 | 783 | | 448 | | 238 | 2,494 |
| 311 | Gaming Comission | | 1,817 | 52 | | 1 | | 349 | 2,219 |
| 038 | Department of Justice | | 1,155 | 328 | | 297 | | 419 | 2,197 |
| 208 | Contributions to Municipalities | | - | - | | - | | 1,943 | 1,943 |
| 087 | Department of Sports and Recreation | | 293 | 180 | | 59 | | 1,068 | 1,600 |
| 105 | Industrial Commission | | 175 | 81 | | 18 | | 919 | 1,193 |
| 031 | General Services Administration | | 411 | 240 | | 147 | | 149 | 946 |
| 155 | State Historic Preservation Office | | 108 | 191 | | 98 | | 482 | 879 |
| 023 | Department of State | | 589 | 152 | | 50 | | 21 | 812 |
| 026 | Special Appropriations for the Central Government Retirement Sys | | 2 | 4 | | 2 | | 645 | 652 |
| 124 | Child Support Administration | | 274 | 90 | | 16 | | 242 | 621 |
| 015 | Office of the Governor | | 238 | 284 | | 15 | | 7 | 544 |
| 152 | Elderly and Retired People Advocate Office | | 147 | 45 | | 63 | | 247 | 503 |
| 022 | Office of the Commissioner of Insurance | | 264 | 20 | | 24 | | 52 | 360 |
| 329 | Socio-Economic Development Office | | 134 | 37 | | 29 | | 21 | 221 |
| 065 | Public Services Commission | | 153 | - | | 1 | | 0 | 154 |
| 298 | Public Service Regulatory Board | | 106 | 27 | | 4 | | 4 | 140 |
| 030 | Office of Administration and Transformation of HR in the Govt. | | 11 | 18 | | 7 | | 95 | 132 |
| 096 | Women's Advocate Office | | 109 | 3 | | 2 | | 18 | 131 |
| 266 | Office of Public Security Affairs | | 1 | 5 | | 2 | | 77 | 85 |
| 220 | Correctional Health | | 1 | 0 | | - | | 81 | 82 |
| 075 | Office of the Financial Institutions Commissioner | | 54 | 13 | | - | | - | 67 |
| 153 | Advocacy for Persons with Disabilities of the Commonwealth of $\mbox{\sc Pu}{\sc \circ}$ | | 13 | 8 | | 18 | | 27 | 66 |
| 281 | Office of the Electoral Comptroller | | 19 | 35 | | - | | 2 | 57 |
| 069 | Department of Consumer Affairs | | 20 | 22 | | 0 | | 1 | 42 |
| 231 | Health Advocate Office | | 19 | 0 | | 0 | | - | 19 |
| 226 | Joint Special Counsel on Legislative Donations | | _ | 0 | | _ | | 15 | 15 |

Schedule B: Central Government - Live Web Portal AP Aging (a) (b) All Agencies

(figures in \$000s)
Continues and Continued...

| ID | Agency Name | 0 - | 30 | 31 - 60 | 61 - 90 | Over 90 days | Total |
|-----|---|-----|------------|---------|-----------|---------------|---------|
| 068 | Labor Relations Board | | 14 | - | _ | - | 14 |
| 060 | Citizen's Advocate Office (Ombudsman) | | 8 | 6 | - | 1 | 14 |
| 279 | Public Service Appeals Commission | | 4 | 2 | 0 | 2 | 8 |
| 037 | Civil Rights Commission | | 4 | - | - | 0 | 4 |
| 139 | Parole Board | | 0 | 1 | - | 1 | 2 |
| 062 | Cooperative Development Commission | | - | 1 | - | 1 | 2 |
| 034 | Investigation, Prosecution and Appeals Commission | | 1 | - | 0 | 0 | 1 |
| | Other | | - | - | - | 0 | 0 |
| | Total | \$ | 262,101 \$ | 74,587 | \$ 61,883 | \$ 302,037 \$ | 700,608 |

Footnotes:

- (a) Data presented above represents the Central Government live AP Web Portal repository of third party and intergovernmental invoices by agency, implemented for FY2019. The full transition to managing central government payables through the web portal is not yet complete and therefore the table above may not represent all Central Government AP. Ongoing efforts with the largest agencies to implement the appropriate processes and controls needed to fully transition to the web portal and realize improvements in reporting and efficiency continue as of the date of this report.
- (b) On a go-forward basis, vendors submit invoices for approval through the live AP Web Portal where they are logged electronically, matched with the appropriate purchase order or other relevant documentation, and approved / vouchered at the agency level through the online interface.