



Requirement 1 (C)

Actual to Budget (Liquidity Plan) Component Unit Reporting For the month of March 2025 of Fiscal Year 2025

DISCLAIMER

- The Puerto Rico Department of the Treasury ("Hacienda"), the Government of Puerto Rico (the "Government"), and each of their respective officers, directors, employees, agents, attorneys, advisors, members, partners or affiliates (collectively, with Hacienda and the Government the "Parties") make no representation or warranty, express or implied, to any third party with respect to the information contained herein and all Parties expressly disclaim any such representations or warranties.
- The Parties do not owe or accept any duty or responsibility to any reader or recipient of this presentation, whether in contract or tort, and shall not be liable for or in respect of any loss, damage (including without limitation consequential damages or lost profits) or expense of whatsoever nature of such third party that may be caused by, or alleged to be caused by, the use of this presentation or that is otherwise consequent upon the gaining of access to this document by such third party.
- This document does not constitute an audit conducted in accordance with generally accepted auditing standards, an examination of internal controls or other attestation or review services in accordance with standards established by the American Institute of Certified Public Accountants or any other organization. Accordingly, the Parties do not express an opinion or any other form of assurance on the financial statements or any financial or other information or the internal controls of the Government and the information contained herein.
- Any statements and assumptions contained in this document, whether forward-looking or historical, are not guarantees of future performance and involve certain risks, uncertainties, estimates and other assumptions made in this document. The economic and financial condition of the Government and its instrumentalities is affected by various financial, social, economic, environmental and political factors. These factors can be very complex, may vary from one fiscal year to the next and are frequently the result of actions taken or not taken, not only by the Government and its agencies and instrumentalities, but also by entities such as the government of the United States. Because of the uncertainty and unpredictability of these factors, their impact cannot be included in the assumptions contained in this document. Future events and actual results may differ materially from any estimates, projections, or statements contained herein. Nothing in this document should be considered as an express or implied commitment to do or take, or to refrain from taking, any action by The Puerto Rico Department of Treasury ("Hacienda"), the Government, or any government instrumentality in the Government or an admission of any fact or future event. Nothing in this document shall be considered a solicitation, recommendation or advice to any person to participate, pursue or support a particular course of action or transaction, to purchase or sell any security, or to make any investment decision.
- By receiving this document, the recipient shall be deemed to have acknowledged and agreed to the terms of these limitations.
- This document may contain capitalized terms that are not defined herein, or may contain terms that are discussed in other documents or that are commonly understood. You should make no assumptions about the meaning of capitalized terms that are not defined, and you should consult with advisors of The Puerto Rico Department of Treasury ("Hacienda") should clarification be required.

INTRODUCTION

- This document presents the actual results for 15 select CUs for the month of February 2025 (a) of Fiscal Year 2025. The actual liquidity position is now a part of the Month End Component Unit 1(C) Report published by The Puerto Rico Department of the Treasury ("Hacienda").
- Receipts include revenues collected from operations, intergovernmental receipts (General Fund appropriations and funds transferred between public corporations and municipalities from Central Government), disaster relief receipts (federal emergency funds, insurance related to hurricanes Irma, Maria, and Fiona, together with other disasters), as well as other federal funds.
- Disbursements include operating payments (e.g. payroll and related costs, purchased services, professional services, transportation expenses, etc.), disaster relief disbursements (e.g. expenditures related to the damages caused from hurricanes Irma, Maria, and Fiona, together with other disasters), and capital expenditures.
- Content for Reporting:

Page Section

- 6 Summary Reporting Compliance for Component Units
- 7 Executive Summary
- 9 Headcount and Payroll
- 10 Schedule 1 Puerto Rico Ports Authority ("Ports")
- 11 Schedule 2 Medical Services Administration ("ASEM")
- 12 Schedule 3 Puerto Rico Integrated Transit Authority ("PRITA")
- 13 Schedule 4 Puerto Rico State Insurance Fund Corporation ("Fondo")
- 14 Schedule 5 Health Insurance Administration ("ASES")
- 15 Schedule 6 Puerto Rico Public Buildings Authority ("PBA")
- 16 Schedule 7 Cardiovascular Center of Puerto Rico and the Caribbean ("Cardio")
- 17 Schedule 8 Puerto Rico Industrial Development Company ("PRIDCO")
- 18 Schedule 9 Puerto Rico Housing Finance Authority ("HFA")
- 20 Schedule 10 Tourism Company of Puerto Rico ("Tourism")
- 21 Schedule 11 Fiscal Agency and Financial Advisory Authority ("AAFAF")
- 22 Schedule 12 Department of Economic Development and Commerce ("DDEC")
- 23 Schedule 13 Convention Center District Authority ("PRCCDA")
- 24 Schedule 14 Puerto Rico Administration for the Development of Agricultural Enterprises ("ADEA")
- 25 Schedule 15 Automobile Accident Compensation Administration ("ACAA")
- 26 Appendix A Bank Balances to Cash Flow bridge for the reporting month

Footnotes:

(a) Information for the month of March 2025 reflects the period between 03/01/2025 and 03/31/2025.

GLOSSARY

Term	Definition
AAFAF	Puerto Rico Fiscal Agency and Financial Advisory Authority.
ACAA	Automobile Accident Compensation Administration, an agency of the Commonwealth of Puerto Rico.
ADEA	Puerto Rico Administration for the Development of Agricultural Enterprises, a public corporation and a component unit of the Commonwealth of Puerto Rico.
AMA	Metropolitan Autobus Authority.
ARPA	American Rescue Plan Act of 2021, also called the COVID-19 Stimulus Package or American Rescue Plan.
ASEM	Puerto Rico Medical Services Administration, a public corporation and a component unit of the Commonwealth of Puerto Rico.
ASES	Puerto Rico Health Insurance Administration, a public corporation and a component unit of the Commonwealth of Puerto Rico.
ATM	Maritime Transportation Authority.
СарЕх	Capital Expenditures.
Cardio	Cardiovascular Center of Puerto Rico and the Caribbean, a public corporation and a component unit of the Commonwealth of Puerto Rico.
CCDA	Puerto Rico Convention Center District Authority, a public corporation and a component unit of the Commonwealth of Puerto Rico.
CDBG	Community Development Block Grant – Disaster Recovery (CDBG – DR) is a program responsible to ensure decent affordable housing opportunities and provision of services, community assistance, and to expansion and conserve jobs.
CMS	The Centers for Medicare & Medicaid Services (CMS), is a federal agency within the United States Department of Health and Human Services (HHS) that administers the Medicare program and works in partnership with state governments to administer Medicaid, the Children's Health Insurance Program (CHIP), and health insurance portability standards.
Component Unit (CU)	Public corporation of the Commonwealth of Puerto Rico.
COVID-19	An infectious disease caused by a newly discovered coronavirus producing symptoms ranging from mild to severe respiratory infection affecting populations worldwide, leading to widespread shutdowns of public and private sector services.
DDEC	Puerto Rico Department of Economic Development and Commerce, a public corporation and a component unit of the Commonwealth of Puerto Rico.
Disaster-Related Disbursements	Expenditures related to the damages caused from hurricanes Irma, Maria, and Fiona, together with other disasters.
Disaster-Related Receipts	Federal emergency funds, insurance related to hurricanes Irma, Maria, and Fiona, together with other disasters.
DMO	Destination Marketing Organization.
DTPR, Hacienda	Puerto Rico Department of Treasury.
FEDE	Special Fund for Economic Development, affiliated with DDEC/PRIDCO.
FEMA	Federal Emergency Management Agency coordinates the federal government's role in preparing for, preventing, mitigating the effects of, responding to, and recovering from all domestic disasters, whether natural or man-made, including acts of terror.
FMAP	Federal Medical Assistance Percentages (FMAP) are the percentage rates used to determine the matching funds rate allocated annually to certain medical and social service programs in the U.S.
Fondo	Puerto Rico State Insurance Fund Corporation, a public corporation and a component unit of the Commonwealth of Puerto
FTA	Rico. The Federal Transit Administration provides financial and technical assistance to local public transit systems, including buses, subways, light rail, commuter rail, trolleys and ferries. FTA also oversees safety measures and helps develop next-generation technology research.
FY	Fiscal year.
GDB	Government Development Bank for Puerto Rico, which serves a as bank, fiscal agent and financial advisor for the Commonwealth of Puerto Rico, and its instrumentalities
General Fund (GF)	The Commonwealth's principal operating fund.
HFA	PR Housing Finance Authority, a public corporation and a component unit of the Commonwealth of Puerto Rico.
HHS	U.S. Department of Health and Human Services.
HUD	Department of Housing and Urban Development responsible for national policy and programs that address U.S. housing needs, improve and develop communities, and enforce fair housing laws.
Intergovernmental Receipts	General fund appropriations to and funds transferred between public corporations and municipalities.
Law 3, Law III, Ley III	application of the provisions of this Law, if any, will be contributed to the "Special Education Students Services and Therapies Fund," under the custody of the Department of Education, during the term of this Law.
Law 3, Law III, Ley III Liquidity Plan (LP)	
Law 3, Law III, Ley III	application of the provisions of this Law, if any, will be contributed to the "Special Education Students Services and Therapies Fund," under the custody of the Department of Education, during the term of this Law. Projected cash flows for each component unit, based on their respective approved FY24 Budget. As of the preparation date

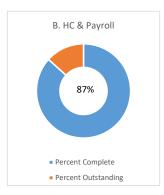
GLOSSARY CONTINUED

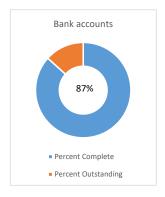
OGPe	
	Permit Management Office - in charge of issuing final determinations and permits, licenses, inspections, certifications and any other authorization or procedure that is necessary to attend to the requests of the citizens.
Operating Disbursements	Includes payroll and related costs, material and supplies, purchased services, professional services, donations, subsidies, transportation expenses, media ads, and other operating payments.
Operating Receipts	Revenues collected from operations.
ОрЕх	Operating expenditures.
ORIL	Office for Dairy Industry Regulation: an administrative agency attached to the Department of Agriculture. Its primary objective is achieving excellent quality of milk in sufficient quantity to meet local demand at a fair price for the consumer, while guaranteeing reasonable benefits to producers, processors and distributors.
PayGo	Puerto Rico pension system that is funded through a pay-as-you-go system pursuant to Act 106-2017. Retirement benefits expenses of covered government employers are paid by the central government and reimbursed by the employers, with such funds received by the TSA.
Payroll and Related Costs	Salaries and wages paid to employees, along with taxes and employer matching payments.
РВА	Puerto Rico Public Buildings Authority, a public corporation and a component unit of the Commonwealth of Puerto Rico.
РВМ	Pharmacy Benefit Manager.
Platino	Medicaid + Medicare dual-eligible populations.
Ports	Puerto Rico Ports Authority, a public corporation and a component unit of the Commonwealth of Puerto Rico.
PREMA	Puerto Rico Emergency Management Agency, which is responsible for the management and coordination of the preparedness, prevention, mitigation, response and recovery before or after an incident or event that need the coordination of the state support and resources.
Premium Pay	Additional compensation payments distributed to eligible employees during the COVID-19 pandemic, which are sourced from State and Local Coronavirus Fiscal Recovery Fund of the American Rescue Plan Act of 2021 (ARPA).
PRIDCO	Puerto Rico Industrial Development Company, a government-owned corporation dedicated to promoting Puerto Rico as an investment destination for companies and industries worldwide.
PRIFA	Puerto Rico Infrastructure Financing Authority (PRIFA), public corporation of the Government created pursuant to Act No. 44 of June 21, 1988.
PRITA	Puerto Rico Integrated Transit Authority, a public corporation and a component unit of the Commonwealth of Puerto Rico.
PROMESA	The Puerto Rico Oversight, Management, and Economic Stability Act of 2016.
PRTC	Puerto Rico Government's Fund to administer the excise tax collections on the import of foreign goods.
PYMES	PYMES (by its Spanish acronym) are small and medium-sized companies, which have a limit in terms of their number of jobs and capital.
Room Tax Waterfall Disbursements	Act No. 272, as amended by Act No. 23 in 2008 and Act No. 98 in 2016, defines a formula for distribution of room tax collections made by the Company. This statutory formula is subject to emergency legislation and related executive orders.
SBA	The U.S. Small Business Administration is a United States government agency that provides support to entrepreneurs and small businesses.
Slot Machine Waterfall Disbursements	Pursuant to Act No. 24, the Company must distribute collections from slot machine operations to two groups: Group A (hotels) and Group B (Hacienda, the University of Puerto Rico (UPR), and the Company's General Fund). The mandatory annual amount for distribution is \$119.0M to be allocated to Group A (34%) and Group B (66%). After the \$119.0M is deducted from total slot machine collections after operating costs, any excess is distributed to Group A (60%) and Group B (40%). Within Group B, Act No. 24 allocates the total distribution amount to the following Gov't entities: Hacienda (15.15%), UPR (45.45%), and the Company's General Fund (39.40%). While there is a fixed component of the distribution equation (mandatory fund), annual distributions are largely variable and increase given higher collections in slot machine revenues (excess fund).
SIFC	Puerto Rico State Insurance Fund Corporation, a public corporation and a component unit of the Commonwealth of Puerto Rico; also see "Fondo".
SRF	Special Revenue Fund.
Title III	An in-court proceeding created by the United States Congress to allow U.S. states and territories, including Puerto Rico, to file for benefits similar to bankruptcy protection and a restructuring plan through PROMESA.
Tourism	Tourism Company of Puerto Rico, a public corporation and a component unit of the Commonwealth of Puerto Rico.
Transfers (To)/From Restricted Account	Funds put aside by component unit(s) to fund capital expenditures and other reserve requirements.
TSA	Treasury Single Account, the Commonwealth's main operational bank account (concentration account) in which a majority of receipts from Governmental funds are deposited and from which most expenses are disbursed. TSA receipts include tax collections, charges for services, intergovernmental collections, the proceeds of short- and long-term debt issuances and amounts held in custody by the Secretary of the Treasury for the benefit of the Commonwealth's fiduciary funds. A portion of the revenues collected through the TSA corresponds to the General fund. Other revenues include federal funds and special revenues conditionally assigned by law to certain agencies or public corporations that flow through the TSA.
Unrestricted Bank Cash Balance Roll Forward	A roll forward of cash on the Component Unit's unencumbered and unreserved cash balance, and can be used for any purpose. Page 5

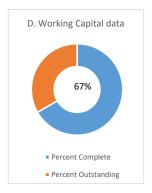
SUMMARY - REPORTING COMPLIANCE FOR COMPONENT UNITS

- 12 out of the 15 Component Units provided cash flow data for the month of March 2025 (a). Data was broken down into three sections: A. Liquidity and Cash Flow information, B. Headcount and Payroll Data, and C. Bank Accounts Balances (Web Cash).
- The 15 CUs included in this report were overall 87% in compliance with providing data on average. CUs that provided insufficient information for reporting are mentioned in note (b) below.









Footnotes:

- (a) Information for the month of March 2025 reflects the period between 03/01/2025 and 03/31/2025.
- (b) ADEA provided incomplete information for the reporting month of March 2025.
- (c) FONDO provided incomplete information for the reporting months of July 2024 to March 2025.
- (d) PORTS has been unable to provide information since the reporting month of December 2024.

COMMONWEALTH OF PUERTO RICO COMPONENT UNIT REPORTING

Headcount

	Actual Mar-25
Headcount	
Puerto Rico Ports Authority ("Ports")	311
Medical Services Administration ("ASEM")	1,545
Puerto Rico Integrated Transit Authority ("PRITA")	647
Puerto Rico State Insurance Fund Corporation ("Fondo")	2,092
Health Insurance Administration ("ASES")	76
Puerto Rico Public Buildings Authority ("PBA")	1,245
Cardiovascular Center of Puerto Rico and the Caribbean ("Cardio")	521
Puerto Rico Industrial Development Company ("PRIDCO")	45
Puerto Rico Housing Finance Authority ("HFA")	138
Tourism Company of Puerto Rico ("Tourism")	155
Fiscal Agency and Financial Advisory Authority ("AAFAF")	80
Department of Economic Development and Commerce ("DDEC")	482
Puerto Rico Convention Center District Authority ("CCDA")	147
Puerto Rico Administration for the Development of Agricultural Enterprises ("ADEA")	178
Automobile Accident Compensation Administration ("ACAA")	383
Total Component Unit Headcount	8,045

COMMONWEALTH OF PUERTO RICO COMPONENT UNIT REPORTING

Payroll and Related Cost Disbursements

(figures in \$000's)	Actual Mar-25	Actual YTD
	11101 25	
Payroll and Related Cost Disbursements		
Puerto Rico Ports Authority ("Ports")	(\$1,922)	(\$11,377)
Medical Services Administration ("ASEM")	(9,174)	(91,817)
Puerto Rico Integrated Transit Authority ("PRITA")	(2,915)	(27,978)
Puerto Rico State Insurance Fund Corporation ("Fondo")	(14,276)	(199,713)
Health Insurance Administration ("ASES")	(454)	(4,480)
Puerto Rico Public Buildings Authority ("PBA")	(9,117)	(68,631)
Cardiovascular Center of Puerto Rico and the Caribbean ("Cardio")	(2,051)	(21,990)
Puerto Rico Industrial Development Company ("PRIDCO")	(269)	(5,494)
Puerto Rico Housing Finance Authority ("HFA")	(891)	(8,511)
Tourism Company of Puerto Rico ("Tourism")	(712)	(7,170)
Fiscal Agency and Financial Advisory Authority ("AAFAF")	(746)	(7,228)
Department of Economic Development and Commerce ("DDEC")	(3,311)	(31,648)
Puerto Rico Convention Center District Authority ("CCDA")	(79)	(835)
Puerto Rico Administration for the Development of Agricultural Enterprises ("ADEA")	(1,444)	(17,780)
Automobile Accident Compensation Administration ("ACAA")	(1,889)	(17,399)
Total Component Unit Payroll and Related Cost Disbursements	(\$49,249)	(\$522,052)

Footnote:

^{1.} Amounts in red are based on the latest actual results available.

Component Units Actual Results for the Month of March 2025 (figures in \$000's)

	FY25 Actual	FY25 LP	YTD Variance
Component Units	YTD	YTD	Actual vs. LP
uerto Rico Ports Authority ("PORTS")	Dec YTD Actual	Dec YTD LP	Actual vs. LP FY2
PORTS Cash Inflow	\$143,528	\$47,660	\$95,86
PORTS Cash Outflow	(146,085)	(66,288)	(79,79
PORTS Net Cash flow	(\$2,558)	(\$18,628)	\$16,07
ORTS Commentary:	Receipts of \$119.0M, which inclu- and a permanent variance of \$70 Operating Receipts, led by Mariti Expenditures of (\$10.6M), higher	des \$5.1M in Federal funds receipts 5M due to a transfer in December 2 me inflows of \$4.2M. The increase w than projected operating disbursem	lity Plan, primarily due higher than expected Oth due to an approval of ARPA funds in August 20: 024 for settlement of pension debt, and \$6.9M as partially offset by prior year expenses in Capit ents of (\$84.1M), (\$13.8M) in transfer to restricted (\$4.5M) in FEMA supported projects.
ledical Services Administration ("ASEM")			
ASEM Cash Inflow	\$174,241	\$186,837	(\$12,59
ASEM Cash Outflow	(176,107)	(185,747)	9,64
ASEM Net Cash flow	(\$1,866)	\$1,090	(\$2,95
SEM Commentary:	medical plans of (\$10.6M), and o partially offset by higher than p Physician & Medical plan revenu	ther receipts of (\$6.9M) which are no projected year-to-date Intragovernm es. In addition, it was partially offse	lebt repayment from third-party Institutions a nostly related to Rental Income. The decrease we nent receipts of \$5.5M, which includes \$5.2M at by Capital Expenditures being \$6.5M under to bected at \$2.6M, mainy due to a timing differer
Puerto Rico Integrated Transit Authority ("PRITA") PRITA Cash Inflow	\$194,141	\$129,045	\$65,09
PRITA Cash Outflow PRITA Net Cash flow	(176,767) \$17,374	(115,570) \$13,475	(61,19 \$3,89
RITA Commentary:	opertional expenses, higher than and \$3.5M in Operating receipts than expected Other operating pa	expected Other receipts of \$13.9M, . This was partially offset by Total D ayments of (\$61.1M) to HMS Ferries, that Purchased Services and Professi	appropriations for payments to HMS Ferries at mainly due to FTA operations receipts of \$12.61 insibursetments of (\$61.2M), mainly due to high and higher than expected Capital Expenditures onal Services are way below the projected year-t
uerto Rico State Insurance Fund Corporation ("FONDO")	June YTD Actual	June YTD LP	Actual vs. LP FY2
FONDO Cash Inflow FONDO Cash Outflow	845,345 (1,196,207)	\$663,894 (437,945)	\$181,45 (758,26
FONDO Net Cash flow	(\$350,862)	\$225,949	(\$576,81
ONDO Commentary:	(\$700.0M) in December 2023. Ex- than expected premium collectio proceeds of \$17.0M earmarked	cluding this transfer, there would havens of \$208.3M, a cash transfer from a for future building repairs, further	ly due to a transfer to an investment account to been a favorability of \$282.2M, driven by high a restricted account regarding insurance and FEN enhanced by lower operating disbursements 1, and unused equiment purchases of \$33.9M.
lealth Insurance Administration ("ASES")			
ASES Cash Inflow	\$4,597,285	\$2,987,189	\$1,610,09
ASES Cash Outflow ASES Net Cash flow	(4,320,568) \$276,717	(3,763,418) (\$776,229)	(557,15 \$1,052,94
SES Commentary:	includes above liquidity plan yea higher than projected intra-gover governement appropriations and	r-to-date target for Federal Matchin inment receipts of \$159.6M, which in \$53.7M in Municipality receipts, and	y driven by operating receipts of \$1,437.6M, whi g Funds and Adm Reimbursements of \$1,164.6i cludes a special appropriation of \$106.3M in oth l other receipts of \$13.0M. This was partially offs n expected premium payments of (\$535.7M).
CUTIVE SUMMARY, CONTINUED Apponent Units Actual Results for the Month of March 2025			
gures in \$000's)	FY25 Actual	FY25 LP	YTD Variance
omponent Units	YTD	YTD	Actual vs. LP
uerto Rico Public Buildings Authority ("PBA") PBA Cash Inflow	\$127,724	\$112,016	\$15,70
PBA Cash Outflow	(139,983)	(114,298)	(25,68
PBA Net Cash flow	(\$12,259)	(\$2,282)	(\$9,97
BA Commentary:	projected operating disburseme property insurance expenses, (\$ operating account for the POA. T	nts of (\$20.8M), which includes (\$ 4.8M) in disaster-related disburser he decrease was partially offset by a al appropriation of \$16.0M for rep	to the liquidity plan was driven by higher th 113.0M) for other operating expenses regardi ments, and (\$20.0M) due to transfers to a nu bove than projected intragovernmental receipts airs of Police stations, \$7.5M in disaster relat

\$70,065

(77,498) (\$7,433) \$72,127

(70,973) \$1,154 (\$2,062)

(\$2,662) (6,526) (\$8,588)

Cardiovascular Center of Puerto Rico and the Caribbean ("Cardio")

Cardio Cash Inflow Cardio Cash Outflow Cardio Net Cash flow

Cardia	Commont	2577

Unfavorable net cash flow of (\$8.6M) when compared to Liquidity Plan was primarily driven by Dy Operating disbursements of (\$9.7M), which includes higher than projected Payment for facilities & public services of (\$6.1M) and Purchased Services of (\$5.3M) for medical services, and lower than projected Operating receipts of (\$2.4M). This decrease was partially offset by a favorable timing for unused Capital expenditures of \$3.2M, lower than projected other operating receipts of \$1.7M, and Intra-government receipts of \$0.3M.

	FY25 Actual	FY25 LP	YTD Variance
	YTD	YTD	Actual vs. LP
Puerto Rico Industrial Development Company ("PRIDCO")			
PRIDCO Cash Inflow	\$46,456	\$41,230	\$5,226
PRIDCO Cash Outflow	(44,885)	(\$67,536)	22,651
PRIDCO Net Cash flow	\$1,571	(\$26,306)	\$27,876
	The net cash flow variance of \$2	7.9M versus Liquidity Plan was	primarily due to a favorable timing difference of \$29.1M
	in FEMA Disbursements for Cape	ex related projects, higher tha	n projected operating receipts of \$6.0M, which includes
	\$5.6M in net Rental receipts, an	d a transfer of \$2.5M from D	DEC for prior year payroll related disbursements. These

PRIDCO Commentary:

results were partially mitigated by lower than expected (\$3.2M) in non operating receipts, which includes (\$2.9M) FEMA Deposits, operating disbursements net of FEMA expenses of (\$2.3M), and lower than projected non-operating disbursements of (\$4.1M), which includes (\$9.5M) of bondholder payments and a timing difference of \$5.4M in pending PRIDCO mortgage payments.

Puerto Rico Housing Finance Authority ("HFA")			
HFA Cash Inflow	\$480,132	\$405,868	\$74,264
HFA Cash Outflow	(496,127)	(402,156)	(93,971)
HFA Net Cash flow	(\$15,995)	\$3,711	(\$19,706)
HFA Commentary:	expected disaster relief disbur disbursements of (\$39.4M), projected federal funds receipt by CDBG receipts, \$32.6M in	rsments of (\$68.9M), solely of particularly due to (\$39.9M) ts. This was partially offset by Balance sheet receipts, \$5	pared to the liquidity plan was primarily due to higher than due to CDBG expenses, higher than projected Balance sheet in the Purchase of investments, and (57.3M) lower than lower Disaster relief receipts being \$43.3M, solely impacted .7M in Operating and Intra-governmental Receipts, \$3.3M ower than projected operating disbursements of \$11.0M.
Tourism Company of Puerto Rico ("Tourism")			
		Ć127 247	

Tourism Cash Inflow

\$184,556 \$137,247 \$47,309 (122,296) **Tourism Cash Outflow** (132,937) (10,641) Tourism Net Cash flow \$51,619 \$14,951 \$36,668

Tourism Commentary:

Favorable net cash flow variance versus Liquidity Plan of \$36.7M was driven by higher operating receipts of \$40.2M, Other federal programs due to ARPA Funds of \$4.0M, and \$3.1 in Miscellaneous receipts. The increase was partially offset by higher than projected (\$16.2M) in operating disbursements, led by (\$10.7M) in Appropriations to Non-Governmental Entities (DMO) and (\$5.6M) in media expenses. Aditionally, room tax collections of (\$0.03M) are identified under Transfers to Restricted Accounts to be transfered to the Department of Treasury (\$27.3M transfered of the \$27.0.M projected).

EXECUTIVE SUMMARY, CONTINUED

Component Units Actual Results for the Month of March 2025 (figures in \$000's)

	FY25 Actual	FY25 LP	YTD Variance
Component Units	YTD	YTD	Actual vs. LP
riscal Agency and Financial Advisory Authority ("AAFAF")			
AAFAF Cash Inflow	\$35,861	\$32,555	\$3,306
AAFAF Cash Outflow	(24,444)	(30,636)	6,192
AAFAF Net Cash flow	\$11,417	\$1,919	\$9,498
NAFAF Commentary:	disbusements of \$3.3M, which i difference in current expenses, lo appropilation for prior year expe budgetary reserve transfer amou	includes a favorable variance of \$ ower than projected non-operating enses along with a credit received int of \$0.2M. Additionally, the incr	arily due to lower than expected total operating 12.5M for net Professional Services due to timin disbursements of \$1.0M regarding an ARPA fund d from the BPPR Fiduciary Trust, and a favorable ease was enhanced by higher than expected intra his was partially offset by lower than expected othe
Department of Economic Development and Commerce ("DDEC")			
DDEC Cash Inflow	\$272,171	\$150,335	\$121,836
DDEC Cash Outflow	(241,482)	(148,150)	(93,331)
DDEC Net Cash flow	\$30,689	\$2,185	\$28,504
DDEC Commentary:	Intergovernmental Receipts of \$4 higher than expected operating refavorable timing of \$1.0M for un	14.7M, led by favorable timing in C eceipts of \$77.1M, which includes used Capex. This positive variance	General Fund appropriations of \$44.2M, along with \$31.9M in Indiustrial tax exemption receipts, and a was partially offset by operating disbursements of
DDEC Commentary:	Intergovernmental Receipts of \$4 higher than expected operating refavorable timing of \$1.0M for un	14.7M, led by favorable timing in C eceipts of \$77.1M, which includes used Capex. This positive variance	General Fund appropriations of \$44.2M, along with \$31.9M in Indiustrial tax exemption receipts, and a was partially offset by operating disbursements of
DDEC Commentary: Puerto Rico Convention Center District Authority ("CCDA")	Intergovernmental Receipts of \$4 higher than expected operating r favorable timing of \$1.0M for un (\$93.3M), which includes Incentiv (\$32.9M).	14.7M, led by favorable timing in C eceipts of \$77.1M, which includes used Capex. This positive variance res and Donations, Subsidies and D	General Fund appropriations of \$44.2M, along with \$31.9M in Indiustrial tax exemption receipts, and a was partially offset by operating disbursements of istributions of (\$87.2M) and Incentive Payments of
Puerto Rico Convention Center District Authority ("CCDA") CCDA Cash Inflow	Intergovernmental Receipts of \$4 higher than expected operating r favorable timing of \$1.0M for un (\$93.3M), which includes Incentiv (\$32.9M).	14.7M, led by favorable timing in C eceipts of \$77.1M, which includes used Capex. This positive variance res and Donations, Subsidies and D \$32,870	as mainly due to higher than projected year-to-date General Fund appropriations of \$44.2M, along with \$31.9M in Indiustrial tax exemption receipts, and a was partially offset by operating disbursements of istributions of (\$87.2M) and Incentive Payments of \$28,327
Puerto Rico Convention Center District Authority ("CCDA") CCDA Cash Inflow CCDA Cash Outflow	Intergovernmental Receipts of \$4 higher than expected operating r favorable timing of \$1.0M for un (\$93.3M), which includes Incentiv (\$32.9M).	14.7M, led by favorable timing in C eceipts of \$77.1M, which includes used Capex. This positive variance res and Donations, Subsidies and D \$32,870 (37,793)	General Fund appropriations of \$44.2M, along with \$31.9M in Indiustrial tax exemption receipts, and a was partially offset by operating disbursements of isistributions of (\$87.2M) and Incentive Payments of \$28,327
Puerto Rico Convention Center District Authority ("CCDA") CCDA Cash Inflow	Intergovernmental Receipts of \$4 higher than expected operating r favorable timing of \$1.0M for un (\$93.3M), which includes Incentiv (\$32.9M). \$61,197 (68,997) (\$7,800)	14.7M, led by favorable timing in Ceceipts of \$77.1M, which includes used Capex. This positive variance res and Donations, Subsidies and D \$32,870 (37,793) (\$4,922)	General Fund appropriations of \$44.2M, along with \$31.9M in Indiustrial tax exemption receipts, and a was partially offset by operating disbursements of isistributions of (\$87.2M) and Incentive Payments of \$28,327 (31,205)
Puerto Rico Convention Center District Authority ("CCDA") CCDA Cash Inflow CCDA Cash Outflow CCDA Net Cash flow	Intergovernmental Receipts of \$4 higher than expected operating r favorable timing of \$1.0M for un (\$93.3M), which includes Incentiv (\$32.9M). \$61,197 (\$68,997) (\$7,800) The net cash flow variance is unfa anticipated operating disburseme expenses, and an additional perm Additionally, there were (\$8.2M) in Capital expenditures, partially offset by favorable total	14.7M, led by favorable timing in Ceceipts of \$77.1M, which includes used Capex. This positive variance res and Donations, Subsidies and Donations	Seneral Fund appropriations of \$44.2M, along with \$31.9M in Indiustrial tax exemption receipts, and a was partially offset by operating disbursements of istributions of (\$87.2M) and Incentive Payments of \$28,327 (31,205) d to the Liquidity Plan, primarily due to higher than \$16.7M) in Purchased Services due to unbudgeted payments of (\$3.4M) related to prior year expenses spenses that were not included in the projections, overnment receipts of (\$1.2M). The decrease was includes \$17.0M and \$7.4M from the PR Coliseum
Puerto Rico Convention Center District Authority ("CCDA") CCDA Cash Inflow CCDA Cash Outflow	Intergovernmental Receipts of \$4 higher than expected operating r favorable timing of \$1.0M for (\$93.3M), which includes Incentive (\$93.9M). \$61,197 (68.997) (\$7,800) The net cash flow variance is unfanticipated operating disburseme expenses, and an additional perm Additionally, there were (\$8.2M) (\$2.1M) in Capital expenditure), partially offset by favorable total and PR Convention Center open.	14.7M, led by favorable timing in Ceceipts of \$77.1M, which includes used Capex. This positive variance res and Donations, Subsidies and Donations	Seneral Fund appropriations of \$44.2M, along with \$31.9M in Indiustrial tax exemption receipts, and a was partially offset by operating disbursements of istributions of (\$87.2M) and Incentive Payments of \$28,327 (31,205) (\$2,878) and to the Liquidity Plan, primarily due to higher than \$16.7M) in Purchased Services due to unbudgeted payments of (\$3.4M) related to prior year expenses that were not included in the projections, overnment receipts of (\$1.2M). The decrease was includes \$17.0M and \$7.4M from the PR Coliseum
Puerto Rico Convention Center District Authority ("CCDA") CCDA Cash Inflow CCDA Cash Outflow CCDA Net Cash flow CCDA Commentary:	Intergovernmental Receipts of \$4 higher than expected operating r favorable timing of \$1.0M for un (\$93.3M), which includes Incentive (\$93.9M). \$61,197 (68,997) (7,800) The net cash flow variance is unfanticipated operating disburseme expenses, and an additional perm Additionally, there were (\$8.2M) (\$2.1M) in Capital expenditures, partially offset by favorable total and PR Convention Center operatransfers of \$0.5M offset the decrease.	44.7M, led by favorable timing in Ceceipts of \$77.1M, which includes used Capex. This positive variance res and Donations, Subsidies and Iower than projected intergrate receipts amounting to \$26.3M. This ating receipts, respectively. Aditio ease.	Seneral Fund appropriations of \$44.2M, along with \$31.9M in Indiustrial tax exemption receipts, and a was partially offset by operating disbursements of istributions of (\$87.2M) and Incentive Payments of \$28,327 (31,205) (\$2,878) In to the Liquidity Plan, primarily due to higher than \$16.7M) in Purchased Services due to unbudgeted payments of (\$3.4M) related to prior year expenses. penses that were not included in the projections, overnment receipts of (\$1.2M). The decrease was includes \$17.0M and \$7.4M from the PR Coliseum nally, a total of \$3.0M in Other receipts and net
Puerto Rico Convention Center District Authority ("CCDA") CCDA Cash Inflow CCDA Cash Outflow CCDA Net Cash flow CCDA Commentary: Puerto Rico Administration for the Development of Agricultural Enterprises ("ADEA")	Intergovernmental Receipts of \$4 higher than expected operating r favorable timing of \$1.0M for un (\$93.3M), which includes Incentiv (\$32.9M). \$61,197 (68,997) (\$7,800) The net cash flow variance is unfa anticipated operating disburseme expenses, and an additional perm Additionally, there were (\$8.2M) (\$2.1M) in Capital expenditures, partially offset by favorable total and PR Convention Center operatransfers of \$0.5M offset the decr	44.7M, led by favorable timing in C eceipts of \$77.1M, which includes used Capex. This positive variance was and Donations, Subsidies and D \$32,870 (37,793) (\$4,922) avorable by (\$2.9M) when compare ents of (\$21.4M), which includes (\$1.4M) union to the compare of the companies of the companie	Seneral Fund appropriations of \$44.2M, along with \$31.9M in Indiustrial tax exemption receipts, and a was partially offset by operating disbursements of istributions of (\$87.2M) and Incentive Payments of \$28,327 (31,205) (\$2,878) and to the Liquidity Plan, primarily due to higher than \$16.7M) in Purchased Services due to unbudgeted payments of (\$3.4M) related to prior year expenses. genese that were not included in the projections, overnment receipts of (\$1.2M). The decrease was includes \$17.0M and \$7.4M from the PR Coliseum nally, a total of \$3.0M in Other receipts and net

ADEA Commentary:

The unfavorable net cash flow variance of (\$19.7M) when compared to the Liquidity Plan was primarily due to higher than projected operating disbursements of (\$20.1M), particularly due to increase coffee prices, which also includes a permanent variance of (\$12.0M) for incentive payments to farmers due to Hurricane Ernesto during October 2024, and Payroll and related costs of (\$9.7M). Additionally, lower than expected GF appropriations of (\$5.7M) contributed to the variance. This was partially offset by higher than projected operating receipts of \$1M and \$5.2M in transfers from an investment account.

Automobile Accident Compensation Administration ("ACAA")			
ACAA Cash Inflow	\$76,743	\$71,749	\$4,994
ACAA Cash Outflow	(56,581)	(74,968)	18,387
ACAA Net Cash flow	\$20,162	(\$3,219)	\$23,381
ACAA Commentary:	positive variance from lower the disbursements, which includes	nan expected Claims-Related lower than projected Pay	Liquidity Plan. The increase was mainly driven by a \$8.1M d Disbursements, a favorable variance of \$5.7M in Operating roll & Related costs of \$1.7M, higher than projected Total nium collections, and a positive timing of \$4.5M from unused

Manual Comment

Manual Comment

Manual Comment

Manual Comment	
adjust formulas if quarter version is changed	

Manual Comment

Manual formulas for Qtr. (if quarter version used)

Schedule 1: Puerto Rico Ports Authority ("PORTS") - Actual Results, Month of December 2024

Primary Business Activity: The Puerto Rico Ports Authority is responsible for developing, improving, and administering all types of transportation facilities and air/sea services, as well as establishing and managing maritime collective transportation systems in, from, and to Puerto Rico.

Key Takeaways:

Dec YTD, unrestricted cash decreased by (\$2.6M), from \$211.3M to \$208.7M, mainly driven by PayGo disbursements of (\$77.6M), which includes a pension debt disbursement, Professional Services and Purchase Services (\$30.7M), (\$10.6M) in Capex, and (\$6.9M) in Facilities and Payments for Public Services. The decrease was partially offset by \$38.3M from Operating Receipts, which includes \$32.1M in Maritime receipts, and \$119M in Other Receipts, which includes \$5.1M in Federal Funds Receipts due to ARPA funds approval in August 2024 and a \$75M intergovernmental transfer for PayGo debt.

(figures in \$000's)	Actual Dec-24	Actual YTD
Operating Receipts:		
Maritime	\$4,391	\$32,124
Airports	1,011	6,034
Other	47	163
Total Operating Receipts	\$5,449	\$38,320
Other Receipts:		
Federal Funds	\$555	\$6,261
Other Receipts / GF	86,399	112,726
Total Other Receipts	\$86,954	\$118,987
Disaster-Related Receipts:		
FEMA Receipts	\$0	\$0
Other Federal Programs	-	-
Insurance Proceeds	<u>-</u>	-
Total Disaster-Related Receipts	\$0	\$0
Total Receipts	\$92,402	\$157,307
Operating Disbursements:		
Payroll and Related Costs	(\$1,922)	(\$11,377)
PayGo Charges	(75,990)	(77,559)
Materials and Supplies	(13)	(69)
Purchased Services	(379)	(15,204)
Professional Services	(701)	(15,476)
Facilities and Payments for Public Services	(21)	(6,899)
Transportation Expenses	(82)	(403)
Media Ads and Guidelines	-	(6)
Other Operating Payments	(2,859)	(3,978)
Total Operating Disbursements	(\$81,967)	(\$130,969)
Disaster-Related Disbursements:		
FEMA-Supported Projects	\$0	\$0
Other Federally Supported Projects	-	(4,479)
Insurance-Supported Projects	-	-
Unfunded Spend	<u>-</u>	-
Total Disaster-Related Disbursements	\$0	(\$4,479)
Capital Expenditures	(\$888)	(\$10,637)
Total Disbursements	(\$82,855)	(\$146,085)
Net Cash Flow	\$9,547	\$11,221
Beginning Cash Balance	\$199,195	\$211,300
Net Cash Flow, Unrestricted	9,547	11,221
Net Transfers from/(to) Restricted Account	-	(13,779)
Ending Bank Cash Balance	\$208,742	\$208,742

Schedule 2: Medical Services Administration ("ASEM") - Actual Results, Month of March 2025

Primary Business Activity: ASEM plans, organizes, operates, and administers centralized health services, provided in support of the hospital and other functions, offered to member institutions and users of the medical complex, the Puerto Rico Medical Center.

Key Takeaways

Mar YTD, cash decreased by (\$1.8M), from \$4.7M to \$2.9M mainly driven by Payroll and Related Cost of (\$90.4M), which includes (\$4.4M) of payroll regarding FY24 salaries, (\$20.9M) in Professional fees, (\$21.5) in materials and supplies, (\$17.0M) in Other operating payments related to purchases done on behalf of UHD and other medical institutions, and (\$26.8M) in all other operating disbursments. The decrease was partially offset by intergovernmental revenues of \$152.9M, \$20.7M in total operating receipts, mainly due to Physician & Medical plan third party revenues, \$0.5M in transfers from a restricted account, and \$0.6M in other income. There are ongoing risks to liquidity at ASEM primarily driven by timing/collection risk associated with large institutional repayments. They are highly dependable on contributions from the General Fund, institutional revenues, and debt repayment, which increase towards the end of the fiscal year. Additionally, cash transfers to non-operating accounts have decreased year-to-date cash balances.

(figures in \$000's)	Actual Mar-25	Actual YTD
Operating Receipts:		
Institutional Revenues	\$254	\$676
Institutional Revenues - Debt Repayment	· -	
Physician and Medical Plan Revenues	2,388	20,021
Total Operating Receipts	\$2,643	\$20,696
Operating Receipts - Intergovernmental:		
Institutional Revenues	\$9,181	\$62,775
Institutional Revenues - Debt Repayment	-	11,226
Physician and Medical Plan Revenues	1,014	5,246
General Fund Appropriations	6,392	73,698
Total Intergovernmental Receipts	\$16,586	\$152,946
Other Receipts:		
Other Income	\$61	\$599
Total Receipts	\$19,290	\$174,241
Operating Disbursements:		
Payroll and Related Costs	(\$9,174)	(\$90,372)
PayGo Charges	(163)	(4,298)
Christmas Bonus	-	(1,445)
Materials and Supplies	(2,835)	(21,463)
Professional Services	(1,898)	(20,933)
Purchased Services	(264)	(9,531)
Facilities and Payments for Public Services	(648)	(9,842)
Purchase of Equipment	(28)	(1,722)
Other Operating Payments	(1,254)	(17,041)
Total Operating Disbursements	(\$16,264)	(\$176,648)
Capital Expenditures	-	\$0
Total Disbursements, Excluding Debt	(\$16,264)	(\$176,648)
Total Net Cash Flow	\$3,026	(2,407)
Transfers (To)/From Restricted Account	(\$897)	\$541
Net Cash Flow, Unrestricted	\$2,129	(1,866)
Unrestricted Bank Cash Balance Roll-Forward:		
Beginning Cash Balance	\$724	\$4,718
Net Cash Flow	2,129	(1,866)
Ending Bank Cash Balance	\$2,853	\$2,853
		-

Schedule 3: Puerto Rico Integrated Transit Authority ("PRITA") - Actual Results, Month of March 2025

Primary Business Activity: PRITA serves as the Commonwealth's central transit authority and is tasked with operating its network of public transit buses and certain maritime vessels.

Key Takeaways:

Mar YTD, cash decreased by \$0.01M; from \$55.7M to \$55.6M. The Decrease was mainly driven by total disbursements of (\$176.8M), led by payments to HMS Ferries PR under Other operating payments of (\$63.0M) and Capital expenditures projects of (\$56.2M). The cash decrease was almost fully offset by Intergovernmental receipts of \$146.4M, which includes a \$16.8M General Fund special appropriation during November 2024 for payments to HMS Ferries. Additionally, FTA related receipts totaled \$40.2M, mainly due to FTA Capex operations, and a total of \$7.5M in Operating receipts.

(figures in \$000's)	Actual Mar-25	Actual YTD
Operating Receipts:		
Bus - Full Fare	\$180	\$1,240
Ferries - Cargo - Passenger - Other	303	6,241
Total Operating Receipts	\$483	\$7,481
Intergovernmental Receipts:		
General Fund Appropriations	\$5,515	\$111,769
Cigarette Tax	8,844	34,661
Total Intergovernmental Receipts	\$14,359	\$146,430
Other Receipts:		
FTA - Preventative Maintenance	\$3	\$10,565
FTA - Operations	-	29,665
Total Other Receipts	\$3	\$40,229
Total Receipts	\$14,845	\$194,141
Operating Disbursements:		
Payroll and Related Costs	(\$2,915)	(\$27,978)
PayGo Charges	-	-
Christmas Bonus	-	\$0
Materials and Supplies	(480)	(13,009)
Purchased Services	(530)	(5,270)
Professional Services	(665)	(10,074)
Facilities and Payments for Public Services	(201)	(1,315)
Transportation Expenses	-	-
Media Ads and Guidelines	-	-
Other Operating Payments	(7,644)	(62,966)
Total Operating Disbursements	(\$12,435)	(\$120,612)
Capital Expenditures	(\$4,558)	(\$56,155)
Total Disbursements	(\$16,993)	(\$176,767)
Net Cash Flow	(\$2,148)	\$17,374
Transfers (To)/From Restricted Account	\$0	\$0
Net Cash Flow, Unrestricted	(\$2,148)	\$17,374
Unrestricted Bank Cash Balance Roll-Forward:		
Beginning Cash Balance	\$61,455	\$55,657
Net Cash Flow	(2,148)	17,374
Intercompany Transfer In/(Out)	(\$3,660)	(\$17,384)
Ending Bank Cash Balance	\$55,647	\$55,647

Schedule 4: State Insurance Fund Corporation ("FONDO") - Actual Results, Month of June 2024

Primary Business Activity: Fondo provides workers' compensation and disability insurance to public and private employees. Fondo is the only authorized workers' compensation insurance company on the Island. Both public and private companies must obtain this security for their workforces by law.

Key Takeaways:

June YTD cash decreased by (\$350.9M), from \$771.6M to \$400.8M. The decrease was primarily due to a transfer to an investment account of (\$700.0M) for the purchase of treasury bills for operational purposes. Excluding this transfer, there would have been an increase of \$332.1M driven by higher than expected total premium collections of \$828.3M. Additional contributions include a transfer of \$17.0M from a restricted account regarding insurance and FEMA proceeds, along with lower than expected operating disbursements. Fondo provides with unlimited medical services to its insured population, causing a high degree of variability in the cost of services.

(figures in \$000's)	Actual June-24*	Actual YTD
Operating Receipts:		
Premium Collections	\$26,158	\$828,345
Total Operating Receipts	\$26,158	\$828,345
Intergovernmental Receipts:		
General Fund Appropriations	<u> </u>	\$0
Total Intergovernmental Receipts	\$0	\$0
Total Receipts	\$26,158	\$828,345
Operating Disbursements:		
Payroll and Related Costs	(\$14,276)	(\$199,713)
PayGo Charges	-	(83,107)
Contributions to other Government Entities	(4)	(46,143)
Materials and Supplies	(396)	(16,667)
Transportation Expenses	(37)	(520)
Media Ads and Guidelines	(6)	(434)
Claims-Related Disbursements	(5,039)	(63,053)
Purchase of Equipment	(14)	(674)
Purchased Services	(3,334)	(51,498)
Facilities and Payments for Public Services	(533)	(5,213)
Professional Services	(1,144)	(9,229)
Insurance Premiums Reimbursements	(110)	(1,365)
Other Operating Disbursements	(752)	(12,925)
Total Operating Disbursements	(\$25,644)	(\$490,541)
Capital Expenditures	(\$197)	(\$4,295)
Total Disbursements	(\$25,841)	(\$494,836)
Net Cash Flow	\$318	\$333,509
Unrestricted Bank Cash Balance Roll-Forward:		
Beginning Cash Balance	\$420,405	\$771,631
Net Cash Flow	\$318	\$333,509
(+/-) Checks Net Effect Issued vs. Cleared (a)	46	(1,371)
Transfers to/(from) Investment Account(s)	-	(700,000)
Transfers to/(from) Non-operating Account(s)	-	17,000
Ending Bank Cash Balance	\$420,769	\$420,769

Footnotes:

(a) FONDO reports book cash. This line item represents reconciliation to bank cash for cash flow purposes.

^{*} FONDO has been unable to provide reporting information since June 2024.

Schedule 5: Health Insurance Administration ("ASES") - Actual Results, Month of March 2025

Primary Business Activity: ASES implements, administers, and negotiates the Medicaid Health Insurance System in Puerto Rico through contracts with third party insurance underwriters to provide quality medical and hospital care to the Puerto Rico Medicaid and Platino (Medicaid + Medicare dual-eligible) populations.

Key Takeaways:

Mar YTD, cash increased by \$276.7M, from \$1,224.4M to \$1,501.1M. The increase was mainly driven by operating receipts of \$3,828.0M, specifically receipts from Federal Matching Funds and Administrative Reimbursements of \$3,450.7M, and Intergovernmental receipts of \$737.2M, which includes \$559.8M in General Fund appropriations and a special appropriation of \$106.3M during August 2024 to cover the MCO rate increase and the Platino contract payment increase. This was partially offset by total disbursements of (\$4,320.6M), which includes premium disbursements of (\$4,139.0M).

(figures in \$000's)	Actual Mar-25	Actual YTD
Operating Receipts:		
Federal Matching Funds and Administration Reimbursement	\$289,896	\$3,450,713
Prescription Drug Rebates (a)	6,184	377,220
Total Operating Receipts	\$296,081	\$3,827,934
Intergovernmental Receipts:		
General Fund Appropriations	\$62,199	\$559,803
Other Commonwealth Appropriations	-	\$106,331
Municipalities (CRIM)	7,879	71,046
Total Intergovernmental Receipts	\$70,078	\$737,180
Other Receipts:		
Employer Contributions	\$3,294	\$32,171
Total Other Receipts	\$3,294	\$32,171
Disaster-Related Receipts:		
FEMA Receipts	\$0	\$0
Other Federal Programs	-	-
Insurance Proceeds		-
Total Disaster-Related Receipts	<u>\$0</u>	\$0
Total Receipts	\$369,452	\$4,597,285
Operating Disbursements:		
MCO Premiums	(\$320,049)	(\$3,808,016)
Dual Eligible - Platino Program Premiums	(22,039)	(330,923)
PBM Administrator and HIV Program	(17,636)	(160,978)
Payroll and Related Costs	(454)	(4,431)
PayGo Contributions	-	-
Christmas Bonus	(742)	(49)
Other Operating Payments	(742)	(16,169)
Total Disbursements, Excluding Debt and CapEx	(\$360,919)	(\$4,320,568)
Net Cash Flow	\$8,533	\$276,717
Unrestricted Bank Cash Balance Roll-Forward:		
Beginning Cash Balance	\$1,492,611	\$1,224,428
Net Cash Flow	8,533	276,717
Ending Bank Cash Balance	\$1,501,144	\$1,501,144

Footnotes

(a) Prescription drug rebates include payments to ABARCA, a third party ASES subcontractor for its management of the rebate program with pharmaceutical companies.

Schedule 6: Puerto Rico Public Buildings Authority ("PBA") - Actual Results, Month of March 2025

Primary Business Activity: PBA constructs, purchases, or leases office, school, health, correctional, social welfare, and other facilities for lease to certain Commonwealth departments, component units, and instrumentalities.

Key Takeaways:

Mar YTD, operating net cash flow decreased by (\$12.2M), from \$157.0M to \$144.8M. The decrease was driven by (\$140.0M) in total disbursements, mainly due to (\$31.9M) in purchased services, (\$48.3M) in Payroll and related costs, and a (\$20.1M) Transfer to a non-operating account for the POA. This was partially offset by \$128.9M in Intergovernmental Receipts, particularly by Government Entity Rent Paid of \$113.0M, operating receipts of \$11.3M, \$5.0M in ARPA federal funds appropriations for prior-year expenses, and \$2.5M in FEMA Receipts.

A -4....l

A -4....l

(figures in \$000's)	Actual Mar-25	Actual YTD
Operating Receipts:		
Rent - Direct Invoices	\$126	\$2,925
Other Operating Income	523	8,404
Total Operating Receipts	\$648	\$11,329
Intergovernmental Receipts:		
Government Entity Rent Paid Through DTPR	\$12,040	\$112,918
Other Intergovernmental Receipts		16,006
Total Intergovernmental Receipts	\$12,040	\$128,924
Disaster-Related Receipts:		
FEMA Receipts	\$16	\$2,532
Other Federal Programs	-	5,000
Insurance Proceeds		-
Total Disaster-Related Receipts	\$16	\$7,532
Total Receipts	\$12,705	\$147,785
Operating Disbursements:		
Payroll and Related Costs	(\$5,069)	(\$48,265)
PayGo Charges	(4,047)	(20,367)
Christmas Bonus	-	-
Facilities and Payments for Public Services	(1,592)	(12,196)
Professional Services	(522)	(3,086)
Purchased Services	(1,993)	(31,882)
Other Operating Expenditures	(621)	(19,347)
Transfers to Restricted Account		-
Total Operating Disbursements	(\$13,845)	(\$135,142)
Disaster-Related Disbursements:		
FEMA Supported Projects	(\$114)	(\$3,054)
Other Federally Supported Projects	(285)	(765)
Insurance Supported Projects		(1,023)
Total Disaster-Related Disbursements	(\$399)	(\$4,841)
CapEx	\$0	\$0
Total Disbursements	(\$14,244)	(\$139,983)
Net Cash Flow	(\$1,539)	\$7,802
Unrestricted Bank Cash Balance Roll-Forward:		
Beginning Cash Balance	\$146,409	\$157,031
Non-operating Account Transfer(s)	(98)	(20,061)
Net Cash Flow, Unrestricted	(1,539)	7,802
Ending Bank Cash Balance	\$144,772	\$144,772

Schedule 7: Cardiovascular Center of Puerto Rico and the Caribbean ("Cardio") - Actual Results, Month of March 2025

Primary Business Activity: Cardio is a general acute care hospital providing specialized treatment to patients suffering from cardiovascular diseases.

Key Takeaways:

Mar YTD cash decreased (\$7.4M), from \$32.8M to \$25.4M. The decrease was driven by Purchased and Professional Services of (\$22.3M), Payroll and related costs of (\$22.0M), (\$21.6M) in Materials and Supplies, and (\$11.6M) in all other operating disbursements. The decrease was partially offset by \$66.1M in operating receipts, which includes \$62.6M in Patient collections, \$3.3M from General Fund appropriations specifically for capital expenditure projects, and \$0.7M in Other-intragovernment receipts in ARPA Funds for reimbursements of prior year expenses.

(figures in \$000's)	Actual Mar-25	Actual YTD
Operating Receipts:		
Patient Collections	\$6,230	\$62,618
Rental Receipts	88	\$1,008
Other Income	796	\$2,473
Total Operating Receipts	\$7,113	\$66,099
Intra-Government Receipts:		
GF Appropriations	\$0	\$3,264
Other Intra-Gov. Receipts	0	702
Total Other Receipts	\$0	\$3,966
Total Receipts	\$7,113	\$70,065
Operating Disbursements:		
Payroll and Related Costs	(\$2,051)	(\$21,990)
PayGo Charges	(154)	(1,272)
Purchased Services	(855)	(11,859)
Professional Services	(883)	(10,454)
Materials and Supplies	(2,661)	(21,599)
Payments For Facilities and Public Services	(330)	(8,780)
Equipment Purchases	(13)	(681)
Other Operating Payments	(44)	(463)
Total Operating Disbursements	(\$6,991)	(\$77,099)
CapEx	(\$26)	(\$399)
Total Disbursements	(\$7,017)	(\$77,498)
Total Net Cash Flow	\$96	(\$7,433)
Transfers (To)/From Restricted Account	\$0	\$0
Net Cash Flow, Unrestricted	\$96	(\$7,433)
Unrestricted Bank Cash Balance Roll-Forward:		
Beginning Cash Balance	\$25,333	\$32,863
Net Cash Flow	96	(7,433)
Ending Bank Cash Balance	\$25,430	\$25,430

Schedule 8: Puerto Rico Industrial Development Company ("PRIDCO") - Actual Results, Month of March 2025

Primary Business Activity: PRIDCO is engaged in the development and promotion of industry within Puerto Rico. It accomplishes its mission through a variety of incentives to attract businesses to expand operations within Puerto Rico, but primarily through the offering of commercial lease spaces and industrial facilities on favorable terms to qualifying enterprises.

Key Takeaways:

Mar YTD, unrestricted cash decreased by (\$7.7M), from \$37.6M to \$29.9M, mainly driven by operating disbursements of (\$24.9M), which includes (\$13.0M) in Purchased Services, and (\$5.5M) in Payroll and related costs. Additionally, a total of (\$20.0M) in non-operating disbursements related to Bondholder and PayGo liability payment plans impacted the decrease, along with (\$9.3M) in unrestricted operating net cash flow. The decrease was partially offset by Operating receipts of \$40.9M, which includes \$30.6M in trustee rental receipts and \$5.6M in non-trustee rental receipts, \$3.2M in other income related to earned interest income, and a transfer of \$2.4M from DDEC related to a Health Insurance reimbursement.

(figures in \$000's)	Actual Mar-25	Actual YTD
Operating Receipts:	40.00	A
Rental Receipts - Trustee	\$3,901	\$30,608
Rental Receipts - Non-Trustee Rental Receipts - PRIDCO	628 233	5,642 1,657
Asset Sales	99	2,976
Total Operating Receipts	\$4,860	\$40,883
ntergovernmental Receipts:		
General Funds Transfer Total Intergovernmental Receipts	\$0 \$0	\$0 \$0
Other Receipts:	ų.	70
Other Income	\$80	\$2,318
Bond and Income Deposits	28	873
Total Other Receipts	\$108	\$3,191
Disaster-Related Receipts:		(00)
FEMA Receipts Total Disaster Related Receipts		(98) (98)
Total Receipts	\$4,968	\$43,976
Operating Disbursements:	. ,	,-
Payroll and Related Costs	(\$269)	(\$5,494)
Purchased Services	(1,385)	(12,798)
Insurance Expense	- (0)	(30)
Equipment	(0)	(21)
Materials and Supplies Facilities and Payments for Public Services	(0) (223)	(45) (1,679)
Professional Services	(223)	(629)
Media and Advertisements	-	(20)
Other Operating Disbursements	(481)	(4,065)
DDEC Management Fee		(75)
Total Operating Disbursements	(\$2,358)	(\$24,855)
Disaster-Related Disbursements:	ćo	ćo
FEMA Supported Projects Other Federally Supported Projects	\$0	\$0
Insurance Supported Projects		-
Unfunded Spend	-	-
Total Disaster Related Disbursements	\$0	\$0
Non-Operating Disbursements:		
CapEx Reserve Fund	\$0	(\$11)
PRIDCO Mortgage Payments Bondholder Payments	-	(9,506)
PayGo Liability Payment Plan	(1,166)	(10,514)
Total Non-Operating Disbursements	(\$1,166)	(\$20,031)
Total Disbursements	(\$3,524)	(\$44,885)
Transfers In/(Out), Restricted	\$0	\$2,481
Operating Net Cash Flow, Total	\$1,444	\$1,571
Operating Bank Cash Balance Roll-Forward:		
Operating Beginning Bank Cash Balance	\$106,673	\$106,547
Operating Net Cash Flow, Total	1,444	1,571
Operating Ending Bank Cash Balance, Total	\$108,117 \$99	\$108,117 \$2,976
Asset Sales, (Restricted) Bond and Income Inflows/(Outflows), Net (Restricted)	28	873
FEMA, Net (Restricted)	-	(98)
Other restricted	1,194	5,526
Operating Net Cash Flow, Unrestricted	\$124	(7,707)
Unrestricted Bank Cash Balance Roll-Forward:		
Operating Beginning Bank Cash Balance, Unrestricted	\$29,784	\$37,615
Operating Net Cash Flow, Unrestricted	124	(7,707)
Operating Ending Bank Cash Balance, Unrestricted (a)	\$29,908	\$29,908
Footnotes: (a) Operating ending hask each halance (uppertricted) excludes inflame/(outflown)		

(a) Operating ending bank cash balance (unrestricted) excludes inflows/(outflows) related to sale of properties, bonds, FEMA, and other restricted accounts transactions. These funds are earmarked as non-operating reserves.

Schedule 9: Puerto Rico Housing Finance Authority ("HFA") - Actual Results, Month of March 2025

Primary Business Activity: HFA promotes the development of low-income housing and provides financing, subsidies, and incentives to help those who qualify to acquire or lease a home.

Key Takeaways:

Mar YTD, cash decreased by (\$16.0M) from \$226.6M to \$210.6M. The decrease was driven by Operating disbursements of (\$141.9M), which includes (\$118.4M) in Federal fund disbursements, (\$252.8M) in CDBG expenses, (\$91.2M) in Balance sheet disbursements, which includes (\$66.7M) in Purchase of investments, and (\$10.2M) in debt-related disbursements. The decrease was partially offset by Disaster relief receipts of \$262.0M, solely due to CDBG receipts, Federal Fund receipts of \$118.4M, mainly due to \$116.7M in HUD receipts, Balance sheet receipts of \$61.6M, \$28.4M in Operating receipts, and \$9.7M of Commonwealth appropriations.

(figures in \$000's)	Actual Mar-25	Actual YTD
Operating Receipts:		
Interest income on investment and investment contracts	\$744	\$5,907
Interest income on loans	783	6,809
Interest income on deposits placed with banks	429	6,063
Mortgage loans insurance premiums	111	1,088
Commitment, guarantee, service, and administrative fees	355	4,483
Other income	375	4,087
Total Operating Receipts	\$2,797	\$28,437
Intergovernmental Receipts:		
Commonwealth appropriations	\$666	\$9,726
Total Intergovernmental Receipts	\$666	\$9,726
Disaster Relief Receipts:		
FEMA	-	-
Other Federal Programs	-	-
CDBG	\$13,063	\$261,973
Total Disaster Relief Receipts	\$13,063	\$261,973
Federal Fund Receipts:		
HOME	\$541	\$1,682
HUD	13,054	116,681
Total Federal Fund Receipts	\$13,595	\$118,363
Total Operational Receipts	\$30,121	\$418,499
Balance Sheet Receipts:		
Principal collected on mortgage and construction loans	\$6,071	\$36,440
Proceeds from redemptions of investments	45	25,193
Total Balance Sheet Receipts	\$6,116	\$61,633
Total Receipts	\$36,237	\$480,132
Operating Disbursements:		
Payroll and Related Costs	(\$891)	(\$8,511)
Purchased Services	(\$124)	(762)
Donations, Subsidies and Distributions	(\$325)	(5,463)
Professional Services	(\$1,075)	(7,983)
Other Operating Payments	(\$273)	(829)
Federal Fund Appropriation	(\$13,595)	(118,363)
Total Operating Disbursements	(\$16,283)	(\$141,911)

COMMONWEALTH OF PUERTO RICO CONTINUED

Schedule 9: Puerto Rico Housing Finance Authority ("HFA") - Actual Results, Month of March 2025

(figures in \$000's)	Actual Mar-25	Actual YTD
Disaster Relief Disbursements:		
FEMA-supported projects	\$0	\$0
Other Federally supported projects	\$0	-
Total Disaster Relief Disbursements	\$0	\$0
Federal Fund Disbursements:		
Other Federal Funds	\$0	\$0
Federal Fund Appropriation	\$0	-
CDBG Appropriation	(\$32,695)	(252,852)
Total Federal Fund Disbursements	(\$32,695)	(252,852)
Balance Sheet Disbursements:		
Acquisition of real estate held for sale	\$0	\$0
Purchase of investments	\$0	(66,661)
Cash paid for mortgage and construction loans originated	(\$4,221)	(34,974)
Net change in deposits placed with banks	(37)	10,431
Total Balance Sheet Disbursements	(\$4,258)	(\$91,204)
Debt-Related Disbursements:		
Principal	(\$815)	(\$7,932)
Interest	(242)	(2,228)
Total Debt-Related Disbursements	(\$1,057)	(\$10,160)
Total Disbursements	(\$54,293)	(\$496,127)
Net Operational Cash Flow	\$775	\$14,615
Net Total Cash Flow	(\$18,056)	(\$15,995)
Unrestricted Bank Cash Balance Roll-Forward:		
Beginning Cash Balance	\$228,671	\$226,610
Net Operational Cash Flow	(18,056)	(15,995)
Ending Bank Cash Balance	\$210,615	\$210,615

Footnotes:

Figures for beginning and ending cash balance pertain only to the direct operating accounts for HFA, and exclude investment, third-party, escrows and balances in trusts.

Schedule 10: Tourism Company of Puerto Rico ("Tourism") - Actual Results, Month of March 2025

Primary Business Activity: Tourism's purpose is to promote the tourism industry of Puerto Rico.

Key Takeaways:

Mar YTD, cash increased by \$51.6M, from \$167.6M to \$219.2M, driven by operating receipts of \$176.8M, Other federal programs due to ARPA Funds of \$4.0M, and \$3.7M in Miscellaneous Receipts. The increase was partially offset by operating disbursements of (\$56.1M), which includes (\$9.4M) in Media Ads and Guidelines, and (\$49.5M) in appropriations to nongovermental entities (Destination Marketing Organization - DMO). Additionally, a (\$27.3M) transfer of Room Taxes to the Department of Treasury also contributed to the offset.

(figures in \$000's)	Actual Mar-25	Actual YTD
Operating Receipts:		
Slot Machines	\$7,477	\$70,921
Room Taxes	15,622	105,889
Total Operating Receipts	\$23,099	\$176,809
Intergovernmental Receipts:		
General Fund Appropriations	<u>\$0</u>	\$0
Total Intergovernmental Receipts	\$0	\$0
Other Receipts:		
Miscellaneous Receipts	\$426	\$3,747
Total Other Receipts	\$426	\$3,747
Disaster-Related Receipts:		
FEMA	\$0	\$0
Other Federal Programs	-	4,000
Insurance Proceeds	\$0	\$0
Total Disaster-Related Receipts	<u> </u>	\$4,000
Total Receipts	\$23,525	\$184,556
Waterfall Disbursements:		
Slot Machine Disbursements	\$0	\$0
Room Tax Disbursements	<u> </u>	
Total Waterfall Disbursements	\$0	\$0
Operating Disbursements:		
Payroll and Related Costs	(\$712)	(\$7,170)
PayGo Charges	(557)	(5,316)
Christmas Bonus	-	-
Appropriations to Non-Governmental Entities (DMO)	(2,500)	(49,500)
Donations, Subsidies and Distributions	-	(71)
Purchased Services	(381)	(3,960)
Professional Services	(735)	(4,956)
Media Ads and Guidelines	(703)	(9,392)
Facilities and Payments for Public Services	(134)	(774)
Materials and Supplies	(3)	(81)
Purchase of Equipment	- (0.5)	(34)
Transportation Expenses	(25)	(1,342)
Other Operating Payments	(1,896)	(23,037)
Total Operating Disbursements	(\$7,646)	(\$105,634)
Total Disbursements	(\$7,646)	(\$105,634)
Total Net Cash Flow	\$15,879	\$78,922
Transfers (To)/From Restricted Account	(\$9,101)	(\$27,303)
Net Cash Flow, Unrestricted	\$6,778	\$51,619
Unrestricted Bank Cash Balance Roll-Forward:	γυ, <i>ι ι</i> υ	731,013
Beginning Cash Balance	\$212,425	\$167,584
Net Cash Flow	6,778	51,619
Ending Bank Cash Balance	\$219,203	\$219,203
D 24		+===,=30

Schedule 14: Puerto Rico Administration for the Development of Agricultural Enterprises ("ADEA") - Actual Results, Month of February 2025

Primary Business Activity: ADEA provides services to the agricultural sector, with the goal of supporting its economic development. Services include: rural infrastructure development, providing incentives and subsidies to the industry, agricultural product market making, and other related services.

Key Takeaways:

Jan YTD, cash decreased by (\$23.1M), from \$47.4M to \$24.3M, driven by (\$121.8M) in operating disbursements, which includes a (\$12M) incentive payment to farmers due to Hurricane Ernesto during September 2024. The decrease was partially offset by Intra-government receipts within the General Fund of \$37.0M, operating receipts of \$56.6M, which includes \$47.2M in Coffee market making receipts, and \$5.2M in transfers from an investment account.

(figures in \$000's)	Actual Feb-25	Actual YTD
Operating Receipts:		
Coffee Market Making	\$5,071	\$52,270
School Cafeterias	2	12
Production and Distribution of Seeds	53	868
WIC and OPPEA Inflows	-	2,618
Other Receipts	118	6,027
Total Operating Receipts	\$5,245	\$61,795
Intergovernmental Receipts:		
GF Appropriations	\$5,137	\$42,091
Total Intergovernmental Receipts	\$5,137	\$42,091
Disaster-Related Receipts:		
FEMA Receipts	\$0	\$0
Other Federal Programs	-	-
Insurance Proceeds	-	-
Total Disaster-Related Receipts	-	0
Total Receipts	\$10,382	\$103,885
Operating Disbursements:		
Payroll and Related Costs	(\$1,444)	(\$17,780)
PayGo Charges	-	-
Christmas Bonus	1	1
Contributions to Non-Government Entities	(\$2,973)	(\$42,561)
Facilities and Payments for Public Services	-	-
Other Vendors	(371)	(3,513)
Other Operating Expenses	(2,532)	(59,504)
Corp for Rural Development/Infrastructure Disbursements	(382)	(3,647)
WIC and OPPEA		(2,538)
Total Operating Disbursements	-\$7,701	-\$129,542
Disaster-Related Disbursements:		
FEMA-Supported Projects	\$0	\$0
Other Federally Supported Projects	-	-
Insurance-Supported Projects	-	-
Unfunded Spend	 -	
Total Disaster-Related Disbursements	\$0	\$0
CapEx	\$0	\$0
Total Operating Disbursements	(\$7,701)	(\$129,542)
Net Cash Flow	\$2,681	(\$25,657)
Unrestricted Bank Cash Balance Roll-Forward:	72,001	(723,037)
Beginning Cash Balance	\$24,304	\$47,438
Net Transfers (To)/From Non-Operational Accounts	(53)	5,150
Net Cash Flow, Unrestricted	2,681	(25,657)
Ending Bank Cash Balance	\$26,932	\$26,932
Page 25		

Schedule 11: Fiscal Agency and Financial Advisory Authority ("AAFAF") - Actual Results, Month of March 2025

Primary Business Activity: AAFAF acts as fiscal agent, financial advisor, and reporting agent for the Government of Puerto Rico and certain related entities. It was established pursuant to the Puerto Rico Emergency Moratorium and Financial Rehabilitation Act.

Key Takeaways:

Mar YTD, cash increased by \$11.4M, from \$144.1M to \$155.5M, primarily driven by Intragovernmental Receipts of \$30.6M, which includes \$25.0M in General Fund Appropriations, \$3.6M in Other Receipts, Operating Receipts of \$1.6M, and \$1.0M in non-operating disbursements related to a transfer of \$4.0M of ARPA Funds for reimbursement of prior year expenses. The increase was partially offset by (\$16.0M) in Professional Services disbursements, which includes Tittle III services of (\$2.2M), (\$7.2M) in Payroll costs, (\$1.6M) in Purchased services, and (\$0.7M) in all other disbursements.

(figures in \$000's)	Actual Mar-25	Actual YTD
Operating Receipts:		
Interest income and agency fees (MOUs)	\$31	\$641
Fiscal Agency Fees	207	972
Total Operating Receipts	\$239	\$1,613
Intergovernmental Receipts:		
Appropriations - Budget	\$3,058	\$24,988
Appropriations - Title III & Restructuring	676	5,661
Appropriations - 2.5% Reserve	0	0
Total Intergovernmental Receipts	\$3,733	\$30,649
Other Receipts:		
Other Receipts	\$368	\$3,599
Total Other Receipts	\$368	\$3,599
Total Receipts	\$4,340	\$35,861
Operating Disbursements:		
Payroll and Related Costs	(\$746)	(\$7,228)
Christmas Bonus	<u> </u>	-
Donations, Subsidies, and Incentives	-	-
Materials and Supplies	(4)	(18)
Purchased Services	(76)	(1,588)
Professional Services - Budget	(649)	(13,850)
Professional Services - Title III	(25)	(2,190)
Facilities and Payments for Public Services	(48)	(431)
Equipment Purchases	-	(131)
Transportation Expenses	(0)	(18)
Other Operating Payments	(5)	(52)
Total Operating Disbursements	(\$1,552)	(\$25,505)
СарЕх	\$0	\$0
Total Disbursements	(\$1,552)	(\$25,505)
Net Cash Flow	\$2,788	\$10,356
Budget Reserve	\$0	\$0
Transfers in/(out)	-	-
Unrestricted Bank Cash Balance Roll-Forward:		
Beginning Cash Balance	\$152,750	\$144,134
Net Cash Flow	2,788	10,356
Non-operating activities	14	1,062
Ending Bank Cash Balance	\$155,552	\$155,552

Schedule 12: Department of Economic Development and Commerce ("DDEC") - Actual Results, Month of March 2025

Primary Business Activity: DDEC serves as the umbrella agency for key economic development entities in Puerto Rico. It leads efforts to drive competitiveness through structural reforms, promoting private sector investment, and job growth in critical sectors.

Key Takeaways:

Mar YTD, unrestricted cash increased by \$34.9M, from \$124.6M to \$159.5M. The increase consists of Intergovernmental receipts of \$178.3M, which includes \$119.7M from federal grants and a \$35.0M General Fund special appropriation in October 2024 for the Prevention of Dengue health emergency, and operating receipts of \$93.8M. This increase was partially offset by operating disbursements of (\$241.5M), which includes Donations, subsidies and distributions of (\$152.8M), and incentive payments of (\$44.1M).

(figures in \$000's)	Actual Mar-25	Actual YTD
Operating Receipts:		
Rental Receipts	\$1,078	\$10,837
Bond Deposit	\$0	, \$5
OGPe\Exemption Applications Receipts	\$0	\$955
Management Fee	-	76
Industrial Tax Exemption	3,238 742	37,345 44,619
Other Receipts Total Operating Receipts	\$5,057	\$93,836
Intergovernmental Receipts:		
General Fund	\$27,315	\$62,284
Federal Grants	10,072	119,681
RUMS Incentives	(23,135)	(22,166)
Act. 60	(5)	18,536
Pass through	<u></u>	-
Total Intergovernmental Receipts	\$14,247	\$178,334
Total Receipts	\$19,305	\$272,171
Operating Disbursements:	(¢2.700)	(¢20,000)
Payroll & Related Costs	(\$2,789)	(\$28,988)
PayGo Charge Incentive Payments	(521) (8,998)	(2,661) (44,083)
Facilities and Payments for Public Services	(363)	(2,710)
Purchased Services	(1,682)	(19,163)
Donations, Subsidies and Distributions	(11,240)	(152,804)
Transportation Expenses	(8)	(114)
Professional Services	(26)	(3,547)
Materials and Supplies	(17)	(115)
Media Ads and Guidelines	(56)	(1,403)
Equipment Purchases	(35)	(229)
RUMS Expenses	21,170	19,850
Other Operating Payments	(59)	(5,516)
Total Operating Disbursements	(\$4,626)	(\$241,482)
Transfer to/from Restricted Accounts	-	<u>-</u>
Total Disbursements	(\$4,626)	(\$241,482)
Operating Net Cash Flow, Total	\$14,679	\$30,689
Operating Bank Cash Balance Roll-Forward: Beginning Cash Balance	\$325,027	\$309,017
Net Cash Flow	14,679	30,689
Operating Ending Bank Cash Balance, Total	\$339,706	\$339,706
	 -	
RUMS, Net (Restricted)	(1,965)	(2,316)
Federal Grants (Restricted)	10,072	119,681
Incentive Payments (Restricted)	(8,998)	(44,083)
Donations, Subsidies and Distributions (Restricted)	(11,240)	(152,804)
Bond and Income Deposits (Restricted)	-	5
Act 60 Incentives (Restricted)	(5)	18,536
Others Restricted Accounts	22,265	56,753
Operating Net Cash Flow, Unrestricted	\$4,549	\$34,917
Unrestricted Bank Cash Balance Roll-Forward:	¢ 454.007 ¢	124 (20
Operating Beginning Bank Cash Balance, Unrestricted	\$ 154,997 \$	•
Operating Net Cash Flow, Unrestricted	4,549	34,917
Operating Ending Bank Cash Balance, Unrestricted	\$159,546	\$159,546

Primary Business Activity: CCDA develops, manages, and oversees the Puerto Rico Convention Center, the Coliseo de Puerto Rico José Miguel Agrelot, Bahía Urbana, and other adjacent hospitality, commercial, and residential developments.

Key Takeaways:

Mar YTD, cash decreased by (\$7.8M), from \$45.9M to \$38.1M. The decrease was driven by (\$59.2M) in operating disbursements, which includes (\$47.7M) in Purchased services, (\$8.2M) in disaster related disbursements, and (\$2.1M) in capital expenditures. The decrease was partially offset by \$53.8M in total receipts, mainly due to \$33.2M in PR Coliseum receipts, Disaster related receipts of \$6.5M, other receipts of \$0.9M, and \$0.5M in net transfers to/from non-operating accounts. There are no liquidity concerns forecasted for CCDA.

Disaster-Related Disbursements:FEMA-supported projects\$0Other Federally supported projects(103)Total Disaster-Related Disbursements(\$103)	\$3,266 33,175 17,376 \$53,817 \$0 0 0 \$0 \$86 6,395 \$6,481
PR Coliseum 4,319 PR Convention Center 2,070 Total Operating Receipts \$6,487 Intergovernmental Receipts: General Fund Contributions \$0 PRTC Room Tax Transfers (Law 272) 0 Tax Increment Financing (Law 157-2014) 0 Total Intergovernmental Receipts \$0 Disaster-Related Receipts \$0 Other Federal Programs 0 Total Disaster-Related Receipts \$0 Other Federal Programs 0 Total Obisaster-Related Receipts \$0 Other Receipts \$2 Total Other Receipts \$2 Total Other Receipts \$2 Total Receipts \$5 Operating Disbursements: (\$79) Purchased Services (4,097) Purchased Services (4,097) Professional Services (32) Facilities and Payments for Public Services (455) Media Ads and Guidelines - Other Operating Payments (0) Operating Disbursements: (\$4,664)	33,175 17,376 \$53,817 \$0 0 0 \$0 \$86 6,395 \$6,481
PR Convention Center 2,070 Total Operating Receipts \$6,487 Intergovernmental Receipts: \$6,487 General Fund Contributions \$0 PRTC Room Tax Transfers (Law 272) 0 Tax Increment Financing (Law 157-2014) 0 Total Intergovernmental Receipts \$0 Disaster-Related Receipts \$0 Other Federal Programs 0 Other Federal Programs 0 Other Receipts \$0 Other Receipts \$0 Other Receipts \$2 Total Other Receipts \$2 Total Receipts \$6,489 Operating Disbursements: \$6,489 Operating Disbursements: \$6,489 Operating Disbursements of Public Services \$6,499 Professional Services \$(4,097) Professional Services \$(4,097) Professional Services \$(455) Media Ads and Guidelines - Other Operating Payments \$(0) Operating Disbursements \$(54,664) \$(Disaster-Related Di	\$53,817 \$0 0 0 \$0 \$0 \$86 6,395 \$6,481
Total Operating Receipts\$6,487Intergovernmental Receipts:\$0General Fund Contributions\$0PRTC Room Tax Transfers (Law 272)0Tax Increment Financing (Law 157-2014)0Total Intergovernmental Receipts\$0Disaster-Related Receipts:FEMA Receipts\$0Other Federal Programs0Total Disaster-Related Receipts\$0Other Receipts:\$0Other Receipts\$2Total Other Receipts\$2Total Receipts\$6,489Operating Disbursements:\$6,489Purchased Services\$(4,097)Professional Services\$(4,097)Professional Services\$(32)Facilities and Payments for Public Services\$(455)Media Ads and Guidelines-Other Operating Payments\$0Operating Disbursements\$(54,664)Cibiaster-Related Disbursements\$0Cibiaster-Related Disbursements:\$0FEMA-supported projects\$0Other Federally supported projects\$0Other Federally supported projects\$0Other Federally supported projects\$(5103)	\$53,817 \$0 0 0 \$0 \$86 6,395 \$6,481
Intergovernmental Receipts:General Fund Contributions\$0PRTC Room Tax Transfers (Law 272)0Tax Increment Financing (Law 157-2014)0Total Intergovernmental Receipts\$0Disaster-Related Receipts:FEMA Receipts\$0Other Federal Programs0Total Disaster-Related Receipts\$0Other Receipts\$2Other Receipts\$2Total Other Receipts\$2Total Other Receipts\$6,489Operating Disbursements:Payroll and Related Costs(\$79)Purchased Services(4,097)Professional Services(455)Media Ads and Guidelines-Other Operating Payments(0)Operating Disbursements:(5)FEMA-supported projects\$0Other Federally supported projects\$0Other Federally supported projects\$0Other Federally supported projects\$0Other Federally supported Disbursements\$103	\$0 0 0 \$0 \$86 6,395 \$6,481
General Fund Contributions \$0 PRTC Room Tax Transfers (Law 272) 0 Tax Increment Financing (Law 157-2014) 0 Total Intergovernmental Receipts \$0 Disaster-Related Receipts FEMA Receipts Other Federal Programs 0 Total Disaster-Related Receipts \$0 Other Receipts Other Receipts \$2 Total Other Receipts \$2 Total Receipts \$6,489 Operating Disbursements: Payroll and Related Costs (\$79) Purchased Services (4,097) Professional Services (32) Facilities and Payments for Public Services (455) Media Ads and Guidelines - Other Operating Payments (0) Operating Disbursements (\$4,664) Cisaster-Related Disbursements: \$0 FEMA-supported projects \$0 Other Federally supported projects \$0 Other Federally supported projects \$0	0 0 \$0 \$86 6,395 \$6,481 \$899
PRTC Room Tax Transfers (Law 272) 0 Tax Increment Financing (Law 157-2014) 0 Total Intergovernmental Receipts \$0 Disaster-Related Receipts \$0 Other Federal Programs 0 Total Disaster-Related Receipts \$0 Other Receipts \$0 Other Receipts \$2 Total Other Receipts \$2 Total Receipts \$6,489 Operating Disbursements: \$6,489 Operating Disbursements: \$6,489 Operating Disbursements: \$6,409 Purchased Services \$6,409 Porfessional Services \$32 Facilities and Payments for Public Services \$455 Media Ads and Guidelines - Other Operating Payments \$0 Operating Disbursements \$0 Operating Disbursements \$9 Other Federally supported projects \$0 Other Federally supported projects \$103 Othal Disaster-Related Disbursements \$50	0 0 \$0 \$86 6,395 \$6,481 \$899
Tax Increment Financing (Law 157-2014) Total Intergovernmental Receipts \$0 Disaster-Related Receipts: FEMA Receipts \$0 Other Federal Programs \$0 Other Receipts \$0 Other Receipts \$0 Other Receipts \$2 Other Receipts \$2 Total Other Receipts \$2 Total Other Receipts \$5 Operating Disbursements: Payroll and Related Costs \$(\$79) Purchased Services \$(4,097) Professional Services \$(455) Media Ads and Guidelines \$	\$0 \$86 6,395 \$6,481 \$899
Total Intergovernmental Receipts\$0Disaster-Related Receipts:FEMA Receipts\$0Other Federal Programs0Total Disaster-Related Receipts\$0Other Receipts:Other Receipts\$2Total Other Receipts\$2Total Receipts\$6,489Operating Disbursements:Payroll and Related Costs(\$79)Purchased Services(4,097)Professional Services(4,097)Professional Services(455)Media Ads and Guidelines-Other Operating Payments(0)Operating Disbursements(\$4,664)Disaster-Related Disbursements\$0Other Federally supported projects\$0Other Federally supported projects\$0Othal Disaster-Related Disbursements(\$103)	\$86 6,395 \$6,481 \$899
Disaster-Related ReceiptsFEMA Receipts\$0Other Federal Programs0Total Disaster-Related Receipts\$0Other ReceiptsOther Receipts\$2Total Other Receipts\$2Total Receipts\$6,489Operating Disbursements:Payroll and Related Costs(\$79)Purchased Services(4,097)Professional Services(455)Media Ads and Guidelines-Other Operating Payments(0)Operating Disbursements(\$4,664)Cisaster-Related Disbursements\$0Other Federally supported projects\$0Other Federally supported projects\$0Other Federally supported projects\$103Total Disaster-Related Disbursements(\$103)	\$86 6,395 \$6,481 \$899
FEMA Receipts\$0Other Federal Programs0Total Disaster-Related Receipts\$0Other Receipts:Other Receipts\$2Total Other Receipts\$2Total Receipts\$6,489Operating Disbursements:Payroll and Related Costs(\$79)Purchased Services(4,097)Professional Services(32)Facilities and Payments for Public Services(455)Media Ads and Guidelines-Other Operating Payments(0)Operating Disbursements(\$4,664)Disaster-Related Disbursements\$0Other Federally supported projects\$0Other Federally supported projects\$0Othal Disaster-Related Disbursements(\$103)	6,395 \$6,481 \$899
Other Federal Programs0Total Disaster-Related Receipts\$0Other Receipts:Other Receipts\$2Total Other Receipts\$2Total ReceiptsOperating Disbursements:Payroll and Related Costs(\$79)Purchased Services(4,097)Professional Services(32)Facilities and Payments for Public Services(455)Media Ads and Guidelines-Other Operating Payments(0)Operating Disbursements(\$4,664)Disaster-Related Disbursements:\$0Other Federally supported projects\$0Other Federally supported projects(103)Total Disaster-Related Disbursements(\$103)	6,395 \$6,481 \$899
Total Disaster-Related ReceiptsOther Receipts:\$2Other Receipts\$2Total Other Receipts\$2Total Receipts\$6,489Operating Disbursements: Payroll and Related Costs Purchased Services Purchased Services (4,097) Professional Services Facilities and Payments for Public Services Media Ads and Guidelines Other Operating Payments Other Operating Payments Operating Disbursements(54,664) (54,664)Disaster-Related Disbursements: FEMA-supported projects Other Federally supported projects\$0Total Disaster-Related Disbursements\$103Total Disaster-Related Disbursements\$103	\$6,481 \$899
Other Receipts:Other Receipts\$2Total Other Receipts\$2Total ReceiptsOperating Disbursements:Payroll and Related Costs(\$79)Purchased Services(4,097)Professional Services(32)Facilities and Payments for Public Services(455)Media Ads and Guidelines-Other Operating Payments(0)Operating Disbursements(\$4,664)Disaster-Related Disbursements\$0Other Federally supported projects\$0Other Federally supported projects(103)Total Disaster-Related Disbursements(\$103)	\$899
Other Receipts\$2Total Other Receipts\$2Total ReceiptsOperating Disbursements:Payroll and Related Costs(\$79)Purchased Services(\$4,097)Professional Services(32)Facilities and Payments for Public Services(455)Media Ads and Guidelines-Other Operating Payments(0)Operating Disbursements(\$4,664)Disaster-Related Disbursements:\$0Other Federally supported projects\$0Other Federally supported projects(\$103)Total Disaster-Related Disbursements(\$103)	
Total Other Receipts \$2 Total Receipts \$6,489 Operating Disbursements: Payroll and Related Costs (\$79) Purchased Services (4,097) Professional Services (32) Facilities and Payments for Public Services (455) Media Ads and Guidelines - Other Operating Payments (0) Operating Disbursements (\$4,664) (Disaster-Related Disbursements: FEMA-supported projects \$0 Other Federally supported projects (103) Total Disaster-Related Disbursements (\$103)	
Total Receipts\$6,489Operating Disbursements:ServicesPayroll and Related Costs(\$79)Purchased Services(4,097)Professional Services(32)Facilities and Payments for Public Services(455)Media Ads and Guidelines-Other Operating Payments(0)Operating Disbursements(\$4,664)Disaster-Related Disbursements:\$0Other Federally supported projects\$0Other Federally supported projects(\$103)Total Disaster-Related Disbursements(\$103)	
Operating Disbursements:Payroll and Related Costs(\$79)Purchased Services(4,097)Professional Services(32)Facilities and Payments for Public Services(455)Media Ads and Guidelines-Other Operating Payments(0)Operating Disbursements(\$4,664)Disaster-Related Disbursements:\$0Other Federally supported projects\$0Other Federally supported Disbursements(\$103)Total Disaster-Related Disbursements(\$103)	\$899
Payroll and Related Costs (\$79) Purchased Services (4,097) Professional Services (32) Facilities and Payments for Public Services (455) Media Ads and Guidelines - Other Operating Payments (0) Operating Disbursements (\$4,664) (Disaster-Related Disbursements: FEMA-supported projects \$0 Other Federally supported projects (103) Total Disaster-Related Disbursements (\$103)	\$61,197
Purchased Services(4,097)Professional Services(32)Facilities and Payments for Public Services(455)Media Ads and Guidelines-Other Operating Payments(0)Operating Disbursements(\$4,664)Disaster-Related Disbursements:FEMA-supported projects\$0Other Federally supported projects(103)Total Disaster-Related Disbursements(\$103)	
Professional Services (32) Facilities and Payments for Public Services (455) Media Ads and Guidelines - Other Operating Payments (0) Operating Disbursements (\$4,664) (Disaster-Related Disbursements: FEMA-supported projects \$0 Other Federally supported projects (103) Total Disaster-Related Disbursements (\$103)	(\$835)
Facilities and Payments for Public Services Media Ads and Guidelines Other Operating Payments Operating Disbursements Coperating Disbursements Coperating Disbursements FEMA-supported projects Other Federally supported projects Other Federally supported projects Total Disaster-Related Disbursements (\$103)	(47,716)
Media Ads and Guidelines-Other Operating Payments(0)Operating Disbursements(\$4,664)Disaster-Related Disbursements:FEMA-supported projects\$0Other Federally supported projects(103)Total Disaster-Related Disbursements(\$103)	(793)
Other Operating Payments(0)Operating Disbursements(\$4,664)(Disaster-Related Disbursements:FEMA-supported projects\$0Other Federally supported projects(103)Total Disaster-Related Disbursements(\$103)	(6,460)
Operating Disbursements (\$4,664) (Disaster-Related Disbursements: FEMA-supported projects \$0 Other Federally supported projects (103) Total Disaster-Related Disbursements (\$103)	-
Disaster-Related Disbursements: FEMA-supported projects \$0 Other Federally supported projects (103) Total Disaster-Related Disbursements (\$103)	(3,373)
FEMA-supported projects \$0 Other Federally supported projects (103) Total Disaster-Related Disbursements (\$103)	\$59,183)
Other Federally supported projects (103) Total Disaster-Related Disbursements (\$103)	
Total Disaster-Related Disbursements (\$103)	\$0
(1)	(8,230)
Capital Expenditures (\$108)	(\$8,230)
	(\$2,137)
Total Operating Disbursements (\$4,874)	\$69,550)
Non-operating Cash Flow (Transfer In) (a) 6,274	43,533
Non-operating Cash Flow (Transfer Out) (a) (6,249)	(42,980)
Total Non-operating Disbursements \$25	\$552
Net Cash Flow \$1,639	(\$7,800)
Unrestricted Bank Cash Balance Roll-Forward:	
Beginning Cash Balance \$36,477	
Net Cash Flow 1,639	\$45,917
Ending Bank Cash Balance \$38,116	

Schedule 15: Puerto Rico Automobile Accident Compensation Administration ("ACAA") - Actual Results, Month of March 2025

Primary Business Activity: ACAA administers insurance for health services and compensation to benefit victims of car accidents and their dependents. ACAA pays for medical-hospital services offered by third party providers and compensates victims and dependents of deceased victims who were involved in an accident.

Key Takeaways:

Mar YTD cash has increased by \$20.1M, from \$25.1 to \$45.2M. The positive impact was led by \$76.7M in Operating receipts, mainly due to Premium collections of \$72.5M. The increase was partially offset by Total Operating disbursements of (\$56.0M), which includes (\$19.7M) of Claims-Related Disbursements, (\$17.4M) of Payroll and Related Costs, and (\$9.2M) in PayGo contributions. ACAA does not reflect any current liquidity concerns, as Premium Collections have historically exceed Total Disbursements.

(figures in \$000's)	Actual Mar-25	Actual YTD
Operating Receipts:		
Premium Collections	\$9,746	\$72,533
Recoveries	\$306	\$2,807
Other Receipts	\$114	\$1,403
Total Operating Receipts	\$10,166	\$76,743
Intergovernmental Receipts:		
GF Appropriations	\$0	\$0
Total Intergovernmental Receipts	\$0	\$0
Total Receipts	\$10,166	\$76,743
Operating Disbursements:		
Payroll & Related Costs	(\$1,889)	(\$17,399)
PayGo Contributions	(\$1,151)	(\$9,119)
Christmas Bonus	\$0	\$0
Claims-Related Disbursements	(\$3,089)	(\$19,664)
Contributions to other Gov't Entities	(\$48)	(\$2,219)
Law 3 Disbursements	\$0	\$0
Material and Supplies	(\$80)	(\$176)
Transportation Expenses	(\$125)	(\$133)
Media Ads and Guidelines	(\$3)	(\$88)
Purchase of Equipment	(\$70)	(\$758)
Purchased Services	(\$234)	(\$2,977)
Facilities and Payments for Public Services	(\$21)	(\$686)
Professional Services	(\$244)	(\$1,927)
Other Operating Expenses	(\$821)	(\$870)
	\$0	\$0
Capital Expenditures	(\$567)	(\$567)
Transfer to Investment Account	\$0	\$0
Total Disbursements	(\$8,341)	(\$56,581)
Net Cash Flow	\$1,825	\$20,162
Unrestricted Bank Cash Balance Roll-Forward:		
Beginning Cash Balance	\$43,408	\$25,070
Net Cash Flow, Unrestricted	1,825	20,162
Ending Bank Cash Balance	\$45,232	\$45,232

APPENDIX A: RECONCILIATION BETWEEN HACIENDA/OCFO BANK REPORTED BALANCES AND THE FIGURES IN THIS REPORT

- 12 of the 15 Component Units provided cash flow data for the Month of March 2025

Millions of US Dollars

	Variance due to:						
Agency ID	COMPONENT UNIT	Bank Balances 03/31/2025 ^(a)	Cash Flow Balance 03/31/2025 (b)	Variance	Other ^(c)	Non-operational Accounts	Comments
168	PUERTO RICO PORTS AUTHORITY ("PORTS")	204.6				128.6	Data for March 2025 was not received by the date of publication.
90	MEDICAL SERVICES ADMINISTRATION ("ASEM")	83.5	2.9	80.6	0.1	80.5	CU actual cash balance does not consider \$80.5 in non-operating funds such as CapEx, malpractice insurance reserve, and disaster-related funds. Remaining variance is due to timing differences of book/bank balances.
285	PUERTO RICO INTEGRATED TRANSIT AUTHORITY ("PRITA")	55.3	55.6	(0.4)	(0.4)	-	Variance is due to timing differences of book/bank balances.
70	STATE INSURANCE FUND CORPORATION ("FONDO")	1,799.4				42.9	Data for March 2025 was not received by the date of publication.
187	HEALTH INSURANCE ADMINISTRATION ("ASES")	1,501.2	1,501.1	0.0	0.0	-	Variance is due to timing differences of book/bank balances.
162	PUERTO RICO PUBLIC BUILDINGS AUTHORITY ("PBA")	265.3	144.8	120.5	-	120.5	Non-operational accounts at PBA are held in reserve for tax escrow and other restricted purposes. Remaining variance is due to timing differences in book/bank balances.
188	CARDIOVASCULAR CENTER OF PUERTO RICO AND THE CARIBBEAN ("Cardio")	43.2	25.4	17.8	7.5	10.3	Non-operational funds are reserved for CapEx and investment accounts. Remaining variance is due to timing differences of book/bank balances.
166	PUERTO RICO INDUSTRIAL DEVELOPMENT COMPANY ("PRIDCO")	122.6	29.9	92.7	12.7	80.0	Non-operational accounts include funds from sale of assets, security deposits, disaster- related proceeds, and others. Remaining variance is due to timing differences in book/bank balances.
235	HOUSING FINANCE AUTHORITY ("HFA")	473.8	210.6	263.2	0.3	262.9	Non-operational includes accounts at Banco Popular Trust Division and Economic Development Bank. Remaining balance is due to timing differences in book/bank balances.
180	PUERTO RICO TOURISM COMPANY ("TOURISM")	242.6	219.2	23.4	(35.3)	58.7	Funds in non-operational accounts consist of \$57.0M in Tourism subsidiary accounts not considered as operating cash, \$1.3M in debt service reserve account, and \$0.4M in ARPA funds.
295	FISCAL AGENCY AND FINANCIAL ADVISORY AUTHORITY ("AAFAF")	206.8	155.6	51.3	13.7	37.6	Non-operational accounts include \$29.3M from custody funds related to participants of the Reform 2000 plan, \$23.7M from the Coronavirus relief funds for PRIFA Project Improvements to Education Institutions, and \$14.9M in federal pass-through funds sourced from the American Rescue Plan Act (ARPA 2021).
119	DEPARTMENT OF ECONOMIC DEVELOPMENT AND COMMERCE ("DDEC")	339.0	159.5	179.5	6.3	173.2	Restricted cash: \$68.5M regarding Laws 20 and 60, \$31.9M earmarked for the Film Industry Program, \$25.0M set aside for the 21st Century Program, \$24.4M related to FEDE & RUMS, \$3.0M for COVID-related reserve, \$2.4M regarding Ports Ponce Authority, \$2.0M for customers' bails, \$1.7M for the Life Science Program, and \$1.4M of ARPA and other federal funds. Remaining variance is due to timing differences in book/bank balances.
303	CONVENTION CENTER DISTRICT AUTHORITY ("CCDA")	82.0	38.1	43.9	0.3	43.6	Non-operational accounts include funds from ticket sales that do not belong to CCDA. Remaining variance is due to timing differences in book/bank balances.
277	PUERTO RICO AGRICULTURAL DEVELOPMENT ADMINISTRATION ("ADEA")	66.6				36.2	Data for March 2025 was not received by the date of publication.
79	AUTOMOBILE ACCIDENT COMPENSATION ADMINISTRATION ("ACAA")	271.0	45.2	225.8	(3.3)	229.1	Non-operational accounts consist of investment accounts managed by a third party to maintain ACAA's claims liability reserve. Remaining variance is due to timing differences of book/bank balances.

Footnotes:

- (a) Bank balances as of 03/31/25 reported to the OCFO.
- (b) Ending cash balance reported by each Component Unit (CU) in their cash flow reports as of 03/31/25.
- (c) Include variance due to timing differences between books and bank balances. Material timing differences may be present.