Basic Financial Statements and Required Supplementary Information

June 30, 2021

(With Independent Auditors' Report Thereon)

#### BASIC FINANCIAL STATEMENTS AND REQUIRED SUPPLEMENTARY INFORMATION

#### Fiscal Year Ended June 30, 2021



#### Commonwealth of Puerto Rico

## Honorable Pedro Pierluisi Urrutia Governor

Prepared by:

Puerto Rico Department of the Treasury

Francisco Parés Alicea, CPA Secretary of the Treasury

Angel Pantoja Rodríguez, Esq. Under Secretary of the Treasury

Jeira Belén Ortíz, Esq. Assistant Secretary of Public Finance

## **Table of Contents**

	Page(s)
Independent Auditors' Report	1–6
Management's Discussion and Analysis (Unaudited)	7–21
Basic Financial Statements:	
Government-wide Financial Statements:	
Statement of Net Position	22–23
Statement of Activities	24–25
Fund Financial Statements:	
Governmental Funds:	
Balance Sheet	26
Reconciliation of the Balance Sheet of Governmental Funds to the Statement of Net Position	27
Statement of Revenue, Expenditures, and Changes in Fund Balances	28
Reconciliation of the Statement of Revenue, Expenditures, and Changes in Fund Balances of Governmental Funds to the Statement of Activities	29
Proprietary Funds:	
Statement of Net Position	30
Statement of Revenues, Expenses, and Changes in Fund Net Position	31
Statement of Cash Flows	32
Fiduciary Funds:	
Statement of Fiduciary Net Position	33
Statement of Changes in Fiduciary Net Position	34
Discretely Presented Component Units:	
Combining Statement of Net Position	35–36

## **Table of Contents**

	Page(s)
Combining Statement of Activities	37
Notes to Basic Financial Statements	38–197
Required Supplementary Information (Unaudited):	
Schedule of Changes in Total Pension Liability for Single Employer Pension Plans – TRS	198
Schedule of Changes in Total Pension Liability for Single Employer Pension Plans – JRS	199
Schedule of Changes in Total Pension Liability for a Single Employer Pension Plan – ERS	200
Schedule of Changes in Total Other Postemployment Benefits Liability and Related Ratios for Single Employer Pension Plans - TRS	201
Schedule of Changes in Total Other Postemployment Benefits Liability and Related Ratios for Single Employer Pension Plans - JRS	202
Schedule of Changes in Total Other Postemployment Benefits Liability and Related Ratios for Single Employer Pension Plans - ERS	203
Schedule of Revenue and Expenditures – Budget and Actual – Budgetary Basis – General Fund	204
Notes to Required Supplementary Information	205–208
Combining and Individual Fund Financial Statements and Schedules	
General Fund:	
General Fund	209
Schedule of Expenditures by Agency – Budget and Actual – Budgetary Basis – General Fund	210–212
Nonmajor Governmental Funds:	
Nonmajor Governmental Funds	213–215
Combining Balance Sheet	216–217
Combining Statement of Revenue, Expenditures, and Changes in Fund Balances	218–219

## **Table of Contents**

	Page(s)
Nonmajor Proprietary Funds:	
Nonmajor Proprietary Funds	220
Combining Statement of Net Position	221
Combining Statement of Revenue, Expenses, and Changes in Fund Net Position	222
Combining Statement of Cash Flows	223
Nonmajor Discretely Presented Component Units:	
Nonmajor Discretely Presented Component Units	224
Combining Statement of Net Position	225–231
Combining Statement of Activities	232



KPMG LLP American International Plaza Suite 1100 250 Muñoz Rivera Avenue San Juan, PR 00918-1819

#### **Independent Auditors' Report**

The Honorable Governor and Legislature Commonwealth of Puerto Rico: San Juan, Puerto Rico

We have audited the accompanying financial statements of the governmental activities, the aggregate discretely presented component units, the general fund, the debt service fund, the ERS special revenue fund, the COFINA special revenue fund, the COFINA debt service fund, the Puerto Rico Health Insurance Administration fund, the Puerto Rico Medical Services Administration fund, and the aggregate remaining fund information of the Commonwealth of Puerto Rico (the Commonwealth), as of and for the year ended June 30, 2021, and the related notes to the financial statements. We were also engaged to audit the accompanying financial statements of the business-type activities and the unemployment insurance fund of the Commonwealth as of and for the year ended June 30, 2021, and the related notes to the basic financial statements. The financial statements described in this paragraph collectively comprise the Commonwealth's basic financial statements as listed in the table of contents.

#### Management's Responsibility for the Financial Statements

Management is responsible for the preparation and fair presentation of these financial statements in accordance with U.S. generally accepted accounting principles; this includes the design, implementation, and maintenance of internal control relevant to the preparation and fair presentation of financial statements that are free from material misstatement, whether due to fraud or error.

#### Auditors' Responsibility

Our responsibility is to express opinions on these financial statements based on our audit. We did not audit the financial statements of the following entities and funds:

#### • Governmental Activities

- Corporation of Industries for the Blind and Mentally Retarded and Incapacitated Persons of Puerto Rico, Office of Legislative Services, Superintendence of the Capitol Building, Puerto Rico House of Representatives, Puerto Rico Senate, Puerto Rico Public Housing Administration, Puerto Rico Housing Finance Department Sales and Acquisition Fund, Puerto Rico Department of Economic Development and Commerce, and Puerto Rico Energy Bureau, which collectively represent 4.65% and 0.85% of the total assets and revenues, respectively, of the general fund.
- Puerto Rico Maritime Shipping Authority, Special Communities Perpetual Trust special revenue and debt service funds, Public Buildings Authority, University of Puerto Rico Comprehensive Cancer Center, Puerto Rico Infrastructure Financing Authority, The Children's Trust, Puerto Rico Fiscal Agency and Financial Advisory Authority, and Ponce Authority, which are non-major governmental funds that represent 26.94% and 11.24% of the total assets and revenues, respectively, of the aggregate remaining fund information.

These entities and funds collectively represent 23.96% and 2.56% of the total assets and revenues, respectively, of the governmental activities.



#### • Business-Type Activities

- Unemployment insurance fund, which is a major enterprise fund.
- Puerto Rico Health Insurance Administration fund, which is a major enterprise fund.
- Puerto Rico Medical Services Administration fund, which is a major enterprise fund.
- The Additional Lottery System, the Puerto Rico Water Pollution Control Revolving Fund, Puerto Rico Safe Drinking Water Treatment Revolving Loan Fund, the Governing Board of 9-1-1 Services, Disability Insurance Fund, Drivers' Insurance Fund, and Ponce Ports Authority, which are non-major enterprise funds that collectively represent 37.33% and 34.35% of the total assets and revenues, respectively, of the aggregate remaining fund information.

These entities and funds collectively represent 95.42% and 97.43% of the total assets and revenues, respectively, of the business-type activities.

#### Aggregate Discretely Presented Component Units

The discretely presented component units listed in note 1(c) to the basic financial statements. These entities collectively represent 68.64% and 65.36% of the total assets and revenues, respectively, of the aggregate discretely presented component units.

Those statements were audited by other auditors whose reports have been furnished to us, and our opinions, insofar as they relate to the amounts included for the entities and funds indicated above, are based solely on the reports of the other auditors.

We conducted our audit in accordance with auditing standards generally accepted in the United States of America. Those standards require that we plan and perform the audit to obtain reasonable assurance about whether the financial statements are free from material misstatement. However, because of the matter described in the "Basis of Disclaimer of Opinion on Business—Type Activities and Unemployment Insurance Fund" paragraph of our report, we were not able to obtain sufficient appropriate audit evidence to provide a basis for an audit opinion on the business—type activities and unemployment insurance fund.

An audit involves performing procedures to obtain audit evidence about the amounts and disclosures in the financial statements. The procedures selected depend on the auditors' judgment, including the assessment of the risks of material misstatement of the financial statements, whether due to fraud or error. In making those risk assessments, the auditor considers internal control relevant to the entity's preparation and fair presentation of the financial statements in order to design audit procedures that are appropriate in the circumstances, but not for the purpose of expressing an opinion on the effectiveness of the entity's internal control. Accordingly, we express no such opinion. An audit also includes evaluating the appropriateness of accounting policies used and the reasonableness of significant accounting estimates made by management, as well as evaluating the overall presentation of the financial statements.

Except as the matter described in the "Basis of Disclaimer of Opinion on Business–Type Activities and Unemployment Insurance Fund" paragraph, we believe that the audit evidence we have obtained is sufficient and appropriate to provide a basis for our audit opinions.



#### Summary of Opinions

Opinion unit	Type of opinion
Governmental activities	Unmodified
Business-type activities	Disclaimer
Aggregate discretely presented component units	Unmodified
General fund	Unmodified
Debt service fund	Unmodified
ERS special revenue fund	Unmodified
COFINA special revenue fund	Unmodified
COFINA debt service fund	Unmodified
Unemployment insurance fund	Disclaimer
Puerto Rico Health Insurance Administration fund	Unmodified
Puerto Rico Medical Services Administration fund	Unmodified
Aggregate remaining fund information	Qualified

#### Basis for Disclaimer of Opinions on Business-Type Activities and Unemployment Insurance Fund

The financial statements of the unemployment insurance fund as of June 30, 2021 were audited by other auditors, whose report thereon, dated March 31, 2023, includes a "Basis for Disclaimer of Opinion" paragraph stating that the unemployment insurance fund was unable to provide complete and accurate information associated with their determination of potential non-fraud and fraudulent overpayments within the CARES Act Unemployment Insurance Program. The unemployment insurance fund's records do not permit the auditors, nor is it practical to extend other auditing procedures, to obtain sufficient appropriate audit evidence to conclude that the receivable and payable balances and other related activity in the unemployment insurance fund were free of material misstatement. As a result of this matter, the other auditors were unable to determine whether further audit adjustments may have been necessary.

#### Disclaimer of Opinion

Because of the significance of the matter described in the Basis for Disclaimer of Opinions on Business-Type Activities and Unemployment Insurance Fund" paragraph, we have not been able to obtain sufficient appropriate audit evidence to provide a basis for an audit opinion on the financial statements of the business-type activities and unemployment insurance fund. Accordingly, we do not express an opinion on these financial statements.

#### Basis for Qualified Opinion on the Aggregate Remaining Fund Information

The collections for individuals and other organizations reported in the statement of changes in fiduciary net position for the year ended June 30, 2021, includes additions related to consigned monies in the Puerto Rico Court of Justice of approximately \$148 million. We were unable to obtain sufficient appropriate audit evidence about the accuracy of these additions because the information necessary to support them was either incomplete or unavailable. Consequently, we were unable to determine whether any adjustments to this amount were necessary.

#### **Qualified Opinion**

In our opinion, based in our audit, except for the possible effects of the matter described in the Basis for Qualified Opinions on the aggregate remaining fund information paragraph above, the financial statements referred to above present fairly, in all material respects, the respective financial position of the aggregate remaining fund information of the Commonwealth of Puerto Rico, as of June 30, 2021, and the respective



changes in financial position thereof for the year then ended in accordance with U.S. generally accepted accounting principles.

#### **Unmodified Opinions**

In our opinion, based on our audit and the reports of the other auditors, the financial statements referred to above present fairly, in all material respects, the respective financial position of the governmental activities, the aggregate discretely presented component units, the general fund, the debt service fund, the ERS special revenue fund, the COFINA special revenue fund, the COFINA debt service fund, the Puerto Rico Health Insurance Administration fund, and the Puerto Rico Medical Services Administration of the Commonwealth of Puerto Rico, as of June 30, 2021, and the respective changes in financial position and, where applicable, cash flows thereof for the year then ended in accordance with U.S. generally accepted accounting principles.

#### **Emphasis of Matters**

Approval of the Plan of Adjustment - Primary Government

As discussed in notes 2 and 3 to the basic financial statements, on May 13, 2017, the Financial Oversight and Management Board created by the Puerto Rico Oversight, Management, and Economic Stability Act (PROMESA) filed a petition for relief under Title III of PROMESA similar to bankruptcy. On January 18, 2022, the Title III Court entered an order confirming the Commonwealth's Eight Amended Plan of Adjustment (the Plan). The Plan became effective in accordance with its terms on March 15, 2022, and the Commonwealth emerged from Title III of PROMESA. Our opinions are not modified with respect to this matter.

Uncertainty about Ability to Continue as a Going Concern – Major Discretely Presented Component Units

The accompanying basic financial statements have been prepared assuming that the major discretely presented component units of the Commonwealth will continue as a going concern. As discussed in note 2(b) to the basic financial statements, the Commonwealth has stated that substantial doubt exists for the following major discretely presented component units to continue as a going concern. Management's evaluation of the events and conditions and management's plans in regard to these matters are described in note 2(b) to the basic financial statements. The basic financial statements do not include any adjustments that might result from the outcome of these uncertainties. Our opinions on the basic financial statements are not modified with respect to these matters.

#### • Government Development Bank for Puerto Rico (GDB)

The financial statements of GDB as of June 30, 2021 and for the year then ended were audited by other auditors, whose report thereon, dated January 10, 2023, included an emphasis of matter paragraph related to GDB's ability to continue as a going concern. As stated in GDB's independent auditors' report, GDB continues the process of efficiently winding down its operations and on November 29, 2018 (the Closing Date), executed the Qualifying Modification which resulted in a comprehensive financial restructuring and legal discharge of substantially all of its debts and the ensuing transfer of almost all its revenue earning assets to two newly created separate entities. With the execution of this transaction, the GDB Operating Fund will not emerge as a going concern.

#### • Puerto Rico Electric Power Authority (PREPA)

PREPA has an accumulated deficit of approximately \$9.2 billion as of June 30, 2021, does not currently have sufficient funds available to fully repay its various obligations as they come due, and has defaulted on the payment of various debt obligations. Also, on July 2, 2017, the Oversight Board, at the request of the Governor, filed a petition on behalf of PREPA for relief under Title III of PROMESA in the United States District Court for the District of Puerto Rico.



#### University of Puerto Rico (UPR)

The financial statements of UPR as of June 30, 2021, and for the year then ended were audited by other auditors, whose report thereon, dated March 31, 2022, included an emphasis of matter paragraph related to UPR's ability to continue as a going concern. As stated in UPR's independent auditors' report, UPR is highly dependent on the Commonwealth's appropriations to finance its operations.

#### Restatement of Net Position

As discussed in note 4 to the basic financial statements, the net position and fund balance of the Puerto Rico Public Housing Administration, which is a governmental entity that is reported as part of the general fund and audited by other auditors, as of July 1, 2020 has been restated to correct a misstatement. Our opinions are not modified with respect to this matter.

#### Adoption of New Accounting Standard

As discussed in Note 1(z) to the basic financial statements, the Commonwealth adopted Government Accounting Standards Board (GASB) Statement No. 84, *Fiduciary Activities*. Our opinions are not modified with respect to this matter.

#### **Other Matters**

#### Required Supplementary Information

U.S. generally accepted accounting principles require that the management's discussion and analysis on pages 7–21; the schedules of changes in the total pension liability and related ratios for single-employer pension plans on pages 198 through 200; the schedule of changes in total other postemployment benefits liability and related ratios for single-employer pension plans on pages 201 through 203; and the schedule of revenue and expenditures – budget and actual—budgetary basis – general fund on page 204, be presented to supplement the basic financial statements. Such information, although not a part of the basic financial statements, is required by the Governmental Accounting Standards Board who considers it to be an essential part of financial reporting for placing the basic financial statements in an appropriate operational, economic, or historical context. We were unable to apply certain limited procedures to the management's discussion and analysis in accordance with auditing standards generally accepted in the United States of America, due to the matters described in the "Basis for Disclaimer of Opinions on Business-Type Activities and Unemployment Insurance Fund" paragraph. We do not express an opinion or provide any assurance on the information because the limited procedures do not provide us with sufficient evidence to express an opinion or provide any assurance.

We and the other auditors have applied certain limited procedures to the schedules of changes in the net pension liability and related ratios for single-employer pension plans; the schedules of changes in total other postemployment benefits liability and related ratios for single-employer pension plans; and the schedule of revenue and expenditures – budget and actual – budgetary basis – general fund, in accordance with auditing standards generally accepted in the United States of America, which consisted of inquiries of management about the methods of preparing the information and comparing the information for consistency with management's responses to our inquiries, the basic financial statements, and other knowledge we obtained during our audit of the basic financial statements. We do not express an opinion or provide any assurance on the information because the limited procedures do not provide us with sufficient evidence to express an opinion or provide any assurance.



#### Supplementary and Other Information

Our audit was conducted for the purpose of forming opinions on the financial statements that collectively comprise the Commonwealth's basic financial statements. The combining and individual fund financial statements and schedules listed in the accompanying table of contents are presented for purposes of additional analysis and are not a required part of the basic financial statements.

The combining and individual fund financial statements and schedules are the responsibility of management and were derived from and relate directly to the underlying accounting and other records used to prepare the basic financial statements. Such information has been subjected to the auditing procedures applied in the audit of the basic financial statements and certain additional procedures, including comparing and reconciling such information directly to the underlying accounting and other records used to prepare the basic financial statements or to the basic financial statements themselves, and other additional procedures in accordance with auditing standards generally accepted in the United States of America. In our opinion, except for the effect on the supplementary information of the matters described above in the "Basis for Disclaimer of Opinions on Business-Type Activities and Unemployment Insurance Fund" paragraph, the combining and individual fund financial statements and schedules are fairly stated, in all material respects, in relation to the basic financial statements as a whole.

KPMG LLP

San Juan, Puerto Rico June 9, 2023

Stamp No. E519888 of the Puerto Rico Society of Certified Public Accountants was affixed to the record copy of this report.

Management's Discussion and Analysis (Unaudited)

June 30, 2021

This management's discussion and analysis section (MD&A) provides a narrative overview and analysis of the financial activities of the Commonwealth of Puerto Rico (the Commonwealth) for the fiscal year ended June 30, 2021. The MD&A is intended to serve as an introduction to the Commonwealth basic financial statements, which have the following components: (1) Government-wide financial statements, (2) fund financial statements, and (3) notes to the basic financial statements. The MD&A is designed to (a) assist the reader in focusing on significant matters, (b) provide an overview of the Commonwealth's financial activities, (c) present an overview of results for the General Fund on a budgetary basis, and (d) highlight individual fund matters. The following presentation is by necessity highly summarized, and therefore, in order to gain a thorough understanding of the Commonwealth's financial condition, the basic financial statements, notes, and required supplementary information should be reviewed in their entirety.

#### **Financial Highlights**

- The Commonwealth's Primary Government, which encompasses the Commonwealth's Governmental and Business-type Activities, reported, in the government-wide financial statements, a net deficit of approximately \$59.2 billion as of June 30, 2021, which was comprised of approximately \$32.9 billion in total assets and approximately \$8.3 billion in deferred outflows of resources, less approximately \$99.2 billion in total liabilities and approximately \$1.2 billion in deferred inflows of resources.
- The net deficit of the Commonwealth's Primary Government decreased by approximately \$1.1 billion during fiscal year 2021. The net deficit for Governmental Activities decreased by approximately \$888.5 million and the net position for Business-type Activities increased by approximately \$252.9 million during the fiscal year 2021.
- The Commonwealth's Governmental Activities had total revenue of approximately \$30.2 billion for fiscal year 2021, which was greater than total expenses of approximately \$29.9 billion. The Commonwealth's Businesstype Activities had total revenue of approximately \$10.3 billion for fiscal year 2021, which represented an increase of approximately \$4.1 billion when compared to fiscal year 2020.
- The Commonwealth's Primary Government had total expenses of approximately \$40.2 billion in fiscal year 2021, which included expenses of approximately \$10.3 billion incurred by Business-type Activities, which represented an increase of approximately \$3.4 billion when compared to total expenses incurred during fiscal year 2020 (as restated).
- For fiscal year 2021, the total excess of revenue over expenditures in the General Fund (budgetary basis) was approximately \$1.8 billion. It consisted of the difference between total actual revenue of approximately \$11.9 billion (excluding other financing sources), less total actual expenditures of approximately \$10.1 billion. The variance between the U.S. generally accepted accounting principles (U.S. GAAP) and budgetary basis deficits results from differences of accounting, entity, and perspective differences between budgetary reporting versus those established by U.S. GAAP and followed in these basic financial statements.

Notwithstanding the circumstances existing on June 30, 2021, based on subsequent events that remediated the Commonwealth's financial condition and addressed its liabilities, management does not believe there is substantial doubt about the Commonwealth's ability to continue as a going concern as of the date of these basic financial statements. For additional information regarding going concern, uncertainties, and liquidity risk, refer to Note 2 and Note 3.

#### Reporting the Commonwealth as a Whole

The Commonwealth consists of all departments, agencies, funds, functions, and public corporations that have been determined to meet the requirements for inclusion in the Commonwealth's financial reporting entity. The Commonwealth has considered all potential discretely presented component units for which it is financially accountable and other organizations for which the nature and significance of their relationship with the

Management's Discussion and Analysis (Unaudited)

June 30, 2021

Commonwealth is such that exclusion would cause the Commonwealth's basic financial statements to be misleading or incomplete. As noted above, the Commonwealth's basic financial statements consist of three components: (i) government-wide financial statements, which includes the Commonwealth's discretely presented component units, (ii) fund financial statements, and (iii) notes to the basic financial statements. The fund financial statements include governmental, proprietary, and fiduciary types of funds that will be described later in this MD&A. The notes to the basic financial statements provide explanations and/or additional detail for all of the above types of financial statements and are considered an integral part of the basic financial statements.

#### **Government-wide Financial Statements**

The government-wide financial statements provide readers a broad view of the Commonwealth's operations in a manner similar to a private-sector business. The statements provide both short and long-term information about the Commonwealth's financial position, which assists in assessing the Commonwealth's economic condition at the end of the fiscal year. These are prepared using the economic resources measurement focus and the full accrual basis of accounting. This means they follow methods that are similar to those used by most private businesses. They take into account all revenue and expenses connected with the fiscal year even if cash involved has not been received or paid.

The government-wide financial statements include two statements:

- Statement of Net Position This statement presents all of the government's assets, liabilities, and deferred outflows and inflows of resources. Net position is the difference between (a) assets and deferred outflows of resources and (b) liabilities and deferred inflows of resources. Over time, increases or decreases in the Commonwealth's net position may serve as a useful indicator of whether the financial position of the Commonwealth is improving or deteriorating.
- Statement of Activities This statement presents information showing how the Primary Government's net position changed during the most recent fiscal year. All changes in net position are reported as soon as the underlying event giving rise to the change occurs, regardless of the timing of related cash flows. Thus, revenue and expenses are reported in this statement for some items that will not result in cash flows until future fiscal periods (such as uncollected taxes and earned but unused vacation leave). This statement also presents a comparison between direct expenses and program revenue for each function of the Commonwealth.

The Commonwealth's net position is one way to measure whether the Commonwealth's financial health is improving or deteriorating, but other nonfinancial factors, such as changes in the Commonwealth tax structure, population, employment, debt levels, fiscal conditions, economic factors, access to external markets and the condition of the Commonwealth's roads, bridges, and buildings, must also be taken into account in order to assess the overall health of the Commonwealth.

In the statement of net position and the statement of activities, the operations of the Commonwealth are divided into the following activities:

- Governmental Activities Most of the Commonwealth's basic services are reported here, including
  education, health, public housing and welfare, public safety, economic development, general government,
  and interest on long-term debt. Federal grants (intergovernmental), personal and corporate income taxes,
  consumption and use taxes, business and other taxes, transfers from lottery revenues, and bond or loan
  proceeds finance most of these activities. Also included in Governmental Activities are fifteen blended
  component units, which are entities that, while legally separate from the Commonwealth, meet the blending
  criteria under GASB to be reported as part of the Primary Government.
- Business-type Activities These activities are normally intended to recover all or a significant portion of their costs through user fees and charges to external users of goods and services. These Business-type

Management's Discussion and Analysis (Unaudited)

June 30, 2021

Activities of the Commonwealth include the operations of the following major funds: the Unemployment Insurance Trust Fund, the Puerto Rico Health Insurance Administration (PRHIA), and the Puerto Rico Medical Services Administration (PRMeSA).

• Discretely Presented Component Units — Although legally separate from the Commonwealth, these discretely presented component units are important to the Commonwealth because the Commonwealth is financially accountable for them or the nature and significance of their relationship with the Commonwealth are such that their exclusion would cause the Commonwealth's basic financial statements to be misleading or incomplete. Discretely presented component units, presented in a separate column in these basic financial statements, are discretely presented principally because of the nature of the services they provide, the Commonwealth's ability to impose its will, principally through the appointment of their governing authorities, and because such discretely presented component units provide specific financial benefits to, or impose financial burdens on, the Commonwealth. The Commonwealth classifies 40 separate legal entities as discretely presented component units, as disclosed in Note 1 to the basic financial statements.

The government-wide financial statements can be found immediately following this MD&A.

#### **Governmental and Proprietary Fund Financial Statements**

Financial statements prepared at the fund level provide additional details about the Commonwealth's financial position and activities. A fund is a grouping of related accounts that is used to maintain control over resources that have been segregated for specific activities or objectives. The Commonwealth uses fund accounting to help ensure and demonstrate compliance with finance-related legal requirements. The fund financial statements focus on individual parts of the Commonwealth government, reporting the Commonwealth's operations in more detail than the government-wide financial statements. Information presented in the fund financial statements differs from the information presented in the government-wide financial statements because the perspective and basis of accounting used to prepare the fund financial statements are different from the perspective and basis of accounting used to prepare the government-wide financial statements. The Commonwealth's governmental and proprietary fund types use different perspectives and accounting basis. The funds presented in the fund financial statements are categorized as either major or nonmajor funds as required by U.S. GAAP. All the funds of the Commonwealth can be divided into the following categories:

Governmental Funds - Most of the basic services provided by the Commonwealth are financed through governmental funds. Governmental funds are used to account for essentially the same functions reported as Governmental Activities in the government-wide financial statements. However, unlike the government-wide financial statements that use the full accrual basis of accounting, the governmental funds financial statements use a modified accrual basis of accounting (also known as the current financial resources measurement focus), which focuses on near-term inflows and outflows of expendable resources. This information may be useful in evaluating the government's near-term financing requirements. These statements provide a detailed short-term view of the Commonwealth's finances and assist in determining whether there will be adequate financial resources available to meet the current needs of the Commonwealth. Since the focus of governmental funds is narrower than that of the government-wide financial statements, it is useful to compare the information presented for governmental funds with similar information presented for the Governmental Activities in the government-wide financial statements. By comparing the governmental funds financial statements to the Governmental Activities in the government-wide financial statements, readers may better understand the long-term impact of the government's near-term financing decisions. Both the governmental funds balance sheet and the governmental fund statement of revenue, expenditures, and changes in fund balances provide a reconciliation to facilitate this comparison between governmental funds and the Governmental Activities. These reconciliations are presented on the page immediately following each governmental fund financial statement.

Management's Discussion and Analysis (Unaudited)

June 30, 2021

The Commonwealth has five major governmental funds. That is, each major fund is presented in a separate column in the governmental funds balance sheet and in the governmental funds statement of revenue, expenditures, and changes in fund balances. The Commonwealth's five major governmental funds are:

- General Fund <sup>1</sup>
- Debt Service Fund
- ERS Special Revenue Fund
- COFINA Special Revenue Fund
- COFINA Debt Service Fund

The remaining nonmajor governmental funds, which consist of the Ponce Authority (PA), Public Buildings Authority (PBA), Puerto Rico Infrastructure Financing Authority (PRIFA), Puerto Rico Fiscal Agency and Financial Advisory Authority (FAFAA), Puerto Rico Maritime Shipping Authority (PRMSA), Puerto Rico System of Annuities and Pensions for Teachers (TRS), Retirement System of the Judiciary of the Commonwealth of Puerto Rico (JRS), Special Communities Perpetual Trust (SCPT), The Children's Trust, and University of Puerto Rico Comprehensive Cancer Center (UPRCCC), and the Commonwealth's capital project funds, which are grouped and presented in a single column in the governmental funds financial statements. The basic governmental funds financial statements can be found immediately following the government-wide financial statements.

Proprietary Funds – These funds are used to show activities that operate more like those of commercial enterprises. Because these funds charge fees for services provided to outside customers, including local governments, they are also known as enterprise funds. Proprietary funds provide the same type of information as the Business-type Activities in the government-wide financial statements, but in more detail. As with government-wide financial statements, proprietary funds financial statements use the full accrual basis of accounting. There is no reconciliation needed between the government-wide financial statements for Business-type Activities and the proprietary funds financial statements.

The Commonwealth has three major proprietary funds:

- Unemployment Insurance Fund
- Puerto Rico Health Insurance Administration (PRHIA)
- Puerto Rico Medical Service Administration (PRMeSA)

Other nonmajor proprietary funds consist of the Disability Insurance Fund, Drivers' Insurance Fund, the Lotteries Fund, which includes the Lottery of Puerto Rico and the Additional Lottery System, Puerto Rico Water Pollution Control Revolving Fund (PRWPCRF), Puerto Rico Safe Drinking Water Treatment Revolving Loan Fund (PRSDWTRLF), Ponce Ports Authority (PPA), and the Bureau of Emergency Services 9-1-1 which are grouped and presented in a separate column in the proprietary funds' financial statements. The basic proprietary funds financial statements can be found immediately following the governmental funds financial statements.

<sup>-</sup>

<sup>&</sup>lt;sup>1</sup> The General Fund is the primary operating fund of the Commonwealth. The financial resources received and used in the General Fund mostly includes: the General Fund budgeted resources, as approved by the Legislature of Puerto Rico (the Legislature) and as adjusted for timing and basis of accounting differences, and other financial resources outside the General Fund budget such as: federal funds, pledged funds, resources that otherwise would be accounted for in special revenue funds, and agencies with independent treasuries.

Management's Discussion and Analysis (Unaudited)

June 30, 2021

#### **Notes to Basic Financial Statements**

The notes provide additional information that is essential to a full understanding of the data provided in the government-wide and the fund financial statements. The notes to the basic financial statements can be found immediately following the major discretely presented component units' combining financial statements.

#### Required Supplementary Information/Supplementary and Other Information (Unaudited)

The basic financial statements include a section of required supplementary information and other information immediately following its notes. This section includes information of total other postemployments benefits liability schedules, total pension liability schedules, schedule of revenue and expenditures – budget and actual – budgetary basis – General Fund, supplemental schedule of expenditures by agency – budget and actual – budgetary basis – General Fund, combining schedules for nonmajor governmental funds, nonmajor proprietary funds, and nonmajor discretely presented component units.

## Overall Financial Position and Results of Operations (Government-wide financial statements)

The following is an analysis of the financial position and changes in the financial position of the Commonwealth's Governmental Activities and Business-type Activities for fiscal year 2021.

#### Net Position

Condensed financial information from the statement of net position as of June 30, 2021, and 2020 is as follows (in thousands):

		Governmen	tal Activities	Business-t	ype Activities	Primary Government		
			2020		2020		2020	
		2021	(As restated)	2020	(As restated)	2021	(As restated)	
Assets:								
Non-capital assets:								
Cash and investments	\$	19,084,680	15,394,589	1,294,955	1,537,271	20,379,635	16,931,860	
Receivables, net		3,023,090	4,503,039	1,580,239	1,891,119	4,603,329	6,394,158	
Other		97,740	102,045	19,259	19,205	116,999	121,250	
Total non-capital assets		22,205,510	19,999,673	2,894,453	3,447,595	25,099,963	23,447,268	
Capital Assets		7,674,505	7,857,826	97,682	89,058	7,772,187	7,946,884	
Total assets		29,880,015	27,857,499	2,992,135	3,536,653	32,872,150	31,394,152	
Deferred outflows of								
resources	_	8,223,404	3,620,195	111,908	49,613	8,335,312	3,669,808	
Liabilities:								
Long-term liabilities		83,898,457	77,543,117	1,798,056	2,121,044	85,696,513	79,664,161	
Other liabilities		12,992,901	12,435,432	521,211	925,662	13,514,112	13,361,094	
Total liabilities		96,891,358	89,978,549	2,319,267	3,046,706	99,210,625	93,025,255	
Deferred inflows of	_							
resources		1,190,765	1,616,394	30,648	38,380	1,221,413	1,654,774	

Management's Discussion and Analysis (Unaudited)

June 30, 2021

	Governmental Activities		Business-t	ype Activities	Primary Government		
		2020		2020	'-	2020	
	2021	(As restated)	2020	(As restated)	2021	(As restated)	
Net Position:							
Net investment in							
capital assets	2,289,747	2,566,446	73,236	65,971	2,362,983	2,632,417	
Restricted	509,961	475,448	1,162,893	908,935	1,672,854	1,384,383	
Unrestricted (deficit)	(62,778,412)	(63,159,143)	(482,001)	(473,726)	(63,260,413)	(63,632,869)	
Total net position (deficit)	\$ (59,978,704)	(60,117,249)	754,128	501,180	(59,224,576)	(59,616,069)	

Governmental entities are required by U.S. GAAP to report on their net position. The statement of net position presents the value of all of the Commonwealth's assets and deferred outflows of resources, and liabilities and deferred inflows of resources, with the difference between them reported as net position.

Net position (deficit) may serve over time as a useful indicator of a government's financial position. Total assets plus deferred outflows of resources and total liabilities plus deferred inflows of resources of the Primary Government as of June 30, 2021, amounted to approximately \$41.2 billion and \$100.4 billion, respectively, for a net deficit of approximately \$59.2 billion as of June 30, 2021, compared to a net deficit of approximately \$59.6 billion as of June 30, 2020 (as restated).

Net position (deficit) for Governmental Activities decreased by approximately \$138.5 million for fiscal year 2021, decreasing to a deficit of approximately \$60 billion as of June 30, 2021, from a deficit of approximately \$60.1 billion as of June 30, 2020 (as restated). The unrestricted deficit for Governmental Activities – that part of net position that can be used to finance day-to-day governmental operations without constraints established by debt covenants, enabling legislation, or other legal requirements – had a deficit of approximately \$62.8 billion as of June 30, 2021. The unrestricted deficit in Governmental Activities, which decreased by approximately \$380.7 million, exists primarily because of cumulative excessive operating expenses in disparity with actual revenues. This deficit can be expected to continue for as long as the Commonwealth continues to have obligations outstanding for purposes other than the acquisition of governmental capital assets. The statement of net position in Governmental Activities reflects outstanding bonds and notes amounting to approximately \$37.8 billion and total pension liability amounting to approximately \$41.6 billion as of June 30, 2021, as compared to outstanding bonds and notes amounting to approximately \$37.4 billion and net pension liability amounting to approximately \$37.4 billion and net pension liability amounting to approximately \$35.6 billion as of June 30, 2020 (as restated).

A portion of the Commonwealth's net position reflects its investment in capital assets such as land, buildings, and equipment, less any related debt used to acquire those assets. The Commonwealth uses these capital assets to provide services to its residents; consequently, these assets are not available for future spending, and except for Business-type assets, do not generate direct revenue for the Commonwealth. They do represent, however, an obligation on the part of the Commonwealth to maintain these assets into the future. Although the Commonwealth investment in its capital assets is reported net of related debt, it should be noted that the resources needed to repay this debt must be provided from other sources, since most of the capital assets themselves cannot be used to liquidate these liabilities.

The net position in Business-type Activities increased by approximately \$253 million in fiscal year 2021 when compared to fiscal year 2020 (as restated), from approximately a \$501.1 million net position as of June 30, 2020 (as restated), to approximately a \$754.1 million net position as of June 30, 2021. The principal reason for the increase in net position is related to a positive change in net position in the Unemployment Insurance Fund of approximately \$120.3 million.

Management's Discussion and Analysis (Unaudited)
June 30, 2021

## **Statements of Activities and Results of Operations**

Condensed financial information of the statements of activities for the years ended June 30, 2021, and 2020 is as follows (in thousands):

_	Governmental Activities		Business-ty	pe Activities	Primary Government		
		2020		2020		2020	
	2021	(As restated)	2021	(As restated)	2021	(As restated)	
Revenue:							
Program revenue:							
Charges for services \$	868,050	965,867	1,819,034	1,225,989	2,687,084	2,191,856	
Operating grants and contributions	16,402,111	10,503,732	8,513,320	5,030,534	24,915,431	15,534,266	
Capital grants and contributions	60,735	75,693	<u> </u>		60,735	75,693	
-	17,330,896	11,545,292	10,332,354	6,256,523	27,663,250	17,801,815	
General revenue:							
Taxes	12,407,999	9,705,164	-	_	12,407,999	9,705,164	
Revenue from global tobacco							
settlement agreement	80,577	71,669	-	_	80,577	71,669	
Revenue from component units	55,562	60,754	_	_	55,562	60,754	
Other, including earning							
(loss) on investments	340,648	405,765	12,014	28,891	352,662	434,656	
-	12,884,786	10,243,352	12,014	28,891	12,896,800	10,272,243	
Total revenue	30,215,682	21,788,644	10,344,368	6,285,414	40,560,050	28,074,058	
Expenses:							
General government	11,759,267	6,088,482	_	_	11,759,267	6,088,482	
Public safety	2,001,357	2,091,131	_	_	2,001,357	2,091,131	
Health	3,858,465	3,616,359	_	_	3,858,465	3,616,359	
Public housing and welfare	5,229,480	3,904,770	_	_	5,229,480	3,904,770	
Education	3,704,161	2,821,040	_	_	3,704,161	2,821,040	
Economic development	1,057,899	938,521	_	_	1,057,899	938,521	
Intergovernmental	221,236	150,855	_	_	221,236	150,855	
Interest and other	2,033,294	2,071,230	_	_	2,033,294	2,071,230	
Unemployment insurance	_	_	5,887,812	3,306,939	5,887,812	3,306,939	
Puerto Rico Health Insurance Administration	_	_	3,658,538	2,941,965	3,658,538	2,941,965	
Puerto Rico Medical Services Administration	_	_	184,253	179,204	184,253	179,204	
Nonmajor proprietary funds			572,795	481,383	572,795	481,383	
Total expenses	29,865,159	21,682,388	10,303,398	6,909,491	40,168,557	28,591,879	
Increase (decrease) in net							
position before transfers	350,523	106,256	40,970	(624,077)	391,493	(517,821)	
Transfers	(211,978)	(343,261)	211,978	343,261			
Change in net position	138,545	(237,005)	252,948	(280,816)	391,493	(517,821)	
Net position (deficit), beginning of year,							
as restated (note 4)	(60,117,249)	(59,880,244)	501,180	781,996	(59,616,069)	(59,098,248)	
Net position (deficit), end of year \$	(59,978,704)	(60,117,249)	754,128	501,180	(59,224,576)	(59,616,069)	

Management's Discussion and Analysis (Unaudited)

June 30, 2021

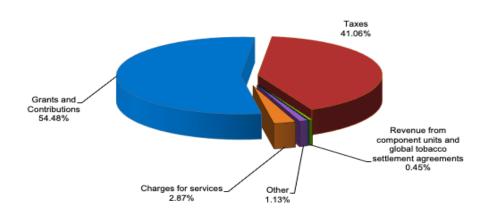
As described above, the Governmental Activities net deficit position decreased from approximately \$60.1 billion as of June 30, 2020 (as restated) to approximately \$60 billion as of June 30, 2021, a decrease of approximately \$138.5 million. The decrease in total net deficit position is mainly due to a combination of an increase in total revenue and total expenses and a decrease in transfers of approximately \$8.2 billion, \$7.4 billion, and \$131.3 million respectively. During fiscal year 2021, the Coronavirus Aid, Relief, and Economic Security Act (CARES Act) and the American Rescue Plan (ARPA) stimulus caused economic activity to start increasing, impacting the government revenues. Approximately 41.06% of the Governmental Activities' revenue came from taxes, while approximately 54.5% resulted from grants and contributions (primarily federal financial assistance). Charges for services represented approximately 2.87% of total revenue. The Governmental Activities' expenses cover a range of governmental services. The largest expenses were for general government 39.37% of total expenses, public housing, and welfare 17.51% of total expenses, education 12.40% of total expenses, interest and other 6.82% of total expenses, health 12.92% of total expenses, and public safety 6.70% of total expenses. In fiscal year 2021, Governmental Activities' expenses, which amounted to approximately \$29.1 billion, were funded by approximately \$12.9 billion in general revenue, and approximately \$17.3 billion in program revenue (comprised primarily of federal financial assistance). Also, the implementation of Act No. 66-2014, known as the "Government of the Commonwealth of Puerto Rico Special Fiscal and Operational Sustainability Act "contributed to a control in expenses in areas such as:

- Reduction in payroll and payroll related expenses.
- Freeze formula base contributions to the University of Puerto Rico, the Commonwealth's Judicial Branch, and the Municipalities.
- Reduction in education expenses, such as, a reduction in school transportation services, payroll savings on account of teacher's retirement system and no contracting to fill vacancies.
- Reduction of special appropriations.
- Elimination of certain subsidies to programs or operations of discretely presented component units.

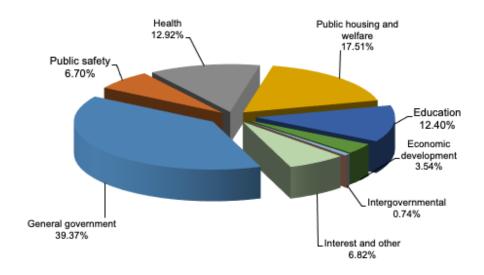
Total revenue from Governmental Activities for fiscal year 2021 increased by approximately \$8.4 billion compared to fiscal year 2020. This increase is mainly related to an increase in operating grants and contributions, and taxes of approximately \$5.9 billion and \$2.7 billion respectively.

Management's Discussion and Analysis (Unaudited)
June 30, 2021

#### **Revenues – Governmental Activities**



**Expenses – Governmental Activities** 



Management's Discussion and Analysis (Unaudited)

June 30, 2021

Business-type Activities' total net position increased by approximately \$252.9 million from the total net position as of June 30, 2021. Approximately 18% of the Business-type Activities total revenue came from charges for services, while approximately 82% resulted from grants and contributions (primarily federal financial assistance). Business-type Activities expenses cover a range of services. The largest expenses were for Unemployment Insurance and Health Insurance Administration. In fiscal year 2021, Business-type Activities' total revenue exceeded expenses by approximately \$41 million. The excess of revenue over expenses in fiscal year 2021 was increased by net transfers from other funds, mainly by the Governmental Activities, amounting to approximately \$212 million. Total expenses increased by approximately \$3.4 billion in comparison with prior year expenses, related to an increase of approximately \$2.6 billion in insurance benefits payments from the Unemployment Insurance Fund.

#### **Governmental Funds**

The governmental funds financial statements provide information on near-term inflows, outflows, and balances of expendable resources. Such information is useful in assessing the Commonwealth's financing requirements. In particular, unassigned fund balance may serve as a useful measure of a government's net resources available for spending at the end of the fiscal year. As of June 30, 2021, the Commonwealth's governmental funds, which include the General Fund, the Debt Service Fund, ERS Special Revenue Fund, the COFINA Special Revenue Fund, the COFINA Debt Service Fund, and nonmajor governmental funds, reported a combined ending fund balance of approximately \$5.6 billion. In fiscal year 2021, revenue in these governmental funds exceeded expenditures by approximately \$1.5 billion. This excess of revenues over expenditures was increased by other financing sources totaling approximately \$80.3 million in the governmental funds. For fiscal year 2021, the excess of revenue over expenditures increased by approximately \$2.5 billion when compared with the prior year, primarily as a result of an increase in income taxes, sales and use and excise tax revenue of approximately \$2.8 billion.

The General Fund is the chief operating fund of the Commonwealth. At the end of fiscal year 2021, the General Fund, which encompasses other financial resources outside the General Fund budget such as federal funds, pledged funds, special revenue funds, and agencies with independent treasuries, had a total fund balance of approximately \$10.9 billion. The fund balance of the Commonwealth's General Fund increased by approximately \$2.8 billion as a result of the fiscal year's change in financial position. An excess of revenue over expenditures of approximately \$3.1 billion, which was offset by other financing uses of approximately \$246.1 million are the main reason for the increase in the fund balance.

The Debt Service Fund is the fund in which the Commonwealth accumulates the resources for the payment of the long-term general obligations debt. The net change in fund balance of the debt service fund was an increase in deficit of approximately \$758.1 million in fiscal year 2021, and the fund deficit at the end of year increased to approximately \$4.7 billion as of June 30, 2021. Bonds and interest payable during fiscal year 2021 increased by approximately \$1.1 billion when compared with fiscal year 2020 as a result of the non-payment of general obligation bonds due during fiscal year 2021.

The ERS Special Revenue Fund is used to account for the unliquidated assets that are pending to be transferred to the Commonwealth's General Fund after the legal proceedings under the Title III of PROMESA are completed. The fund balance of the ERS Special Revenue Fund decreased by approximately \$185.7 million in fiscal year 2021, decreasing to a fund balance of approximately \$465.4 million as of June 30, 2021.

Management's Discussion and Analysis (Unaudited)

June 30, 2021

The COFINA Special Revenue Fund is used to account for and report all financial resources of the Puerto Rico Sales Tax Financing Corporation (COFINA). The fund balance of the COFINA Special Revenue Fund increased by approximately \$3.8 million in fiscal year 2021, increasing to a fund balance of approximately \$16.3 million as of June 30, 2021. The COFINA Debt Service Fund is used to account for the Commonwealth sales tax revenue being deposited in the Dedicated Sales Tax Fund for the payment of interest and principal on long-term obligations of COFINA. The fund balance of the COFINA Debt Service Fund decreased by approximately \$20.8 million during fiscal year 2021, to a fund balance of approximately \$150 million as of June 30, 2021.

#### **Proprietary Funds**

The Commonwealth's enterprise funds provide the same type of information presented in the Business-type Activities in the government-wide financial statements, but in more detail. The Unemployment Insurance Fund's total net position balance increased from approximately \$76.4 million as of June 30, 2020, to approximately \$196.7 million as of June 30, 2021, an increase of approximately \$120.3 million. Expenses from the fund for unemployment benefits increased by approximately \$2.6 billion, as compared to fiscal year 2020 due to the COVID-19 pandemic increase in unemployment benefit payments.

The PRHIA enterprise fund total net position increased from a net position of approximately \$389.9 million as of June 30, 2020 to a net position of approximately \$408.7 million as of June 30, 2021, an increase of approximately \$18.8 million mainly as a result in an increase of transfers received from the General Fund.

The PRMeSA enterprise fund net position decreased from a deficit of approximately \$748.9 million as of June 30, 2020 to a deficit of approximately \$733.4 million as of June 30, 2021, a decrease of approximately \$15.5 million.

#### **General Fund Budgetary Highlights**

The Commonwealth Constitution requires the Governor of Puerto Rico (the Governor) to submit a balanced budget that contains a plan of expenditures for the ensuing fiscal year and identifies the anticipated revenues and other resources enough to meet the proposed expenditures. The Commonwealth adopts an annual appropriations budget for its General Fund. A budgetary comparison schedule has been provided on page 212 as required supplementary information for the General Fund to demonstrate compliance with this budget. The schedule of revenue and expenditures – budget and actual – budgetary basis – General Fund presents only the information for the General Fund for which there is a legally adopted budget, as required by U.S. GAAP.

Total General Fund actual revenue on a budgetary basis for fiscal year 2021 was approximately \$11.9 billion (excluding other financing sources), representing an increase of approximately \$2.4 billion, or 25%, from original budgeted revenue and an increase of approximately \$2.6 billion or 29% from actual revenue of approximately \$9.3 billion for fiscal year 2020.

Total General Fund actual expenditures on a budgetary basis for fiscal year 2021 were approximately \$10.1 billion, representing an increase of approximately \$100.6 million or 1% from original budgeted expenses and an increase of approximately \$1.4 billion or 17% from actual expenditures of approximately \$8.7 billion for fiscal year 2020.

For fiscal year 2021, the budgeted excess of revenue over expenditures (budgetary basis) was approximately \$1.8 billion, consisting of the difference between total actual revenue of approximately \$11.9 billion and total actual expenditures of approximately \$10.1 billion. For fiscal year 2020, the excess of revenue over expenditures (budgetary basis) was approximately \$604.6 million, consisting of the difference between total actual revenue of approximately \$9.3 billion and total actual expenditures of approximately \$8.7 billion. The budgeted excess of revenue over expenditures (budgetary basis) for fiscal year 2021 increased by approximately \$1.2 billion when compared to the surplus of fiscal year 2020.

For fiscal year 2021, the total excess of revenue over expenditures in the General Fund (budgetary basis) was approximately \$1.8 billion. It consisted of the difference between actual revenue of approximately \$11.9 billion

Management's Discussion and Analysis (Unaudited)

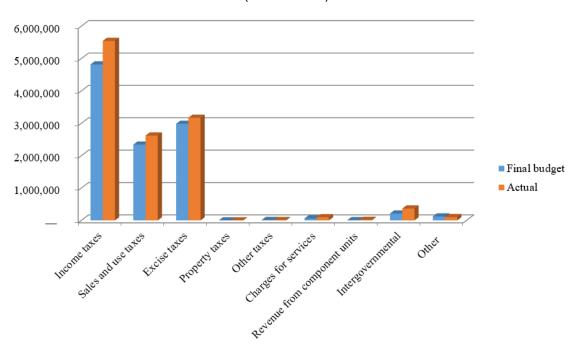
June 30, 2021

(excluding other financing sources), less of total expenditures of approximately \$10.1 billion. This surplus of approximately \$1.8 billion in the General Fund (budgetary basis) differs from the excess of revenue over expenditures in the General Fund on a modified accrual basis (U.S. GAAP) of approximately \$3.8 billion, which was offset by approximately \$246.1 million in other financing uses, principally consisting of transfers to other funds, for a resulting net increase in fund balances of approximately \$3.6 billion for the fiscal year 2021. The variance between the U.S. GAAP and budgetary basis deficiency results from differences in the basis of accounting, and perspective differences between budgetary reporting versus those established by U.S. GAAP and followed in these basic financial statements. Examples of such differences include: (i) recognition of proceeds of long-term debt issued as other financing sources, (ii) recognition of receivables (revenue) for reimbursements of expenses allocated to federal funds, (iii) the recognition of revenue and expenditures of entities with independent treasuries, (iv) expenditures incurred in nonbudgetary funds (special revenue funds, internal revenue funds, and other funds), which were not included in the General Fund Budget, and (v) timing differences in basis of accounting such as (a) the recognition of receivables on income and corporate taxes and (b) recognition of expenditure accruals. A reconciliation is presented on page 209 in the notes to required supplementary information section. The Commonwealth's ability to continue reducing the deficit will depend in part on its ability to continue raising revenues and reducing expenditures and debt obligations in the face of economic uncertainties.

The following information is presented to assist the reader in comparing the final amended budget and the actual results.

#### Actual Revenue - General Fund

Budgetary Basis
Year ended June 30, 2021
(In thousands)

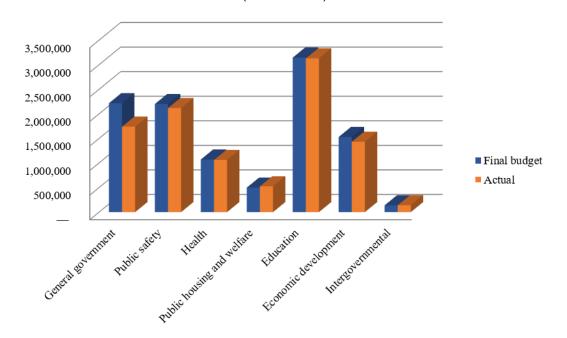


Management's Discussion and Analysis (Unaudited)

June 30, 2021

#### **Actual Expenditures – General Fund**

Budgetary Basis
Year ended June 30, 2021
(In thousands)



#### **Capital Assets and Debt Administration**

Capital Assets

The following is a summary schedule of the Primary Government's capital assets (in thousands):

		Gove	Governmental Bus		iess-type	T	otal
		act	ivities	ac	tivities	Primary Government	
			2020				2020
	_	2021	(as restated)	2021	2020	2021	(as restated)
Land	\$	981,626	986,263	36,005	36,005	1,017,631	1,022,268
Construction in progress		928,489	922,977	_	_	928,489	922,977
Buildings and building improvements, net		5,191,504	5,387,377	41,414	37,870	5,232,918	5,425,247
Equipment, furniture, fixtures, vehicles							
and software, net		203,235	190,594	20,263	15,183	223,498	205,777
Infrastructure, net	_	369,651	370,615			369,651	370,615
Total capital assets	\$	7,674,505	7,857,826	97,682	89,058	7,772,187	7,946,884

The Commonwealth's investment in capital assets for its Governmental Activities and Business-type Activities as of June 30, 2021, amounted to approximately \$14.6 billion, less accumulated depreciation and amortization of approximately \$6.8 billion, resulting in a book value of approximately \$7.8 billion. Capital assets include land,

Management's Discussion and Analysis (Unaudited)

June 30, 2021

constructions in progress, buildings, building improvements, equipment, and infrastructure. Capital assets included in the Governmental Activities column are principally owned by blended component units (e.g., PBA and PRIFA) and are primarily of value only to the Commonwealth, such as public schools, roads, and buildings used for governmental services. Depreciation and amortization expense for its Governmental Activities and Business-type Activities amounted to approximately \$311.2 million for the year ended June 30, 2021.

Other infrastructure assets, such as highways, bridges, toll road facilities, water and sewer systems, electricity production, transmission and distribution systems, and similar assets, are owned by discretely presented component units.

Additional information on the Commonwealth's capital assets can be found in Note 9 to the basic financial statements that accompany this report.

#### Debt Administration – Primary Government

The Commonwealth has incurred long-term debt financing and other obligations, including lease/purchases and contractual obligations where the Commonwealth's legal obligation to make payments is typically subject to and paid from annual appropriations made by the Legislature of Puerto Rico (the Legislature) of the Commonwealth. For example, the debts reported by most blended component units, by Business-type Activities and certain discretely presented component units are supported, directly or indirectly, by payments from resources from the Commonwealth's Governmental Activities.

As of June 30, 2021, the Primary Government's bonds and notes outstanding amounted to approximately \$38.3 billion, and the discretely presented component units' bonds and notes outstanding amounted to approximately \$21.2 billion.

General obligation bonds are backed by the full faith, credit, and taxing power of the Commonwealth. The Constitution of the Commonwealth authorizes the contracting of debts as determined by the Legislature. Nevertheless, Section 2, Article VI of the Constitution of the Commonwealth provides that direct obligations of the Commonwealth evidenced by bonds or notes and backed by the full faith, credit, and taxing power of the Commonwealth should not be issued if the amounts of the principal of and interest on such bonds and notes and on all such bonds and notes issued thereafter, which are payable in any fiscal year, together with any amount paid by the Commonwealth in the preceding fiscal year of such proposed issuance on account of bonds or notes guaranteed by the Commonwealth, exceed 15% of the average annual revenue raised under the provisions of Commonwealth legislation and deposited into the Treasury (hereinafter internal revenue) in the two fiscal years preceding the fiscal year of such proposed issuance. Section 2, Article VI of the Constitution of the Commonwealth does not limit the amount of debt that the Commonwealth may guarantee as long as the Commonwealth is in compliance with the 15% limitation at the time of issuance of such guaranteed debt. Internal revenue consists principally of income taxes, sales and use tax, property taxes, and excise taxes. The validity and priority of the Commonwealth's general obligation bonds is the subject of actual and possible litigation in the case filed under Title III of PROMESA by the Oversight Board (as defined herein) on behalf of the Commonwealth.

Certain revenue, such as federal excise taxes on offshore shipments of alcoholic beverages and tobacco products and customs duties, which are collected by the United States government and returned to the Commonwealth, and motor vehicle fuel taxes, crude oil and derivative products excise taxes and license fees, which are conditionally allocated to the Puerto Rico Highways Transportation Authority (PRHTA), a discretely presented component unit, are not included as revenues for the purpose of calculating the debt limit, although they may be available for the payment of debt service. Certain of these revenues are subject to ongoing litigation. For additional information on the current status of this litigation, refer to Note 15. In addition, the portion of sales and use tax conditionally allocated to COFINA is not included as internal revenues consistent with the legislation creating COFINA, which transfers ownership of such portion of the sales and use tax to COFINA and provides

Management's Discussion and Analysis (Unaudited)

June 30, 2021

that such portion is not "available resources" under the constitutional provisions relating to the payment of debt service. Issues related to this matter were resolved under the COFINA Plan of Adjustment.

Debt of certain discretely presented component units (other than bond anticipation notes) such as PREPA and PRASA is supported by operating revenue. However, the debt of certain blended and discretely presented component units is supported, in whole or in part, directly or indirectly, by Commonwealth appropriations or conditionally allocated taxes.

Additional information on the Commonwealth's long-term debt can be found in Note 11 to the accompanying basic financial statements.

As a direct result of the economic crisis facing the Commonwealth, Act No. 21-2016, known as the Puerto Rico Emergency Moratorium and Rehabilitation Act (as amended, the Moratorium Act) was enacted on April 6, 2016. Pursuant to the Moratorium Act, the Governor issued a series of executive orders declaring an emergency period, a debt payment moratorium, and various other measures with respect to certain obligations of the Commonwealth and several of its instrumentalities. Pursuant to these executive orders, certain Commonwealth entities have either: (i) not made debt service payments, (ii) made debt service payments with funds on deposit with the trustees of their bonds, and/or (iii) not received or transferred certain revenues. Subsequent to the filing of the Commonwealth's Title III case on May 3, 2017, such payments have not been made due to applicable provisions of PROMESA. Litigation regarding these revenues is ongoing in the Commonwealth's Title III case.

#### **Currently Known Facts**

The following is a summary description of currently known facts, decisions, and conditions that have had, or are expected to have, an impact on the Commonwealth's financial position and results of operations. For additional information and further detail, refer to Note 2, Note 3, and Note 20.

Confirmed Title III Joint Plan of Adjustment

By order dated January 18, 2022, the Title III Court confirmed the Commonwealth Plan of Adjustment restructuring approximately \$35 billion of debt and other claims against the Commonwealth of Puerto Rico, the Public Buildings Authority (PBA), and the Employee Retirement System (ERS), as well as more than \$50 billion of unfunded pension liabilities. The Plan of Adjustment went effective on March 15, 2022, saved Puerto Rico more than \$50 billion in debt service, and reduced outstanding obligations to just over \$7 billion.

#### Hurricane Fiona

On September 17, 2022, Puerto Rico was directly impacted by Hurricane Fiona leaving in its path the destruction of homes, knocking out power across the entire island and flooding many streets and roads. The Governor of Puerto Rico submitted to the Government of the United Sates a request of a declaration of major disaster and the activation of funds from the Public Assistance Program of the Federal Emergency Management Agency (FEMA).

#### **Requests for Information**

This financial report is designed to provide a general overview of the Commonwealth's finances for all of the Commonwealth's residents, taxpayers, customers, investors, and creditors. This financial report seeks to demonstrate the Commonwealth's accountability for the money it receives. Questions concerning any of the information provided in this report or requests for additional information should be addressed to: Department of the Treasury of the Commonwealth of Puerto Rico, Área de Contabilidad Central, P.O. Box 9024140, San Juan, PR 00902.

Statement of Net Position

June 30, 2021

(In thousands)

		Primary governmer  Business-	Totals	
	Governmental activities	type activities	primary government	Component units
Assets:				
Cash and cash equivalents in commercial banks	\$ 13,437,516	600,521	14,038,037	2,238,259
Cash and cash equivalents in governmental banks	<del>_</del>	_	_	543
Investments	77,505	_	77,505	1,474,886
Receivables – net:				
Income and excise taxes	1,572,894	_	1,572,894	_
Sales and use tax receivable	65,176	_	65,176	<del>_</del>
Insurance premium	· <u> </u>	4,676	4,676	78,868
Intergovernmental	469,492	663,324	1,132,816	429,623
Accounts	115,365	125,856	241,221	475,832
Loans	318,985		318,985	276,174
Accrued interest	2,130	162	2,292	34,506
Other	190,159	20,531	210,690	37,257
Due from – net :	190,139	20,331	210,090	31,231
				046 754
Primary government	400.445	4.000	404 404	216,754
Component units	163,415	1,066	164,481	160,139
Other governmental entities	69,890	2,786	72,676	1,272,491
Internal balances	(84,908)	84,908		<del>_</del>
Inventories	17,416	_	17,416	422,901
Prepaid expenses	21,443	_	21,443	58,994
Other assets	13,240	5,623	18,863	5,711
Restricted assets:				
Cash and cash equivalents in commercial banks	5,178,718	351,392	5,530,110	2,521,871
Cash and cash equivalents under the custody of U.S. Treasury	<del>-</del>	309,924	309,924	_
Sales and use tax receivable	78,818	_	78,818	_
Insurance premium – net	<del>_</del>	55,978	55,978	_
Intergovernmental receivable	61,674	15,462	77,136	_
Accounts	<u> </u>	18	18	_
Accrued interest	<u> </u>	767	767	_
Loans receivable from component units	<u> </u>	604,705	604,705	_
Investments	390,941	33,118	424,059	866,768
Other	1,430	13,636	15,066	101,794
Real estate held for sale or future development	44,211	10,000	44,211	201,049
Capital assets:	77,211		44,211	201,043
Land and other nondepreciable	1,910,115	36,005	1,946,120	4,568,746
Depreciable, net	5,764,390	61,677	5,826,067	21,472,461
Depreciable, fiet	5,704,390	01,077	5,020,007	21,472,401
Total assets	29,880,015	2,992,135	32,872,150	36,915,627
Deferred outflows of resources:				
Accumulated decrease in fair value of hedging derivatives	<u> </u>		_	41,032
Loss on bonds refunding	227,617		227,617	48,077
Asset retirement obligation	221,011	_		54,555
Other postemployment benefits related	90,229	 1,457	91,686	62,271
Pension related				
	7,905,558	110,451	8,016,009	2,091,537
Total deferred outflows of resources	8,223,404	111,908	8,335,312	2,297,472

22 (Continued)

Statement of Net Position

June 30, 2021

(In thousands)

Page		P	Primary government			
Description						
				• •	-	
According payable and according facilities   1,886,88   182,000   2,061,586   3,000,250   18.1 kerbards payable   18.1 kerba	Liabilities	activities	delivities	government	unts	
Deposits and extrow isabilities		1.889.598	192.000	2.081.598	3.008.250	
Designation   Primary government   Primary govern	·	<del>-</del>	<del>_</del>			
Primary governmental part		614,677	_	614,677	_	
Convenerate units					4 07 4 070	
Diver governmental antitios		222.428	— 67 788	200 216		
Interest pispable   6,403,611   198,244   6,607,857   8,788   76,607   1,407	·					
Grant advances				•	-	
Notes payable to DRA	·		, <u> </u>		· · · —	
Tax revenue enticipation notes   400,000   400,000   73	Unearned revenue	19,894	56,788		345,944	
Commonwealth appropriation tone year:			_	•	_	
Cameral obligations and revenue bonds	·	400,000	_	400,000	_	
General obligations and revenue bonds         3,277,751         —         3,217,501         3,213,500           Notes payable to component units         48,821         114,667         13,488         7-48,085           Note payable to financial institution         34,146         —         34,146         748,085           Compinessated abbenoces         234,755         10,188         304,943         90,285           Obligation for upsaid lothery prizes         —         114,304         14,004         —           Voluntary termination benefits         68,142         4,091         90,233         17,032           Note procession sizely         —         10,000,685         33,343         13,337,08         30,555           Total other posternolpoyment benefit liability         80,007         14,72         28,749         11,570           Liability for incurance benefits         200,125         469,228         269,269           Oher long-term liabilities         200,125         469,228         267,040           Liability for posture posture to brids         241,1760         441,760         446,038           General obligations and revenue bords         226,534         —         226,534         —           Remark Displace of a command posture to the posture posture to the posture postur		164 630		164 630	73 320	
Note payable to component units         44,821         144,867         193,488         749,86           Note payable to francial institution         34,146         749,86         20,965         —         9,295         1,88           Corponassida desences         294,755         10,188         30,493         90,208           Obligation for unpaid lottery prizes         —         111,304         114,304         —           Voluntary termination benefits         —         —         —         200,087           Net pension liability         —         —         —         200,087           Total corporation thating         80,007         1,472         97,479         18,766           Total persion liability         80,007         1,472         97,479         18,766           Total persion liability         80,007         1,472         97,479         18,766           Chairly for invariance benefits         —         —         406,228         57,100           Chairly for invariance benefits         —         —         406,228         57,100           Chairly for invariance benefits         —         —         40,638         —         22,548           Obligation for mean liability         —         —         —			_			
Note payable to financial nistitution         34,146         — 9,295         1,948           Capital asses         9,295         1,188         304,943         90,286           Compensated absences         294,755         11,188         304,943         90,286           Obligation for upsald lottery prizes         68,142         4,091         90,233         17,679           Not porasion liability         1,900,465         32,443         1,538,708         319,590           Total other postemptoyment benefits         68,007         1,472         87,479         18,776           Liability for insurance benefits         20,0125         32,248         692,288         769,298           Other long-tome blubilities         20,0125         32,248         769,298         17,107           Liabilities payable after one year.         20,0125         32,248         32,481,938         32,481,938         16,134,554           General obligations and revenue bonds         32,481,938         32,481,938         16,134,554           Bond purchase agreement with O.BB         225,534         32,241,938         11,354         33,244           Notes payable to component units         661,661         340,766         992,417         32,242           Capital liability         1,123,544 <td>•</td> <td></td> <td>144.667</td> <td></td> <td><del></del></td>	•		144.667		<del></del>	
Compensated absences			, <u> </u>	•	749,864	
Display to for unpaid lottery prizes   14,004   14,004   10,005   17,007   10,005	Capital leases	9,295	_	9,295	1,684	
Voluntary termination benefits         86,42         4,091         92,33         17,79           Not parsion liability         1,900,465         36,23         1,383,078         316,959           Total pension liability         86,007         1,472         37,479         18,765           Liability for insurance benefits         20,0125         469,228         769,268         69,268           Other long-term liabilities         200,125         2,387         202,482         761,008           Liabilities payable after one year:         Commonwealth appropriation bonds         32,461,938         -         32,461,938         16,134,554           Bend purchase agreement with GDB         225,534         -         226,524	·	294,755		•	90,286	
Net persion liability		_		•		
Total pension liability   1,00,465   38,243   1,387,08   316,387   1,1476   1,2476	·	86,142	4,091	90,233		
Total other postemployment benefits liability   18,007   1,472   87,479   18,776   28,000   1,4000	·	1 000 465	20 242	1 029 709		
Cability for insurance benefits   200,125   2,387   202,482   768,288   Chronor-permitabilities payable after one year:   200,125   2,397   202,482   57,100   202,1						
Other fong-term liabilities         200,125         2,357         202,482         57,100           Liabilities payable after one year:         Commonwealth appropriation bonds         411,760         —         411,760         446,038           General obligations and revenue bonds         32,461,938         —         225,534         —         225,534         —         225,534         —         225,534         —         225,506         992,417         —         13,654         —         13,554         533,224         Compensate obsences         253,606         —         253,606         19,947         —         203,729         Collagation for unpaid lottery prizes         —         —         44,659         —         —         203,729         Obligation for unpaid lottery prizes         —         —         —         —         203,729         Obligation for unpaid lottery prizes         — <t< td=""><td></td><td>——————————————————————————————————————</td><td></td><td></td><td></td></t<>		——————————————————————————————————————				
Commonwealth appropriation bonds         411,760         —         424,619,88         —         22,246,1938         —         22,246,1938         —         22,246,1938         —         22,246,1938         —         22,246,1938         —         22,246,1938         —         22,246,134         —         22,255,24         —         225,534         —         22,246,138         —         22,246,138         99,2417         —         —         —         22,554         —         —         22,554         —         —         22,554         —         —         22,554         —         —         23,540         —         —         —         —         —         233,224         —         —         233,206         6,533         2270,219         203,722         Object to passenge to passe	·	200,125		•		
General obligations and revenue bonds         32,461,938         —         32,461,938         16,134,554           Bond purchase agreement with GDB         225,534         —         225,534         —         225,534         —         225,534         —         225,536         —         113,554         —         113,554         —         113,554         —         113,554         —         113,554         —         253,606         19,947           Copital eases         263,666         6,553         270,219         203,729         Obligation for unpaid lottery prizes         —         —         44,659         —         203,729         Obligation for unpaid lottery prizes         —         —         —         —         27,104         Obligation for unpaid lottery prizes         474,753         12,643         487,396         68,775         Net pension liability         —						
Bond purchase agreement with GDB         225,534         —         225,534         —           Notes payable to orinponent units         661,681         30,736         992,417         —           Notes payable to financial institutions         113,554         533,224         Capital leases         263,606         —         253,000         19,947           Compensated absences         263,666         6,553         270,219         203,729           Obligation for unpaid lottery prizes         —         44,659         44,659         —           Voluntary termination benefits         474,753         12,633         487,396         8,775           Net pension obligation         —         —         —         —         72,104           Net pension lability         39,707,762         589,029         40,296,791         6,481,466           Total pension isbilities         39,707,762         589,029         40,296,791         6,481,466           Total pension isbilities         2,103,171         2,304         2,105,475         767,310           Total pension isbilities         2,103,171         2,304         2,105,475         767,310           Total inbilities         1,102         3,31,267         9,210,625         51,697,50 <td< td=""><td>· · ·</td><td></td><td>_</td><td></td><td>·</td></td<>	· · ·		_		·	
Notes payable to component units         651,881         340,736         992,417         -           Notes payable to financial institutions         113,554         533,224           Capital leases         253,606         —         253,606         19,947           Compensated absences         263,666         6,553         270,219         203,729           Obligation for unpaid lottery prizes         44,659         44,659         46,559           Voluntary termination benefits         474,753         12,643         487,396         86,775           Net pension libility         —         —         —         7,340,626           Net pension libility         3,9,707,62         589,029         40,296,791         64,814,46           Total other postemployment benefit liability         1,128,866         17,582         1,146,468         799,192           Hedging derivatives instruments – interest rate swaps         2,103,171         2,394         2,105,475         767,310           Total liabilities         96,891,358         2,319,267         99,210,625         51,897,508           Deferred inflows of resources         —         —         —         —         —         1,891,654           Gain on bonds refunding         1,247,1         —         — <td></td> <td></td> <td>_</td> <td></td> <td>16,134,554</td>			_		16,134,554	
Notes payable to financial institutions         113,554         —         113,554         533,224           Capital leases         253,606         —         253,606         19,94           Compensated absences         263,666         6,553         270,219         203,729           Obligation for unpaid lottery prizes         —         44,659         44,659         —           Voluntary termination benefits         474,753         12,643         487,396         86,775           Net pension liability         —         —         —         7,40,626           Total pension liability         39,707,762         589,029         40,296,791         6,814,446           Total pension liabilities         39,707,762         589,029         40,296,791         6,814,446           Total pension liabilities         39,707,762         589,029         40,296,791         6,814,466           Total pension liabilities         —         —         —         —         41,032           Other lost postemployment benefit liability         1,122,886         2,319,267         99,210,625         516,675,301           Total liabilities         1,200,200         1,200,200         1,200,200         1,200,200         1,200,200           Service concession arrangements			240.726	•	_	
Capital leases         253,606         —         253,606         19,947           Compensated absences         263,666         6,553         270,219         203,729           Obligation for unpaid lottery prizes         —         44,659         44,659         —         —           Voluntary termination benefits         474,753         12,643         487,366         86,775           Net pension liability         —         —         —         7,340,626           Total pension liability         39,707,762         589,029         40,296,791         64,81,446           Total pension liability         39,707,762         589,029         40,296,791         64,81,446           Total pension liability         39,707,762         589,029         40,296,791         64,81,446           Total pension intraces interments — interest rate swaps         —         —         —         41,032           Hedging derivatives instruments — interest rate swaps         —         —         —         41,032           Other long-term liabilities         39,210,625         51,697,508         —         48,002         —         92,210,625         51,697,508           Deferred inflows of resources         2         203,172         —         —         —         1,691	· ·		340,736	•	<u> </u>	
Compensated absences         263,666         6.553         270,219         203,729           Obligation for unpaid lottery prizes         -4 4,659         44,659         4-7           Voluntary termination benefits         474,753         12,643         487,396         86,775           Net pension obligation	···		_	•		
Obligation for unpaid lottery prizes         4 4,659         44,659         4	·		6,553	•		
Net pension obligation         —         —         —         27,104           Net pension liability         39,707,762         589,029         40,296,791         6,481,446           Total other postemployment benefit liability         1,128,886         17,582         1,146,468         799,192           Hedging derivatives instruments – interest rate swaps         1,128,886         17,582         1,146,468         799,192           Other long-term liabilities         2,103,171         2,304         2,105,275         767,310           Total liabilities         96,891,358         2,319,267         99,210,625         51,697,508           Deferred inflows of resources:         —         —         —         —         —         1,691,654           Gain on bonds refunding         12,471         —	·	<del>-</del>			· <del>-</del>	
Net pension liability         —         —         —         —         —         7,340,626           Total pension liability         39,707,62         589,029         40,296,731         6,481,446           Total other postemployment benefit liability         1,128,886         17,582         1,146,468         799,192           Hedging derivatives instruments – interest rate swaps         2,103,171         2,304         2,105,475         767,310           Other long-term liabilities         96,891,358         2,319,267         99,210,625         51,697,508           Total liabilities         96,891,358         2,319,267         99,210,625         516,97,508           Deferred inflows of resources         —         —         —         —         1691,654           Gain on bonds refunding         12,471         —         —         1,691,654           Gain on bonds refunding         1,171,656         30,648         1,202,304         761,300           Pension related         1,171,656         30,648         1,221,413         2,491,313           Net investment in capital assets         2,289,747         73,236         2,362,983         3,986,077           Restricted for:         —         148,601         —         148,601         2	Voluntary termination benefits	474,753	12,643	487,396	·	
Total pension liability         39,707,762         589,029         40,296,791         6,481,446           Total other postemployment benefit liability         1,128,886         17,582         1,146,468         799,192           Other long-term liabilities         —         —         —         —         41,032           Other long-term liabilities         2,103,171         2,304         2,105,475         767,310           Total liabilities         96,891,358         2,319,267         99,210,625         51,697,508           Deferred inflows of resources:         —         —         —         —         16,91,554         767,310           Deferred inflows of resources:         —         —         —         —         —         16,91,554         767,310           Gain on bonds refunding         12,471         — <td< td=""><td>·</td><td>_</td><td>_</td><td>_</td><td>·</td></td<>	·	_	_	_	·	
Total other postemployment benefit liability         1,128,886         17,582         1,146,468         799,192           Hedging derivatives instruments – interest rate swaps         2,103,171         2,304         2,105,775         767,310           Other long-term liabilities         96,891,358         2,319,267         99,210,625         56,897,508           Deferred inflows of resources:         —         —         —         99,210,625         56,897,508           Service concession arrangements         —         —         —         —         1,691,654           Gain on bonds refunding         12,471         —         12,471         —         —         —         1,691,654         38,359         Pension related         6,638         —         —         6,638         38,359         Pension related         6,638         3,0648         1,202,304         761,300         Pension related         1,171,656         30,648         1,202,304         761,300         Pension related for secures         1,190,765         30,648         1,221,413         2,491,313         3,781,300         Pension related for secures         1,171,656         30,648         1,221,413         2,491,313         2,491,313         2,491,313         2,491,313         2,491,313         2,491,313         2,491,313         2,491,3	·					
Hedging derivatives instruments – interest rate swaps	·					
Other long-term liabilities         2,103,171         2,304         2,105,475         767,310           Total liabilities         96,891,358         2,319,267         99,210,625         51,697,508           Deferred inflows of resources:         Service concession arrangements         —         —         1,691,654           Gain on bonds refunding         12,471         —         12,471         —         1,691,654           Gain on bonds refunding         12,471         —         1,691,654         —         1,691,654         —         1,691,654         —         1,691,654         —         —         1,691,654         —         —         1,691,654         —         —         1,691,654         —         1,691,654         —         1,691,654         —         —         1,691,654         —         1,691,654         —         1,691,654         —         1,691,654         —         —         1,691,654         —         —         1,691,654         —         —         1,691,654         —         1,691,654         —         1,691,654         —         1,691,654         —         1,691,604         —         1,691,604         —         1,691,604         —         1,691,604         —         1,691,604         —         1,691,604		1,120,000	17,362	1,140,400 —		
Total liabilities         96,891,358         2,319,267         99,210,625         51,697,508           Deferred inflows of resources:         Service concession arrangements         —         —         —         —         1,691,654           Gain on bonds refunding         12,471         —         12,471         —         —         —         —         6,638         38,359         —         6,638         38,359         —         6,638         3,0648         1,202,304         761,300         —         761,300	· · · · · · · · · · · · · · · · · · ·	2.103.171	2.304	2.105.475	·	
Deferred inflows of resources:         Service concession arrangements         —         —         —         —         1,691,654           Gain on bonds refunding         12,471         —         12,471         —         —         —         6,638         38,359         Pension related         6,638         1,717,656         30,648         1,202,304         761,300         761,300         Total deferred inflows of resources         1,190,765         30,648         1,221,413         2,491,313         2,491,313         2,502,304         761,300         70         73,236         2,362,983         3,986,077         73,236         2,362,983         3,986,077         73,236         2,362,983         3,986,077         73,236         2,362,983         3,986,077         73,236         2,362,983         3,986,077         73,236         2,362,983         3,986,077         73,236         2,362,983         3,986,077         73,236         2,362,983         3,986,077         73,236         2,362,983         3,986,077         73,236         2,362,983         3,986,077         73,236         2,362,983         3,986,077         73,236         2,362,983         3,986,077         73,236         2,362,983         3,986,077         73,236         2,362,983         3,986,077         82,022         82,022,982         3,986,0	· ·					
Service concession arrangements         —         —         —         —         —         1,691,654           Gain on bonds refunding         12,471         —         12,471         —         —         12,471         —         —         1,638         38,359         38,359         —         6,638         1,202,304         761,300         —         761,201         —			2,010,201	33,210,023	31,037,300	
Gain on bonds refunding         12,471         —         12,471         —           Other post employment benefits related         6,638         —         6,638         38,359           Pension related         1,171,656         30,648         1,202,304         761,300           Total deferred inflows of resources           Net position:           Net position:         2,289,747         73,236         2,362,983         3,986,077           Restricted for:         2         148,601         —         148,601         233,002           Debt service         182,122         —         182,122         156,296           Emergency services         —         87,813         87,813         —           Lending activities         —         834,094         —         —           Payment of insurance benefits         —         240,986         240,986         —           Public housing and welfare         —         —         47,521           Student loans and other educational purposes         —         —         —         47,521           Other         179,238         —         179,238         708,882           Unrestricted (deficit)         (62,778,412)         (482,001)         <		_	_	_	1 691 654	
Other post employment benefits related         6,638         —         6,638         38,359           Pension related         1,171,656         30,648         1,202,304         761,300           Total deferred inflows of resources         1,190,765         30,648         1,221,413         2,491,313           Net position:           Net investment in capital assets         2,289,747         73,236         2,362,983         3,986,077           Restricted for:         Capital projects         148,601         —         148,601         233,002           Debt service         182,122         —         182,122         156,296           Emergency services         —         87,813         87,813         —           Lending activities         —         834,094         834,094         —           Payment of insurance benefits         —         240,986         240,986         —           Public housing and welfare         —         240,986         240,986         —           Student loans and other educational purposes         —         —         —         —         47,521           Student loans and other educational purposes         —         —         —         —         —         — <t< td=""><td>•</td><td>12.471</td><td>_</td><td>12.471</td><td></td></t<>	•	12.471	_	12.471		
Total deferred inflows of resources         1,190,765         30,648         1,221,413         2,491,313           Net position:         Net investment in capital assets         2,289,747         73,236         2,362,983         3,986,077           Restricted for:         Capital projects         148,601         —         148,601         —         148,601         —         148,601         —         148,601         —         148,601         —         148,601         —         148,601         —         148,601         —         148,601         —         148,601         —         148,601         —         148,601         —         182,122         156,296           Emergency services         —         87,813         87,813         87,813         87,813         87,813         87,813         87,813         87,813         87,813         87,813         87,813         87,813         87,813         87,813	S .		_		38,359	
Net position:         2,289,747         73,236         2,362,983         3,986,077           Restricted for:         Capital projects         148,601         —         148,601         —         148,601         —         148,601         —         148,601         —         148,601         —         148,601         —         148,601         —         148,601         —         148,601         —         148,601         —         148,601         —         148,601         —         148,601         —         156,296           Emergency services         —         87,813         —         —         87,813         —         —         —         —         —         —         —         —         —         —         —         —         —         —         —         —         —         —         —			30,648		·	
Net investment in capital assets       2,289,747       73,236       2,362,983       3,986,077         Restricted for:       Capital projects       148,601       —       148,601       —       148,601       —       148,601       233,002         Debt service       182,122       —       182,122       —       182,122       —       182,122       —       182,122       —       182,122       —       87,813       87,813       —       —       —       834,094       —	Total deferred inflows of resources	1,190,765	30,648	1,221,413	2,491,313	
Restricted for:         Capital projects       148,601       —       148,601       233,002         Debt service       182,122       —       182,122       156,296         Emergency services       —       87,813       87,813       —         Lending activities       —       834,094       834,094       —         Payment of insurance benefits       —       240,986       240,986       —         Public housing and welfare       —       —       47,521         Student loans and other educational purposes       —       —       —       123,738         Other       179,238       —       179,238       708,882         Unrestricted (deficit)       (62,778,412)       (482,001)       (63,260,413)       (20,231,238)	Net position:					
Capital projects       148,601       —       148,601       233,002         Debt service       182,122       —       182,122       156,296         Emergency services       —       87,813       87,813       —         Lending activities       —       834,094       834,094       —         Payment of insurance benefits       —       240,986       240,986       —         Public housing and welfare       —       —       —       47,521         Student loans and other educational purposes       —       —       —       123,738         Other       179,238       —       179,238       708,882         Unrestricted (deficit)       (62,778,412)       (482,001)       (63,260,413)       (20,231,238)	Net investment in capital assets	2,289,747	73,236	2,362,983	3,986,077	
Debt service       182,122       —       182,122       156,296         Emergency services       —       87,813       87,813       —         Lending activities       —       834,094       834,094       —         Payment of insurance benefits       —       240,986       240,986       —         Public housing and welfare       —       —       —       47,521         Student loans and other educational purposes       —       —       —       123,738         Other       179,238       —       179,238       708,882         Unrestricted (deficit)       (62,778,412)       (482,001)       (63,260,413)       (20,231,238)	Restricted for:					
Emergency services       —       87,813       87,813       —         Lending activities       —       834,094       834,094       —         Payment of insurance benefits       —       240,986       240,986       —         Public housing and welfare       —       —       —       47,521         Student loans and other educational purposes       —       —       —       123,738         Other       179,238       —       179,238       708,882         Unrestricted (deficit)       (62,778,412)       (482,001)       (63,260,413)       (20,231,238)				•	·	
Lending activities       —       834,094       834,094       —         Payment of insurance benefits       —       240,986       240,986       —         Public housing and welfare       —       —       —       47,521         Student loans and other educational purposes       —       —       —       123,738         Other       179,238       —       179,238       708,882         Unrestricted (deficit)       (62,778,412)       (482,001)       (63,260,413)       (20,231,238)		182,122	07.042		156,296	
Payment of insurance benefits       —       240,986       240,986       —         Public housing and welfare       —       —       —       47,521         Student loans and other educational purposes       —       —       —       123,738         Other       179,238       —       179,238       708,882         Unrestricted (deficit)       (62,778,412)       (482,001)       (63,260,413)       (20,231,238)		<del>-</del>		•	_	
Public housing and welfare       —       —       —       47,521         Student loans and other educational purposes       —       —       —       —       123,738         Other       179,238       —       179,238       708,882         Unrestricted (deficit)       (62,778,412)       (482,001)       (63,260,413)       (20,231,238)	· · · · · · · · · · · · · · · · · · ·			•	_	
Student loans and other educational purposes       —       —       —       —       123,738         Other       179,238       —       179,238       708,882         Unrestricted (deficit)       (62,778,412)       (482,001)       (63,260,413)       (20,231,238)		_	_ +0,000	<u></u>	47.521	
Other       179,238       —       179,238       708,882         Unrestricted (deficit)       (62,778,412)       (482,001)       (63,260,413)       (20,231,238)	· · · · · · · · · · · · · · · · · · ·	_		_		
	···			179,238		
Total net position \$ (59,978,704) 754,128 (59,224,576) (14,975,722)	Unrestricted (deficit)	(62,778,412)	(482,001)	(63,260,413)	(20,231,238)	
	Total net position	\$ (59,978,704)	754,128	(59,224,576)	(14,975,722)	

Statement of Activities

Year ended June 30, 2021

(In thousands)

	Program revenue N					Net (expense) revenue and changes in net position			
			Charges	Operating	Capital	ı	Primary governmen	t	
			for	grants and	grants and	Governmental	Business-type		Component
Functions		Expenses	services	contributions	contributions	activities	activities	Total	units
Primary government:									
Governmental activities:									
General government	\$	11,759,267	287,097	7,941,978	_	(3,530,192)	_	(3,530,192)	_
Public safety		2,001,357	150,363	118,479	_	(1,732,515)	_	(1,732,515)	_
Health		3,858,465	210,264	3,491,712	_	(156,489)	_	(156,489)	_
Public housing and welfare		5,229,480	37,289	3,849,603	60,735	(1,281,853)	_	(1,281,853)	_
Education		3,704,161	515	765,799	_	(2,937,847)	_	(2,937,847)	_
Economic development		1,057,899	182,522	234,540	_	(640,837)	_	(640,837)	_
Intergovernmental		221,236	_	_	_	(221,236)	_	(221,236)	_
Interest and other	_	2,033,294				(2,033,294)		(2,033,294)	
Total governmental activities	_	29,865,159	868,050	16,402,111	60,735	(12,534,263)		(12,534,263)	
Business-type activities:									
Unemployment insurance		5,887,812	558,738	5,488,745	_	_	159,671	159,671	_
Puerto Rico Health Insurance Administration		3,658,538	322,189	2,999,633	_	_	(336,716)	(336,716)	_
Puerto Rico Medical Services Administration		184,253	101,603	6,491	_	_	(76,159)	(76,159)	_
Nonmajor proprietary funds	_	572,795	836,504	18,451			282,160	282,160	
Total business-type activities	_	10,303,398	1,819,034	8,513,320			28,956	28,956	
Total primary government	\$_	40,168,557	2,687,084	24,915,431	60,735	(12,534,263)	28,956	(12,505,307)	_

24 (Continued)

Statement of Activities

Year ended June 30, 2021

(In thousands)

				Program revenue			Net (expense) revenue and changes in net position			
			Charges	Operating	Capital		Primary governmen	t		
			for	grants and	grants and	Governmental	Business-type		Component	
Functions	E	Expenses	services	contributions	contributions	activities	activities	Total	units	
Component units:										
Government Development Bank for Puerto Rico	\$	220,479	22,151	205,814	_	_			7,486	
Puerto Rico Highways and Transportation Authority		1,131,638	200,304	16,565	217,698	_	_		(697,071)	
Puerto Rico Electric Power Authority		4,189,920	2,789,526	207,411	1,290	_	_	_	(1,191,693)	
Puerto Rico Aqueduct and Sewer Authority		1,145,128	1,043,981	_	29,997	_	_	_	(71,150)	
University of Puerto Rico		1,408,885	219,440	587,621	_	_	_	_	(601,824)	
State Insurance Fund Corporation		515,425	629,637	_	_	_	_	_	114,212	
Nonmajor component units		2,045,703	553,185	891,268	36,783				(564,467)	
Total component units	\$	10,657,178	5,458,224	1,908,679	285,768				(3,004,507)	
General revenue:										
Income taxes						5,026,223		5,026,223	_	
Sales and use tax						3,187,544		3,187,544	_	
Excise taxes						3,632,493		3,632,493	621,196	
Other taxes						561,739		561,739	· <u>—</u>	
Revenue from global tobacco settlement agreement						80,577	_	80,577	_	
Revenue from State Insurance Fund Corporation						35,720	_	35,720	_	
Revenue from Automobile Accidents Compensation Administration						1,367	_	1,367	_	
Revenue from Puerto Rico Electric Power Authority						18,475	_	18,475	_	
Grants and contributions not restricted to specific programs						126,791	_	126,791	12,162	
Revenue from primary government						_	_	_	1,223,246	
Unrestricted investment earnings – net						19,590	10,816	30,406	332,314	
Other						194,267	1,198	195,465	_	
Transfers						(211,978)	211,978			
Total general revenue, extraordinary items, and transfers						12,672,808	223,992	12,896,800	2,188,918	
Change in net position						138,545	252,948	391,493	(815,589)	
Net position:										
At beginning of year, as previously reported						(60,308,256)	500,087	(59,808,169)	(14,226,899)	
Correction of errors and change in reporting entity (note 4)						191,007	1,093	192,100	66,766	
Net position (deficit) – beginning of year, as restated						(60,117,249)	501,180	(59,616,069)	(14,160,133)	
Net position (deficit) – end of year					:	\$ (59,978,704)	754,128	(59,224,576)	(14,975,722)	

Balance Sheet – Governmental Funds

June 30, 2021
(In thousands)

			Debt	ERS special	COFINA special	COFINA debt	Nonmajor	Total
	_	General	service	revenue	revenue	service	governmental	governmental
Assets:								
Cash and cash equivalents in commercial banks Investments	\$	13,051,508		11,813 72,609	21,785	_ _	352,410 4,896	13,437,516 77,505
Receivables – net:								
Income and excise taxes		1,572,894	_	_	_	_	_	1,572,894
Sales and use tax receivable		65,176	_	_	_	_	_	65,176
Intergovernmental		467,673	_				1,819	469,492
Accounts		105,604	_	_	<del></del>	_	9,761	115,365
Loans		· <del>_</del>	_	188,838	<del></del>	_	130,147	318,985
Accrued interest		2,130	_	, <u>—</u>	<del></del>	_	· <del>_</del>	2,130
Other		147,621	_	612	169	_	41,757	190,159
Due from – net:								,
Other funds		51,489	_	137,235	_	_	43,793	232,517
Component units		163,415	_	, <u>—</u>	<del></del>	_	· <del>_</del>	163,415
Other governmental entities		68,999	_	_	_	_	360	69,359
Other assets		11,000		_		_	2,240	13,240
Restricted assets:		,					_,_ :	,
Cash and cash equivalents in commercial banks		3,482,908	734,701	559,685	_	1,010	400,414	5,178,718
Sales and use tax receivable				—	_	78,818		78,818
Intergovernmental receivable			61,674	_		- 0,0.0	_	61,674
Investments		33,205		_	_	250,687	107,049	390,941
Due from other funds							210	210
Due from other governmental entities			_				531	531
Other assets			_				1,430	1,430
Real estate held for sale or future development		_	_		_		1,854	1,854
Total assets	\$	19,223,622	796,375	970,792	21,954	330,515	1,098,671	22,441,929
	Ψ=	10,220,022	730,373	310,132	21,554	330,313	1,000,071	22,441,323
Liabilities, deferred inflow of resources, and fund balances (deficit): Liabilities: Accounts payable and accrued liabilities	\$	1,705,727	_	11,906	311	_	171,654	1,889,598
Tax refunds payable  Due to:		614,677	_	_	_	_	_	614,677
Other funds		111,888		_	5,346	180,470	19,931	317,635
Component units		206,203	_	_	_	_	16,225	222,428
Other governmental entities		35,164		_		_	4,944	40,108
Interest payable		184,226	3,519,105	493,438	_	_	1,411,602	5,608,371
Grant advances		3,400,885	_	_	_	_	_	3,400,885
Unearned revenue		17,459		_		_	2,435	19,894
Notes payable to component units		_	_	_	_	_	50,521	50,521
Note payable to financial institution		23,764	_	_	_	_	_	23,764
Tax revenue anticipation notes		400,000	_	_	_	_	_	400,000
Commonwealth appropriation bonds		138,571	_	_	_	_	570	139,141
General obligation and revenue bonds		_	2,024,705	_	_	_	632,951	2,657,656
Other liabilities	_	68,000	<u> </u>					68,000
Total liabilities	_	6,906,564	5,543,810	505,344	5,657	180,470	2,310,833	15,452,678
Deferred inflows of resources:								
Unavailable income taxes		1,249,799	_	_	_	_	_	1,249,799
Intergovernmental grants and contributions		10,768	_	_	_	_	_	10,768
Developer fees		120,753	_	_	_	_	_	120,753
Global tobacco settlement agreement							37,018	37,018
Total deferred inflows of resources		1,381,320		<u> </u>			37,018	1,418,338
Fund Balances: Spendable:								
Restricted		116,417	_	465,448	_	150,045	563,532	1,295,442
Committed			_	<del></del>	_		12,360	12,360
Assigned		5,295	_	_	16,297	_	172,179	193,771
Unassigned (deficit)		10,814,026	(4,747,435)				(1,997,251)	4,069,340
Total fund balances (deficit)	_	10,935,738	(4,747,435)	465,448	16,297	150,045	(1,249,180)	5,570,913
Total liabilities, deferred inflow of resources, and fund balances	\$	19,223,622	796,375	970,792	21,954	330,515	1,098,671	22,441,929
	_					· · · · · · · · · · · · · · · · · · ·	-	

# Reconciliation of the Balance Sheet of Governmental Funds to the Statement of Net Position

June 30, 2021

(In thousands)

Total fund balances (deficit) of governmental funds	\$	5,570,913
Amounts reported for governmental activities in the statement of net position are different than the		
amounts reported in the governmental funds because:		
Inventories and prepaid expenses that are not reported in governmental funds and are		
reported in the statement of net position		38,859
Deferred outflows of resources reported in governmental activities but not in governmental funds		
Loss on bonds refunding		227,617
Other postemployment benefits related		90,229
Pension related		7,905,558
Capital assets used in governmental activities are not financial resources and, therefore, are		, ,
not reported in funds		7,674,505
Real estate held for sale or future development are not current financial resources and,		, ,
therefore, are not reported in the governmental funds		42,357
Deferred inflows of resources reported in the governmental		,
funds are recognized as revenue in the governmental activities		1,418,338
Deferred inflows of resources reported in governmental activities but not in governmental funds		, ,
Gain on bonds refunding		(12,471)
Other postemployment benefits related		(6,638)
Pension related		(1,171,656)
Long-term liabilities are not due and payable in the current period and, therefore, are not		,
reported in the funds:		
Interest payable		(795,240)
Commonwealth appropriation bonds		(437,258)
General obligation and revenue bonds		(33,082,033)
Bond purchase agreement with GDB		(225,534)
Notes payable to component units		(651,681)
Notes payable to financial institutions		(123,936)
Capital leases		(262,901)
Compensated absences		(558,421)
Voluntary termination benefits		(560,895)
Total pension liability		(41,608,227)
Other postemployment benefit obligation		(1,214,893)
Other long-term liabilities	_	(2,235,296)
Total net position (deficit) of governmental activities	\$_	(59,978,704)

Statement of Revenue, Expenditures, and Changes in Fund Balances – Governmental Funds

Year ended June 30, 2021

(In thousands)

	General	Debt service	ERS special revenue	COFINA special revenue	COFINA debt service	Nonmajor governmental	Total governmental
Revenue:							
Taxes:							
	\$ 5,195,565			_	_		5,195,565
Sales and use tax	2,768,224	_	_	_	419,320		3,187,544
Excise taxes	3,632,493	_	_	_			3,632,493
Property taxes	2,817	_	_	_	_		2,817
Other taxes	558,922	_	_	_	_	_	558,922
Charges for services	868,051	_	_	_	_	_	868,051
Revenue from global tobacco							,
settlement agreement	80,400	_	_	_	_	_	80,400
Revenue from component units	55,562	_	_	_	_	_	55,562
Intergovernmental	16,473,464	349,735	_	_	_	20,349	16,843,548
Interest and investment earnings	15,293	<del>-</del>	742	_	46	3,509	19,590
Other	54,823					175,495	230,318
Total revenue	29,705,614	349,735	742		419,366	199,353	30,674,810
Expenditures: Current:							
General government	11,298,828	_	58,752	948	_	213,886	11,572,414
Public safety	1,970,618	_	· <del>_</del>	_	_	501	1,971,119
Health	3,817,736	_	_	_	_	40,712	3,858,448
Public housing and welfare	5,113,096	_	_	_	_	1,415	5,114,511
Education	2,758,960		_	_	_	11,893	2,770,853
Economic development	1,052,244	_	_	_	_	1,004	1,053,248
Intergovernmental	221,236	_	_	_	_	· <del>_</del>	221,236
Capital outlays	162,743	_	10	_	_	6,573	169,326
Debt service:	•					•	,
Principal	153,193	438,785	_	_	_	170,483	762,461
Interest and other	79,203	669,024	167,079	_	430,056	326,984	1,672,346
Other – debt issuance costs						2,441	2,441
Total expenditures	26,627,857	1,107,809	225,841	948	430,056	775,892	29,168,403
Excess (deficiency) of revenue							
over (under) expenditures	3,077,757	(758,074)	(225,099)	(948)	(10,690)	(576,539)	1,506,407
Other financing sources (uses):							
Transfers in	276,261	_	39,438	10,123	_	328,790	654,612
Transfers out	(814,719)	_	, <u> </u>	(5,346)	(10,123)	(36,402)	(866,590)
Proceeds from long term debt issued	249,813	_	_	_			249,813
Proceeds from sale of capital assets	5,590	_	_	_	_	_	5,590
Premium on bonds issued	36,909						36,909
Total other financing sources (uses)	(246,146)		39,438	4,777	(10,123)	292,388	80,334
· · ·							
Net change in fund balances Fund balances (deficit) – beginning	2,831,611	(758,074)	(185,661)	3,829	(20,813)	(284,151)	1,586,741
of year, as restated (note 4)	8,104,127	(3,989,361)	651,109	12,468	170,858	(965,029)	3,984,172
Fund balances (deficit) – end of year	\$ 10,935,738	(4,747,435)	465,448	16,297	150,045	(1,249,180)	5,570,913

Reconciliation of the Statement of Revenue, Expenditures, and Changes in Fund Balances of Governmental Funds to the Statement of Activities

Year ended June 30, 2021

(In thousands)

Net change in fund balances – total governmental funds  Amounts reported for governmental activities in the statement of activities are different because:  Governmental funds report capital outlays as expenditures. However, in the statement of activities, the cost of those assets is allocated over their estimated useful lives and reported as depreciation and amortization expense. In the current period, these amounts are:		\$	1,586,741
Capital outlays  Less depreciation and amortization expense  Loss on disposal of assets	\$ 169,326 (305,527) (47,119)		
Subtotal			(183,320)
The issuance of long-term debt (e.g., bonds and notes) provides current financial resources to governmental funds, while the repayment of the principal of long-term debt consumes the current financial resources of governmental funds. Neither transaction, however, has any effect on net position. Also, governmental funds report the effect of premiums, discounts, and similar items when debt is first issued, whereas these amounts are deferred and amortized in thestatement of activities. This amount is the net effect of these differences in the treatment of long-term debt and related items:  Principal payments of long-term debt  Proceed from long-term debt issued  Premium on bonds issued	 762,461 (249,813) (36,909)		
Subtotal			475,739
Some revenues in the statement of activities do not provide current financial resources, and, therefore, are deferred in governmental funds. Also, revenue related to prior periods that became available during the current period is reported in governmental funds but are eliminated in the statement of activities.			(450 429)
Some expenses reported in the statement of activities do not require the use of current financial			(459,128)
resources and, therefore, are not reported as expenditures in governmental funds.  Generally, inventory and prepayments are recorded as expenditures in the governmental funds when purchased rather than capitalized as an asset. However, these assets are capitalized in the statement of net position. This amount is the net decrease in total inventories and			(1,279,937)
prepaid expenses.		_	(1,550)
Change in net position of governmental activities		\$	138,545

Statement of Net Position – Proprietary Funds

June 30, 2021

(In thousands)

	Business-Type Activities – Enterprise Funds				
	Puerto Rico Health		Puerto Rico Medical		
	Unemployment Insurance	Insurance Administration	Services Administration	Nonmajor proprietary	Total proprietary
Assets:					
Current assets:	Ф	207.700	0.040	202 044	COO 524
Cash and cash equivalents in commercial banks Cash and cash equivalents in governmental banks Receivables – net:	\$ <u>—</u> —	307,768 —	9,942 —	282,811 —	600,521 —
Insurance premiums	_	_	_	4,676	4,676
Intergovernmental	_	663,324	_		663,324
Accounts Accrued interest receivable	_	111,854	8,885	5,117 162	125,856 162
Other	_	_	267	753	1,020
Due from other funds	_	_	81,273	4,022	85,295
Due from component units	_	_	1,066	_	1,066
Due from other governmental entities Other assets		— 312	2,786 5,297	 14	2,786 5,623
Restricted assets:		312	5,291	14	3,023
Cash and cash equivalents in commercial banks Cash and cash equivalents under the custody the	13,475	_	_	240,453	253,928
U.S. Treasury	309,924	_	_	_	309,924
Due from other funds Accounts	_	_	_	— 18	— 18
Accounts  Accrued interest			_ _	767	767
Insurance premiums receivable	55,978	_	_	<del>_</del>	55,978
Intergovernmental receivable	14,505	_	_	957	15,462
Other	5	_	_	40.000	5
Loans from component units  Total current assets	393,887	1,083,258	109,516	10,000 549,750	2,136,411
Noncurrent assets:  Cash and cash equivalents in commercial banks – restricted	<u> </u>	<u> </u>	97,464		97,464
Receivables – net:  Loans from component units – restricted	_	_	—	594,705	594,705
Due from other funds	1,122	33,567	_	<del>-</del>	34,689
Other	_	19,511	_	_	19,511
Restricted investments	_	_	_	33,118	33,118
Other restricted assets  Land and other nondepreciable		_	6,872	13,631 29,133	13,631 36,005
Depreciable, net		441	56,117	5,119	61,677
Total assets	395,009	1,136,777	269,969	1,225,456	3,027,211
Deferred outflows of resources:  Other postemployment benefits related	_	12	1,162	283	1,457
Pension related		1,554	88,392	20,505	110,451
Total deferred outflows of resources		1,566	89,554	20,788	111,908
Liabilities:					
Current liabilities:  Accounts payable and accrued liabilities	132	157,056	27,006	7,806	192,000
Due to other funds	<del>-</del>	4,842	6,464	23,770	35,076
Due to component units	_		67,788	_	67,788
Due to other governmental entities	_	<del></del>	6,328	63	6,391
Interest payable Unearned revenue	<u> </u>	74,688	113,716 11,820	9,840 15,046	198,244 56,788
Notes payable to component units		144,667	——————————————————————————————————————	——————————————————————————————————————	144,667
Compensated absences	_	658	9,072	458	10,188
Obligation for unpaid lottery prizes	_	400	2.400	114,304	114,304
Voluntary termination benefits payable Liability for insurance benefits	— 168,289	408 300,350	3,409	274 589	4,091 469,228
Total pension liability		312	24,465	13,466	38,243
Total other postemployment benefit liability	_	12	1,177	283	1,472
Other long-term liabilities  Total current liabilities	198,343	682,993	<u>2,357</u> 273,602	185,899	2,357 1,340,837
Noncurrent liabilities:	100,010	<b>-</b> ,	3,332		, = . 0,001
Notes payable to component units	_	37,529	282,445	20,762	340,736
Compensated absences	_	_	4,326	2,227	6,553
Obligation for unpaid lottery prizes Voluntary termination benefits payable	<del>_</del>	— 2,444	— 9,070	44,659 1,129	44,659 12,643
Total pension liability	_ _	6,307	482,640	100,082	589,029
Total other postemployment benefit liability Other long-term liabilities		141	13,892 2,304	3,549	17,582 2,304
Total liabilities	198,343	729,414	1,068,279	358,307	2,354,343
Deferred inflows of resources:  Pension related		263	24,690	5,695	30,648
Net position:	<del></del>		<u></u>	J,090	50,040
Net investment in capital assets	_	441	62,446	10,349	73,236
Restricted for emergency services	_	_	81,544	6,269	87,813
Restricted for lending activities Restricted for payment of insurance benefits	— 196,666		<del>_</del>	834,094 44,320	834,094 240,986
Unrestricted (deficit)		408,225	(877,436)	(12,790)	(482,001)
Total net position (deficit)	\$ 196,666	408,666	(733,446)	882,242	754,128
()			(1.00,1.0)		

Statement of Revenue, Expenses, and Changes in Fund Net Position – Proprietary Funds

Year ended June 30, 2021

(In thousands)

**Business-Type Activities – Enterprise Funds** 

	Busiliess-Type Activities - Enterprise Funds						
	Unemployment Insurance	Puerto Rico Health Insurance Administration	Puerto Rico Medical Services Administration	Nonmajor proprietary	Total proprietary		
Operating revenue:							
Health insurance administration	\$ _	322,189	_	_	322,189		
Insurance premiums	558,738		_	18,543	577,281		
Lottery ticket sales	_	_	_	733,402	733,402		
Patient service, net of provision for bad debts	_	_	101,480	_	101,480		
Emergency telephone service charges	_	_	_	21,621	21,621		
Interest	_	_	_	398 62,481	398 62,481		
Release of provision for loan losses Other		_	123	59	182		
Total operating revenue	558,738	322,189	101,603	836,504	1,819,034		
Operating expenses:							
Insurance benefits	5,887,812		_	1,818	5,889,630		
Medical premiums and claims	_	3,625,692	_	<del>_</del>	3,625,692		
Lottery prizes	_	_		484,219	484,219		
Patient services	_	_	131,499	_	131,499		
General, administrative, and other		21,824	39,248	80,906	141.070		
operating expenses					141,978		
Total operating expenses	5,887,812	3,647,516	170,747	566,943	10,273,018		
Operating income (loss)	(5,329,074)	(3,325,327)	(69,144)	269,561	(8,453,984)		
Nonoperating revenue (expenses): U.S. government grants Contributions to component units Interest and investment earnings	5,488,745 — 6,462	2,999,633 — 263	6,491 —	18,451 (4,304) 4,091	8,513,320 (4,304) 10,816		
Loss on disposition of capital assets	0,402	203	(19)	4,091	(19)		
Interest expense	_	(11,022)	(13,487)	(1,548)	(26,057)		
Other		——————————————————————————————————————	1,181	17	1,198		
Total nonoperating revenue (expenses)	5,495,207	2,988,874	(5,834)	16,707	8,494,954		
Income (loss) before transfers	166,133	(336,453)	(74,978)	286,268	40,970		
Transfers from other funds	,	,	,	·			
Transfers to other funds  Transfers to other funds	— (45,852)	355,257 —	97,969 (7,498)	951 (188,849)	454,177 (242,199)		
Net change in net position	120,281	18,804	15,493	98,370	252,948		
Net position (deficit)– beginning of year,							
as restated (note 4)	76,385	389,862	(748,939)	783,872	501,180		
Net position (deficit)– end of year	\$ 196,666	408,666	(733,446)	882,242	754,128		

Statement of Cash Flows – Proprietary Funds

Year ended June 30, 2021

(In thousands)

			Business-Tv	pe Activities – Enter	prise Funds	
	•	Unemployment Insurance	Puerto Rico Health Insurance Administration	Puerto Rico Medical Services Administration	Nonmajor proprietary	Total proprietary
Cash flows from operating activities:	•	Ilisui alice	Administration	Administration	ргорпетагу	ргорпетагу
Receipts from customers and users	\$	575,228	298,373	95,531	775,895	1,745,027
Other receipts  Payments to healthcare organizations and third party		_	_	_	25	25
administrators		_	(3,517,686)	_	_	(3,517,686)
Payments to suppliers Payments to employees		_	(13,276) (4,357)	(9,320) (127,152)	(68,299) (18,006)	(90,895) (149,515)
Loans originated		_	(4,357)	(127,152)	(14,227)	(14,227)
Interest received on loans		_	_	_	42	42
Principal collected on loans Payments of lottery prizes		_ _			10,141 (493,676)	10,141 (493,676)
Payments of insurance benefits		(6,835,840)			(1,689)	(6,837,529)
Net cash provided by (used in) operating activities		(6,260,612)	(3,236,946)	(40,941)	190,206	(9,348,293)
Cash flows from noncapital financing activities:						
U.S. government grants		6,007,589	2,886,107	6,491	17,535	8,917,722
Contributions to component units Interest paid		_	(28)	_	(4,303)	(4,303) (28)
Transfers from other funds		_	326,746	103,869	4,815	435,430
Transfers to other funds		(47,428)		(7,498)	(183,273)	(238,199)
Net cash provided by (used in) noncapital and related financing activities	-	5,960,161	3,212,825	102,862	(165,226)	9,110,622
Cash flows from capital and related financing activities:			(4.055)			(4.055)
Principal payment Capital expenditures		_ _	(1,055) (297)	(13,860)	(287)	(1,055) (14,444)
Net cash used by capital and	•	_	(=31)	(10,000)	(===)	(* *, * * *)
related financing activities	•		(1,352)	(13,860)	(287)	(15,499)
Cash flows from investing activities: Interest collected on deposits, and investments Proceeds from sales and maturities of investments		5,380	263	1,111	243 569	6,997 569
Net cash provided by investing activities	•	5,380	263	1,111	812	7,566
Net change in cash and cash equivalents	•	(295,071)	(25,210)	49,172	25,505	(245,604)
Cash and cash equivalents at beginning of year, as restated		618,470	332,978	58,234	497,759	1,507,441
Cash and cash equivalents at end of year	\$	323,399	307,768	107,406	523,264	1,261,837
Cash and Cash Equivalents at the Orycan	Ψ.	020,000		107,400	020,204	1,201,007
Reconciliation of operating income (loss) to net cash provided by (used in) operating activities:  Operating income (loss)	\$	(5,329,074)	(3,325,327)	(69,144)	269,561	(8,453,984)
Adjustments to reconcile operating income (loss) to	φ	(5,329,074)	(3,323,321)	(09,144)	209,301	(6,455,964)
net cash provided by (used in) operating activities:						
Depreciation Provision for bad debts		_	402 11,861	4,783 14,815	558 —	5,743 26,676
Release of provision for loan losses		_	—	- 1,010 -	(62,481)	(62,481)
Changes in operating assets and liabilities:		065	(22 607)	(15 110)	(244)	(39,005)
Decrease (increase) in accounts and loans receivable  Decrease in due from component units		965	(23,697)	(15,119) 1,816	(244) (4,085)	(38,095) (2,269)
Decrease in due from other governmental entities		_		3,474	· —	3,474
Decrease (increase) in other assets  Decrease (increase) in deferred outflow of resources		_ _	(119) (745)	(1,005) (50,606)	(1,569) (10,944)	(2,693) (62,295)
Increase (decrease) in accounts payable and accrued			(1.10)	(00,000)	(10,011)	(02,200)
liabilities Increase (decrease) in due to other funds		(531,067)	62,617 1,193	10,158 140	(3,087)	(461,379) 1,333
Decrease in due to component units		_	1,195	7,969	_	7,969
Increase (decrease) in unearned revenue		15,525	_	3,757	3,776	23,058
Decrease in compensated absences		_	6	1,033	327	1,366
Increase (decrease) in deferred inflow of resources Increase (decrease) in total pension liability		_	(77) 926	(6,263) 56,261	(1,393) 9,254	(7,733) 66,441
Decrease in total other postemployment benefits						
liability Increase in obligation for unpaid lottery prizes		_ _	17 —	590 —	268 (9,457)	875 (9,457)
Increase (decrease) in voluntary termination						
benefits payable Increase (decrease) in liability for unemployment, disabil	lity	_	(376)	(4,393)	(406)	(5,175)
and health insurance	шу	(416,961)	36,373	_	128	(380,460)
Decrease in other long-term liabilities		<u> </u>		793		793
Total adjustments  Net cash provided by (used in) operating		(931,538)	88,381	28,203	(79,355)	(894,309)
activities	\$	(6,260,612)	(3,236,946)	(40,941)	190,206	(9,348,293)
Noncash capital and financing activities:  Retirement of capital assets	\$	_	_	2,776		2,776
Capital lease acquisition	\$	_	_	351	<u> </u>	351

See accompanying notes to basic financial statements.

# Statement of Fiduciary Net Position – Fiduciary Funds June 30, 2021 (In thousands)

		Custodial Fund
Assets:  Cash and cash equivalents in commercial banks:		
Unrestricted	\$	587,114
Total assets	_	587,114
Liabilities:		
Accounts payable and accrued liabilities		587,114
Total liabilities	\$	587,114
See accompanying notes to basic financial statements.		

### Statement of Changes in Fiduciary Net Position

Year ended June 30, 2021

(In thousands)

		Custodial Fund
Additions:	_	
Tax and fee collections for other governments Collections for individuals and other	\$	26,044
organizations	_	633,498
Total additions		659,542
Deductions:		
Distributions of taxes and fees to other governments  Distributions to individuals and other		26,044
organizations		633,498
Total deductions	_	659,542
Net decrease in net position		_
Net position: Beginning of year		
End of year	\$	

See accompanying notes to basic financial statements.

Combining Statement of Net Position – Discretely Presented Component Units

June 30, 2021

(In thousands)

	Government Development Bank for Puerto Rico	Puerto Rico Highways and Transportation Authority	Puerto Rico Electric Power Authority	Puerto Rico Aqueduct and Sewer Authority	University of Puerto Rico	State Insurance Fund Corporation	Major component units totals	Nonmajor component units totals	All component units totals
Assets:									
Cash and cash equivalents in commercial banks	\$ 138,222	18,400	484,131	338,312	120,254	409,616	1,508,935	729,324	2,238,259
Cash and cash equivalents with governmental banks	<del>-</del>	_	_	_	_	_	_	543	543
Investments	49,290	_	_	_	1,714	886,730	937,734	537,152	1,474,886
Receivables – net:									
Insurance premiums	_	_	_	_	_	78,868	78,868	_	78,868
Intergovernmental	_	68,934	101,221	36,391	134,363	_	340,909	88,714	429,623
Accounts	<del>-</del>	7,091	228,133	116,708	15,561	_	367,493	108,339	475,832
Loans and advances	161,266	_	_	_	8,304	80,000	249,570	26,604	276,174
Accrued interest	1,893	_	_	_	_	4,568	6,461	28,045	34,506
Other	2,674	_	14,970	_	_	9,580	27,224	10,033	37,257
Due from – net:									
Primary government	_	59,067	35,733	18,608	63,091	_	176,499	40,255	216,754
Component units	_	_	83,750	6,944	2,978	_	93,672	66,467	160,139
Other governmental entities	_	_	_	86,468	35,183	_	121,651	1,150,840	1,272,491
Inventories	_	_	363,063	41,159	2,578	1,596	408,396	14,505	422,901
Prepaid expenses	_	4,980	7,674	15,208	3,897	_	31,759	27,235	58,994
Other assets	1,325	_	_	_	_	_	1,325	4,386	5,711
Restricted assets:									
Cash and cash equivalents in commercial banks	55,153	158,169	976,145	619,290	62,474	_	1,871,231	650,640	2,521,871
Investments	84,991	89,802	21,408	_	288,104	_	484,305	382,463	866,768
Other restricted assets	14,413	_	_	_	_	_	14,413	87,381	101,794
Real estate held for sale or future development	2,051	_	_	_	_	_	2,051	198,998	201,049
Capital assets:									
Land and other nondepreciable	7,753	2,467,192	470,624	508,978	65,973	18,532	3,539,052	1,029,694	4,568,746
Depreciable – net	649	6,389,391	7,288,631	5,122,661	712,597	110,980	19,624,909	1,847,552	21,472,461
Total assets	519,680	9,263,026	10,075,483	6,910,727	1,517,071	1,600,470	29,886,457	7,029,170	36,915,627
Deferred outflows of resources:									
Accumulated decrease in fair value of hedging derivatives	<del>_</del>	_	41,032	_	_	_	41,032	_	41,032
Loss on bonds refunding	1,261	_	18,814	25,736	951	_	46,762	1,315	48,077
Asset retirement obligation	<del>_</del>	_	54,555	_	_	_	54,555	_	54,555
Other post employment benefits related	242	1,399	14,872	15,454	24,809	2,054	58,830	3,441	62,271
Pension related	47,165	130,355	503,804	330,378	290,714	415,413	1,717,829	373,708	2,091,537
Total deferred outflows of resources	48,668	131,754	633,077	371,568_	316,474	417,467	1,919,008	378,464	2,297,472

35 (Continued)

Combining Statement of Net Position – Discretely Presented Component Units

June 30, 2021

(In thousands)

	Government Development Bank for Puerto Rico	Puerto Rico Highways and Transportation Authority	Puerto Rico Electric Power Authority	Puerto Rico Aqueduct and Sewer Authority	University of Puerto Rico	State Insurance Fund Corporation	Major component units totals	Nonmajor component units totals	All component units totals
Liabilities:									
Accounts payable and accrued liabilities	43,994	120,847	1,932,776	242,995	64,425	91,772	2,496,809	511,441	3,008,250
Deposits and escrow liabilities			319,463	94,932	- · · · · · · · · · · · · · · · · · · ·		414,395	227,556	641,951
Due to:			0.0,100	01,002			111,000	227,000	011,001
Primary government	41,554	8,595	798,124	608,395	16,849	13,881	1,487,398	187,275	1,674,673
Component units	19,910	1,948,314	7,172	58,799	13,790	1,344	2,049,329	651,792	2,701,121
Other governmental entities	_	_	_	_	28,604	17,787	46,391	269,849	316,240
Interest payable	974	1,790,986	2,058,263	296,263	_	_	4,146,486	412,223	4,558,709
Unearned revenue	3,031	48,956	14,070	35,355	51,369	24,957	177,738	168,206	345,944
Liabilities payable within one year:	,	,	,	•	,	,	,	,	,
Commonwealth appropriation bonds	552	_	_	54,008	_	_	54,560	18,760	73,320
Revenue bonds	10,924	615,384	1,994,728	95,388	29,780	_	2,746,204	467,346	3,213,550
Notes payable to financial institutions	952	_	696,652	2,021	198	_	699,823	50,041	749,864
Capital leases	_	_	_	_	_	1,575	1,575	109	1,684
Compensated absences	_	_	20,963	6,630	27,448	22,456	77,497	12,789	90,286
Voluntary termination benefits	_	_	_	6,800	_	_	6,800	11,079	17,879
Liability for insurance benefits	_	_	_	_	_	713,471	713,471	55,798	769,269
Net pension liability	_	_	260,967	_	_	_	260,967	_	260,967
Total pension liability	10,106	_	_	89,202	_	120,240	219,548	97,402	316,950
Total other postemployment benefits liability	242	_	6,073	6,985	_	2,054	15,354	3,422	18,776
Other long-term liabilities	4,965	77	_	_	934	46,963	52,939	4,161	57,100
Liabilities payable after one year:									
Commonwealth appropriation bonds	2,795	_	_	360,827	_	_	363,622	82,414	446,036
Revenue bonds	21,190	3,646,737	6,330,579	3,328,119	349,527	_	13,676,152	2,458,402	16,134,554
Notes payable to financial institutions	64,740	_	27,854	397,475	346	_	490,415	42,809	533,224
Capital leases	_	_	_	_	_	19,844	19,844	103	19,947
Compensated absences	_	2,918	16,971	38,875	111,794	21,265	191,823	11,906	203,729
Voluntary termination benefits	_	25,864	_	19,258	_	_	45,122	41,653	86,775
Net pension obligation	_	_	_	_	_	_	_	27,104	27,104
Net pension Liability	_	_	4,617,650	_	2,722,976	_	7,340,626	_	7,340,626
Total pension liability	206,147	692,878	_	1,810,445	_	1,892,193	4,601,663	1,879,783	6,481,446
Total other postemployment benefits liability	2,958	19,142	355,443	115,568	239,274	24,968	757,353	41,839	799,192
Hedging derivative instruments – interest rate swaps	_	_	41,032	_	_	_	41,032	_	41,032
Other long-term liabilities	42,010	105,348	390,079		101,451	46,669	685,557	81,753	767,310
Total liabilities	477,044	9,026,046	19,888,859	7,668,340	3,758,765	3,061,439	43,880,493	7,817,015	51,697,508
Deferred inflows of resources:									
Service concession arrangements	_	1,036,670	_	_	_	_	1,036,670	654,984	1,691,654
Other post employment benefits related	_	622	18,813	15,953	2,971	_	38,359	· —	38,359
Pension related	11,048	29,332	29,720	86,662	413,260	79,847	649,869	111,431	761,300
Total deferred inflows of resources	11,048	1,066,624	48,533	102,615	416,231	79,847	1,724,898	766,415	2,491,313
Net position:									
Net investment in capital assets	8,402	1,521,180	(641,930)	1,155,577	417,364	108,093	2,568,686	1,417,391	3,986,077
Restricted for:									
Capital projects	_	119,621	_	_	6,430	_	126,051	106,951	233,002
Debt service	256	_	_	_	49,250	_	49,506	106,790	156,296
Affordable housing and related loan insurance programs	47,521	_	_	_	_	_	47,521	_	47,521
Student loans and other educational purposes	_	_	_	_	119,040	_	119,040	4,698	123,738
Other	_	_	229,420	265,868	33,305	_	528,593	180,289	708,882
Unrestricted (deficit)	24,077	(2,338,691)	(8,816,322)	(1,910,105)	(2,966,840)	(1,231,442)	(17,239,323)	(2,991,915)	(20,231,238)
Total net position (deficit)	\$ 80,256	(697,890)	(9,228,832)	(488,660)	(2,341,451)	(1,123,349)	(13,799,926)	(1,175,796)	(14,975,722)

See accompanying notes to basic financial statements.

36

# Combining Statement of Activities – Discretely Presented Component Units

## Year ended June 30, 2021

(In thousands)

							General revenue and transfers						Net position			
				Program revenue		Net revenue		Payments from (to)	Grants and contributions		Excise	_	(deficit) – beginning of	Correction of errors and	Net position (deficit) –	
	_	Expenses	Charges for services	Operating grants and contributions	Capital grants and contributions	(expenses) and changes in net position	Payments from (to) primary government	other component units	not restricted to specific programs	Interest and investment earnings	taxes and others	Change in net position	year, as previously reported	adoption of new pronouncements (note 4)	beginning of year, as restated	Net position (deficit) end of year
Major component units:																
Government Development Bank																
for Puerto Rico	\$	220,479	22,151	205,814	_	7,486	_	_	_	_	_	7,486	72,770	_	72,770	80,256
Puerto Rico Highways and																
Transportation Authority		1,131,638	200,304	16,565	217,698	(697,071)	389,661	_	_	3,892	_	(303,518)	(393,085)	(1,287)	(394,372)	(697,890)
Puerto Rico Electric Power																
Authority		4,189,920	2,789,526	207,411	1,290	(1,191,693)	(18,475)	_	_	8,916	25,625	(1,175,627)	(8,053,205)	_	(8,053,205)	(9,228,832)
Puerto Rico Aqueduct and																
Sewer Authority		1,145,128	1,043,981	_	29,997	(71,150)	_	_	_	2,799	59,797	(8,554)	(480,106)	_	(480,106)	(488,660)
University of Puerto Rico		1,408,885	219,440	587,621	_	(601,824)	600,037	_	_	19,054	10,712	27,979	(2,363,357)	(6,073)	(2,369,430)	(2,341,451)
State Insurance																
Fund Corporation		515,425	629,637	_	_	114,212	(35,720)	_	_	200,433	_	278,925	(1,402,274)	_	(1,402,274)	(1,123,349)
Nonmajor component units	_	2,045,703	553,185	891,268	36,783	(564,467)	287,743		12,162	97,220	525,062	357,720	(1,607,642)	74,126	(1,533,516)	(1,175,796)
	\$	10,657,178	5,458,224	1,908,679	285,768	(3,004,507)	1,223,246	_	12,162	332,314	621,196	(815,589)	(14,226,899)	66,766	(14,160,133)	(14,975,722)

See accompanying notes to basic financial statements.

Notes to Basic Financial Statements

June 30, 2021

### (1) Summary of Significant Accounting Policies

The Commonwealth of Puerto Rico (the Commonwealth) was constituted on July 25, 1952 under the provisions of the Commonwealth's Constitution as approved by the people of Puerto Rico and the U.S. Congress. The Commonwealth's Constitution provides for the separation of powers of the executive, legislative, and judicial branches of the government. The Commonwealth assumes responsibility for general government, public safety, health, public housing and welfare, education, and economic development. On June 30, 2016, as a result of the current fiscal crisis that affects the Commonwealth (as further described below in Note 2 and Note 3), the Financial Oversight and Management Board for Puerto Rico (the Oversight Board), was established under the Puerto Rico Oversight, Management and Economic Stability Act (PROMESA) with broad powers to exercise budgeting and financial controls over the Commonwealth's fiscal affairs, including review and approval of certain governmental functions.

The accompanying basic financial statements of the Commonwealth are presented in conformity with U.S. Generally Accepted Accounting Principles (U.S. GAAP) for governments as prescribed by the Governmental Accounting Standards Board (GASB).

The accompanying basic financial statements present the financial position of the Commonwealth and its various funds and discretely presented component units, the results of operations of the Commonwealth and its various funds and discretely presented component units, and the cash flows of the proprietary funds.

### (a) Financial Reporting Entity

As required by U.S. GAAP, the financial reporting entity of the Commonwealth includes all departments, agencies, funds, functions, and public corporations that have been determined to meet the requirements for inclusion in the Commonwealth's financial reporting entity. The Commonwealth has considered all potential discretely presented component units for which it is financially accountable and other organizations for which the nature and significance of their relationship with the Commonwealth are such that exclusion would cause the Commonwealth's basic financial statements to be misleading or incomplete. The GASB has set forth criteria to be considered in determining financial accountability. These criteria include when the Commonwealth appoints a voting majority of an organization's governing body and it has (i) the ability to impose its will on that organization or (ii) the potential for the organization to provide specific financial benefits to, or impose specific financial burdens on, the Commonwealth. In situations where the Commonwealth has not appointed the voting majority of an organization's governing body, the GASB has then provided as criteria for financial accountability the fiscal dependency of such organizations on the Commonwealth and when there is a potential for the organization to provide specific financial burdens on, the Commonwealth.

### (b) Component Units

The basic financial statements of the component units discussed below have been included in the financial reporting entity either as blended component units or as discretely presented component units in accordance with GASB Statement No. 14, *The Financial Reporting Entity*, as amended by GASB Statement No. 39, *Determining Whether Certain Organizations Are Component Units—an amendment of GASB Statement No. 14* and GASB Statement No. 61, *The Financial Reporting Entity: Omnibus—an amendment of GASB Statements No. 14 and No. 34*.

### (i) Blended Component Units

The following entities, while legally separate from the Commonwealth, meet the blending criteria to be reported as part of the Primary Government as follows:

Employees' Retirement System of the Government of the Commonwealth of Puerto Rico (ERS) – ERS is a cost sharing, multiple employer defined benefit pension plan, that covers all regular

Notes to Basic Financial Statements
June 30, 2021

employees of the Commonwealth and its instrumentalities and of certain municipalities and component units not covered by their own retirement systems. On May 21, 2017, the Oversight Board—at the request of the Governor—commenced a Title III case for ERS by filing a petition for relief under Title III of PROMESA in the Title III Court. As discussed in Note 3, ERS has successfully completed its restructuring pursuant to a court-confirmed plan of adjustment under Title III of PROMESA.

After the enactment of Act 106-2017 on August 23, 2017, ERS is governed by a thirteen member board of trustees, composed of the Executive Director of the Puerto Rico Fiscal Agency and Financial Advisory Authority (FAFAA), who served as President of the Retirement Board of the Government of Puerto Rico's (the Retirement Board), the Secretary of the Department of Treasury (DOT) of the Commonwealth, the Director of the Office of Management and Budget of the Commonwealth (PROMB), the Director of the Office of Human Resources of the Commonwealth, a representative of the teachers from the Department of Education (DOE), a representative from the public corporations, a representative from the Judicial Branch, the President of the Federation of Mayors, the President of the Association of Mayors, and four representatives of the public interest. After August 23, 2017, ERS is administered by the Retirement Board which also administers the Employees' Retirement System of the Government of Puerto Rico and its Instrumentalities Medical Insurance Plan Contribution (ERS MIPC). ERS MIPC is an unfunded, cost sharing, multi-employer defined benefit other postemployment healthcare benefit plan provided by the Commonwealth to retired plan members. After the enactment of Act 106-2017, ERS operations have been limited to maintaining custody of the unliquidated assets that are pending to be transferred to the Commonwealth's General Fund after the legal proceedings under the Title III of PROMESA are completed. The Commonwealth's General Fund became the only recipient of the assets maintained under the custody of ERS. Therefore, the basic financial statements of ERS are blended in the Commonwealth's funds financial statements as a special revenue fund.

Ponce Authority (PA) (Previously Known as Port of the Americas Authority) - On August 12, 2016, the Governor signed into law Act No. 176-2016, known as "Law of the Ponce Authority", to amend various articles from Act No. 171-2002. Act No. 176-2016 re-named the Port of the Americas Authority to Ponce Authority, changed the PA's governance structure, and expanded its purposes, faculties, and powers, including through the creation of a new Coordinated Infrastructure Master Plan for the City of Ponce. After the enactment of Act No. 176-2016, PA is now governed by a seven member board co-presided by the Secretary of the Department of Economic Development and Commerce (DEDC) and the Director of the Ponce Territorial Order Office. The other members include (1) the Secretary of the Department of Natural and Environmental Resources (DNER), (2) an architect or certified planner, who is a resident of Ponce and appointed by the Governor with the consent of the Senate, (3) an economist, who is a resident of Ponce and appointed by the Governor with the consent of the Senate, (4) a civil engineer, who must be a resident of Ponce and appointed by the Mayor of Ponce with the consent of the Municipal Legislature, and (5) a small businesses representative, who must be a resident of Ponce and appointed by the Mayor of Ponce with the consent of the Municipal Legislature. The main purpose of the PA is the promotion, development, improvement, and operation of the large-scale container terminal in the city of Ponce, Puerto Rico. The PA must also prepare a coordinated master plan for the Infrastructure of Ponce. The Commonwealth provides financial support to the PA through legislative appropriations and its current existing debt is guaranteed by the Commonwealth pursuant to the provisions of Act No. 409 of September 22, 2004 (Act No. 409-2004). The Commonwealth continues to provide financial support

Notes to Basic Financial Statements
June 30, 2021

to this new entity. Therefore, PA's basic financial statements are blended in the Commonwealth's fund financial statements as a special revenue fund.

Ponce Ports Authority (PPA) — On December 12, 2011, Act No. 240 (Act No. 240-2011) was approved creating the PPA, with a seven member board composed of (1) the Secretary of the DEDC, (2) the director of the Ponce port, (3) three members to be appointed by the Governor with the consent of the Senate and (4) two members to be appointed by the Mayor of Ponce with the consent of the Ponce Municipal Legislature. PPA was created to continue the development of the container terminal formerly undertaken by Ponce Authority (PA) and to implement the facilities' future operations. Therefore, all the assets, rights, and duties of PA (with the exception of its existing debt) would be transferred to PPA. Effective fiscal year 2015, the PPA board was formed and operations started. However, as of June 30, 2021, the PA assets have not been transferred to PPA. On December 19, 2013, Act No. 156 was approved amending Act No. 240-2011 by, among other things, authorizing PPA to request a line of credit of up to \$60 million from GDB and establishing that the payment of such debt would be satisfied with annual Commonwealth's legislative appropriations starting in fiscal year 2015. As the total debt outstanding of PPA is payable from Commonwealth's legislative appropriations, PPA's basic financial statements are blended in the Commonwealth's fund financial statements as an enterprise fund.

Puerto Rico Fiscal Agency and Financial Advisory Authority (FAFAA) - On April 6, 2016, Act No. 21 (Act No. 21-2016) was approved creating FAFAA as an independent public corporation and government instrumentality with separate legal existence, fiscal and administrative autonomy, and independence from the Commonwealth. FAFAA was created for the purpose of acting as fiscal agent, financial advisor and reporting agent of the Commonwealth, its agencies, instrumentalities, subdivisions, public corporations and/or municipalities, and to assist such entities in confronting the fiscal and economic emergency that Puerto Rico is experiencing. The FAFAA assumed the fiscal agency and financial advisory responsibilities that were previously held by the Government Development Bank (GDB). On January 18, 2017, the Governor of Puerto Rico (the Governor) signed into law the Enabling Act of the Fiscal Agency and Financial Advisory Authority, Act No. 2-2017. This new law amended and replaced sections of the prior law that established FAFAA. Act No. 2-2017 expanded FAFAA's powers to include, among other things, sole responsibility to renegotiate, to restructure and/or to reach an agreement with creditors on all or part of the public debt or any other debt issued by any government entity. In addition, FAFAA is the entity in charge of the collaboration, communication and cooperation efforts between the Commonwealth and the Oversight Board, created under PROMESA.

The Board of Directors of FAFAA was initially composed of only one member appointed by the Governor but upon the enactment of Act No. 2-2017 the Board is now composed of five members: (1) FAFAA's Executive Director appointed by the Governor, (2) a representative of the Senate of Puerto Rico, (3) a representative of the House of Representatives of Puerto Rico who will be appointed by the President of each Legislative Body, and (4) two members appointed by the Governor. The members can only be replaced and/or removed by the entity who appointed them. The members of the Board of Directors will select a President, Vice-President, and Secretary among them. FAFAA does not have legal authority to issue bonds, notes, or any other debt instrument; however, it will be the principal financial advisor in future debt issuances of any instrumentality of the Commonwealth. FAFAA's annual budget will be assigned by the Legislature of Puerto Rico (the Legislature) with available funds from the General Fund, special assignments, or any other identified revenue.

Notes to Basic Financial Statements
June 30, 2021

Puerto Rico Health Insurance Administration (PRHIA) - PRHIA is governed by a board of directors, which, by law, is composed of eleven members (six compulsory members and five discretionary members). The compulsory members are the Secretary of the Department of Health (PRDOH) of the Commonwealth, the Secretary of the DOT of the Commonwealth, the Director of the PROMB, the Executive Director of FAFAA, the Insurance Commissioner of Puerto Rico, and the Administrator of the Administration of Services of Mental Health and Addiction. The five discretionary members are appointed by the Governor, with the advice and consent of the Senate. The board of directors' president is designated by the Governor and all discretionary board members are executives in a trustworthy position. PRHIA was created for the purpose of implementing, administering, and negotiating a health insurance system through contracts with insurance underwriters to provide quality medical and hospital care to low income individuals (via the Medicaid program administered and funded primarily by the Centers for Medicare and Medicaid Services through a memorandum of understanding with the PRDOH); and also to employees of the Commonwealth, Municipalities and policemen who voluntarily subscribe to the Puerto Rico health insurance medical plan in exchange for a fee paid by them through payroll deductions. PRHIA also recovers its operating costs through charges made to Municipalities and a rebate program with pharmacies where PRHIA retains 100% of the income derived from this program. Since 2015, the Commonwealth appropriates funds from its general fund budget to provide resources for the payment of principal and interest on PRHIA's line of credit obligation, which is the total debt outstanding of PRHIA. Therefore, PRHIA's basic financial statements are blended in the Commonwealth's fund financial statements as a major enterprise fund.

Puerto Rico Infrastructure Financing Authority (PRIFA) - PRIFA is governed by a seven member board comprised of five members appointed by the board of directors of the FAFAA, the Secretary of the DOT and one member appointed by the Governor. The members of PRIFA's board of directors are executives in trustworthy positions, named and supervised by the Governor. The President is appointed by the Governor from among its members. PRIFA is a financing authority whose responsibilities are to provide financial, administrative, consulting, technical, advisory, and other types of assistance to other component units and governmental instrumentalities of the Commonwealth, which are authorized to develop infrastructure facilities and to establish alternate means for financing them. PRIFA's total debt outstanding, mostly Special Tax Revenue Bonds comprising over 95% of its total debt, is payable from federal excise taxes levied on the rum and other articles produced in Puerto Rico and sold in the United States, which taxes are collected by the U.S. Department of the Treasury and returned to the Commonwealth. The Special Tax Revenue Bonds is payable from Commonwealth legislative appropriations. Therefore, PRIFA's basic financial statements are blended in the Commonwealth's fund financial statements as a special revenue, debt service and capital project fund. As discussed in Note 3, PRIFA has successfully completed its restructuring pursuant to a court-approved qualified modification under Title VI of PROMESA, which became effective on March 15, 2022.

Puerto Rico Maritime Shipping Authority (PRMSA) – PRMSA is governed by the Executive Director of FAFAA. The operations of PRMSA have been limited to processing the remaining legal requirements resulting from the sale of certain maritime operations formerly owned and operated by PRMSA. Such legal requirements consist solely of servicing the long-term debt that remained in PRMSA after the sale. The Commonwealth should annually appropriate funds in its general operating budget to provide for the payment of principal and interest on such debt, which is the total debt outstanding. Therefore, PRMSA's basic financial statements are blended in the Commonwealth's fund financial statements as a debt service fund.

Notes to Basic Financial Statements
June 30, 2021

Puerto Rico Medical Services Administration (PRMeSA) – PRMeSA is governed by a ten member board comprised of the Secretary of the PRDOH (who serve as the Chairman), the Dean of the Medical Sciences Faculty of the University of Puerto Rico (UPR), the President of the board of directors of the Puerto Rican League Against Cancer, the Mayor of the Municipality of San Juan, the Administrator of the State Insurance Fund Corporation, the Administrator of the Administration of Mental Health and Addiction Services, the President of the Medical Policy and Administration Committee, the Secretary of the Department of Family, and two members appointed by the Secretary of the PRDOH. PRMeSA's purpose is to plan, organize, operate, and administer the Commonwealth's centralized health services, and provide support for the hospital and other functions, offered by the member institutions and users of the medical complex known as the Puerto Rico Medical Center. The Commonwealth should annually appropriate funds from its general operating budget to provide for the payment of principal and interest of its debt, which is the total debt outstanding of PRMeSA. Therefore, PRMeSA's basic financial statements are blended in the Commonwealth's fund financial statements as a major enterprise fund.

Puerto Rico Sales Tax Financing Corporation (Known as COFINA, its Spanish Acronym) – COFINA was created under Act No. 91-2006, as amended by the Legislature. COFINA was originally created for the purpose of financing the payment, retirement, or defeasance of certain debt obligations of the Commonwealth outstanding as of June 30, 2006 (the 2006 Appropriation Debt). During 2009, the Legislature expanded the purposes of COFINA to assist in funding operational expenses of the Commonwealth for 2009 through 2012, to the extent included in the annual budget of the Commonwealth. As of June 30, 2020, the board of directors of COFINA is comprised of three members appointed by the Governor. Because COFINA's Sales Tax Revenue Bond obligations have historically been repaid with the Commonwealth's sales and use taxes as described in Note 11, its basic financial statements are blended in the Commonwealth's fund financial statements as a major special revenue and major debt service fund. As discussed in Note 3, COFINA has successfully completed its restructuring pursuant to a court-confirmed plan of adjustment under Title III of PROMESA, which became effective on February 12, 2019.

Puerto Rico System of Annuities and Pensions for Teachers (TRS) – TRS is a single employer trust created by the Legislature for the purpose of providing pension and other benefits to all teachers of the DOE, all pensioned teachers, all teachers transferred to an administrative position in the DOE, and those who practice in private institutions accredited by the Department of Education (DOE) who elect to become members. TRS provides retirement, death, and disability benefits. After the enactment of Act 106-2017 on August 23, 2017, TRS is governed by the same board of trustees as ERS and is administered by the Retirement Board, which also administers the Puerto Rico System of Annuities and Pensions for Teachers Medical Insurance Plan Contribution (TRS MIPC). TRS MIPC is an unfunded, cost-sharing, multi-employer defined benefit other postemployment healthcare benefit plan provided by the Commonwealth to retired teachers of the DOE and retired employees of TRS Administration. After the enactment of Act 106-2017, TRS operations are limited to maintaining custody of the unliquidated assets that are pending to be transferred to the Commonwealth's General Fund. The Commonwealth's General Fund became the only recipient of the assets maintained under the custody of TRS. Therefore, the basic financial statements of TRS are blended in the Commonwealth's funds financial statements as a special revenue fund.

Public Buildings Authority (PBA) – PBA is governed by a seven member board comprised of the Secretary of the Department of Transportation and Public Works (DTPW), the Secretary of the DOE, the President of the GDB, and four members appointed by the Governor with the advice and consent of the Senate. As provided under Act No. 2-2017, the board member position previously occupied by the President of the GDB is currently held by the Executive Director of FAFAA as of January 18,

Notes to Basic Financial Statements
June 30, 2021

2017. PBA is a legally separate entity, whose activities are blended within the Primary Government because it exists to construct, purchase, or lease office, school, health, correctional, social welfare, and other facilities to the Commonwealth's departments, component units, and instrumentalities. Bonds issued by the PBA to finance such facilities are payable from the rent revenues of certain government facilities leased by PBA and are further supported by a guarantee of the Commonwealth. Therefore, the basic financial statements of the PBA are blended in the Commonwealth's fund financial statements as a special revenue, debt service, and capital project fund. As discussed in Note 3, PBA has successfully completed its restructuring pursuant to a court-confirmed plan of adjustment under Title III of PROMESA, which became effective on March 15, 2022.

Retirement System for the Judiciary of the Commonwealth of Puerto Rico (JRS) – JRS is a single employer defined benefit plan that covers all active judges or retired judges of the judiciary branch of the Commonwealth. After the enactment of Act 106-2017 on August 23, 2017, JRS is governed by the same board of trustees as ERS and is administered by the Retirement Board. After the enactment of Act 106-2017, JRS operations are limited to maintaining custody of the unliquidated assets that are pending to be transferred to the Commonwealth's General Fund. The Commonwealth's General Fund became the only recipient of the assets maintained under the custody of JRS. Therefore, the basic financial statements of JRS are blended in the Commonwealth's funds financial statements as a special revenue fund.

Special Communities Perpetual Trust (SCPT) – SCPT is governed by a board of directors composed of eleven members: the Secretary of the Department of Housing of the Commonwealth (the Commonwealth DOH), the Secretary of the DTPW of the Commonwealth, the Coordinator for the Social and Economic Financing of the Special Communities, one Mayor of a municipality of Puerto Rico, one community leader resident in one special community, four private citizens representing the public interest, and two public employees. All members of the board of directors are appointed by the Governor. SCPT's principal purpose is to fund development projects that address the infrastructure and housing needs of the underprivileged communities. Over the years since its inception, SCPT has seen its revenue sources diminish as its principal assets, mortgage loans, are being fully reserved. SCPT had accumulated debt with the GDB, which is payable from Commonwealth Legislative appropriations. Therefore, SCPT's basic financial statements are blended in the Commonwealth's fund financial statements as a special revenue fund.

The Children's Trust - The Children's Trust is governed by a seven member board comprised of the Governor, who designates the president of the board, the Executive Director of FAFAA, the Director of the PROMB, the Secretary of Justice of the Commonwealth, and three private citizens appointed by the Governor with the advice and consent of the Senate. The Children's Trust's sole operation consists of providing financial assistance principally to the Commonwealth's departments to carry out projects aimed at promoting the wellbeing of families, children, and youth of Puerto Rico. especially in the areas of education, recreation, and health. The operation of the Children's Trust is financed with the moneys being received by the Commonwealth from a global settlement agreement (GSA) dated November 23, 1998, between certain tobacco companies and certain states, territories, and other jurisdictions of the United States of America, including the Commonwealth. The GSA calls for annual payments through the year 2025, which will vary due to inflationary and volume adjustments. After 2025, the tobacco companies should continue making contributions in perpetuity. As the Children's Trust provides financial assistance entirely or almost entirely to the Commonwealth's departments and its total debt outstanding is being repaid with the GSA resources received by the Commonwealth, its basic financial statements are blended in the Commonwealth's fund financial statements as a special revenue and debt service fund.

Notes to Basic Financial Statements
June 30, 2021

University of Puerto Rico Comprehensive Cancer Center (UPRCCC) - UPRCCC is governed by a nine member board comprised of four ex officio members: the President of the UPR, the Chancellor of Medical Sciences Campus of the UPR, the Secretary of the PRDOH, and the Dean of the UPR School of Medicine. The remaining five members must be citizens of Puerto Rico who have shown commitment to the fight against cancer, and are appointed by the Governor with the approval of the Commonwealth Senate with the following criteria: two members from the investigative studies or cancer treatment community; one member with experience in management, finance, or business administration, or with previous experience managing hospitals or medical investigation clinics; one member who is a cancer patient; and one member who will be a member of the "Liga Puertorriqueña Contra el Cancer." The Commonwealth provides financial support to UPRCCC through legislative appropriations. The UPRCCC was created by Act No. 230 of August 26, 2004 (Act No. 230-2004), to be the governmental entity principally responsible to execute public policy related to the prevention, orientation, investigation, and treatment of cancer in Puerto Rico. On October 31, 2013, Act No. 128 (Act No. 128-2013) was approved amending Act No. 230-2004 in order to specifically establish that beginning with fiscal year 2015, annual Commonwealth legislative appropriations of \$15 million could be made available to cover the debt service of the obligations incurred by the UPRCCC in its capital related projects, particularly the construction of its medical and hospital facilities. Prior to Act No. 128-2013, Act No. 230-2004 was not conclusive as to the revenue source from which to repay the aforementioned debt service. As the total debt outstanding is payable from the Commonwealth's legislative appropriations, UPRCCC's basic financial statements are blended in the Commonwealth's fund financial statements as a special revenue fund.

The COFINA Debt Service Fund, the COFINA Special Revenue Fund and the ERS Special Revenue Fund are presented as major governmental funds, while PRMeSA and PRHIA are presented as major enterprise funds. All the other blended component units are reported in the nonmajor governmental funds column, except for PPA, which is reported in the nonmajor enterprise funds column. Complete basic financial statements of the blended component units can be obtained directly by contacting their respective administrative offices at:

Employees' Retirement System of the Government of the Commonwealth of Puerto Rico
P.O. Box 42003 – Minillas Station
San Juan, PR 00940-2203

Ponce Authority
P .O. Box 195534
San Juan, PR 00919-5534

Ponce Ports Authority P.O. Box 7051 Ponce, PR 00752

Puerto Rico Fiscal Agency and Financial Advisory Authority P.O. Box 42001 San Juan, PR 00940-2001

Puerto Rico Health Insurance Administration P.O. Box 195661 San Juan, PR 00919-5661 Puerto Rico Sales Tax Financing Corporation P.O. Box 42001 San Juan, PR 00940-2001

Puerto Rico System of Annuities and Pensions for Teachers P.O . Box 191879 San Juan, PR 00919-1879

Public Buildings Authority P.O. Box 41029- Minillas Station San Juan, PR 00940-1029

Retirement System for the Judiciary of the Commonwealth of Puerto Rico P.O. Box 42003- Minillas Station San Juan, PR 00940-2203

Special Communities Perpetual Trust P.O . Box 42001 San Juan, PR 00940-2001

Notes to Basic Financial Statements
June 30, 2021

Puerto Rico Infrastructure Financing Authority P .O. Box 41207 Minillas Station San Juan. PR 00940

Puerto Rico Maritime Shipping Authority P .O . Box 42001 San Juan, PR 00940-2001

Puerto Rico Medical Services Administration P .O. Box 2129 San Juan, PR 00922-2129 The Children's Trust P.O. Box 42001 San Juan, PR 00940-2001

University of Puerto Rico Comprehensive Cancer Center PMB 711, 89 De Diego Ave., Suite 105 San Juan, PR 00927-6346

### (ii) Discretely Presented Component Units

The discretely presented component units described below, all legally separate entities, consistent with GASB Statement No. 14, as amended by GASB Statements No. 39 and No. 61, are discretely presented in the basic financial statements principally because of the nature of the services they provide, the Commonwealth's ability to impose its will, principally through the appointment of their governing authorities, and because the discretely presented component units provide specific financial benefits to, or impose financial burdens on, the Commonwealth (with the exception of Culebra Conservation and Development Authority and the Puerto Rico Science, Technology and Research Trust, which do not meet all these criteria, but the Commonwealth has determined it would be misleading to exclude them from the Commonwealth's financial reporting entity). These discretely presented component units are not blended with the Primary Government because they do not provide services entirely, or almost entirely to the Primary Government, their governing board is not substantively the same as that of the Primary Government, the Primary Government does not have any operational responsibilities over them, and they do not have total debt outstanding being repaid entirely or almost entirely with resources of the Primary Government. These discretely presented component units have been classified by management between major and nonmajor discretely presented component units. A major discretely presented component unit is determined by the Commonwealth based on the nature and significance of its relationship to the Primary Government. This determination is based on the evaluation of the following factors: a) the services provided by the discretely presented component unit to the citizenry are such that separate reporting as a major discretely presented component unit is considered to be essential to financial statement users, b) there are significant transactions with the Primary Government, or c) there is a significant financial benefit or burden relationship with the Primary Government. If a discretely presented component unit is expected to meet some of these considerations for inclusion as major discretely presented component unit in a future year, the Commonwealth may elect to report it as such.

### Major Discretely Presented Component Units

Government Development Bank for Puerto Rico (GDB) – Prior to March 23, 2018, when GDB ceased operating and commenced an orderly winddown of its operations, GDB acted as fiscal agent, depository of funds, disbursing agent, investor and financial advisor for the Commonwealth, its public corporations, and municipalities in connection with the issuance of bonds and notes; and it also issued warranties to third parties, made loans, and advanced funds predominantly to the Commonwealth's departments, component units, and municipalities. Act No. 21-2016, known as the "Puerto Rico Emergency Moratorium and Financial Rehabilitation Act" (the Moratorium Act), created FAFAA to assume GDB's role as fiscal agent, financial advisor and reporting agent for the Commonwealth, its instrumentalities, and municipalities. This new fiscal agency and advisory authority commenced its functions as described above immediately upon the Moratorium Act's

Notes to Basic Financial Statements
June 30, 2021

enactment. The Moratorium Act did not have an impact on the designation of GDB as a major discretely presented component unit for fiscal year 2021. GDB completed a debt restructuring pursuant to the GDB Qualifying Modification under Title VI of PROMESA, which became effective on November 29, 2018. For additional information regarding GDB's Qualifying Modification under Title VI of PROMESA, refer to Note 3.

Puerto Rico Aqueduct and Sewer Authority (PRASA) – PRASA is governed by a nine member board comprising of six members appointed by the Governor with the advice and consent of the Senate (including the President of the Puerto Rico Planning Board), the Executive President of the Puerto Rico Electric Power Authority (PREPA), the Executive Director of Mayors' Federation, and the Executive Director of Mayors' Association. PRASA owns and operates the Commonwealth's system of public water supply and sanitary sewer facilities. PRASA is authorized, among other things, to borrow money and issue revenue bonds for any of its corporate purposes. The Commonwealth previously guaranteed the principal and interest payments of certain outstanding bonds and of all future bonds issued to refinance those outstanding bonds at the date of refinancing. Act No. 45-1994 was later amended to include other loans under the Clean Water State Revolving Funds Program (SRFP) and under the USDA Rural Development Program. All bonds and loans previously guaranteed under Act No. 45-1994 have been restructured or refinanced to eliminate any Commonwealth guarantee. The Commonwealth historically provided certain financial support to PRASA through legislative appropriations for debt service of its Public Finance Corporation (PFC) notes, which are contingent upon such appropriation.

Puerto Rico Electric Power Authority (PREPA) – PREPA is governed by a seven member board, six of which are appointed by the Governor and one member is an elected consumer representative. PREPA is responsible for conserving, developing, and utilizing the power resources in order to promote the general welfare of Puerto Rico and owns and operates the Commonwealth's electrical power generation, transmission, and distribution system. The Commonwealth is entitled to receive contributions in lieu of taxes from PREPA. On July 2, 2017, the Oversight Board—at the request of the Governor—commenced a Title III case for PREPA by filing a petition for relief under Title III of PROMESA in the Title III Court.

Puerto Rico Highways and Transportation Authority (PRHTA) – PRHTA is governed by a seven member board comprised of the Secretary of DTPW (serving as the President of the board), the President of the Planning Board (PRPB), the Secretary of the DOT, the Executive Director of FAFAA, and three other members from the private sector appointed by the Governor with the advice and consent of the Senate. The PRHTA has broad powers to carry out its responsibilities in accordance with DTPW's overall transportation policies. These powers include, among other things, the complete control and supervision of any highway facilities constructed, owned, or operated by the PRHTA (including the ability to set tolls for the use of the highway facilities subject to compliance with certain public hearing requirements), and the power to issue bonds, notes, or other obligations. The PRHTA plans and manages the construction of all major projects relating to the Commonwealth's toll highway system, undertakes major repairs, and maintains the toll ways. On May 21, 2017, the Oversight Board—at the request of the Governor—commenced a Title III case for PRHTA by filing a petition for relief under Title III of PROMESA in the Title III Court. As discussed in Note 3 and Note 15, PRHTA has successfully completed its restructuring pursuant to a court-confirmed plan of adjustment under Title III of PROMESA, which became effective on December 6, 2022.

State Insurance Fund Corporation (SIFC) – SIFC is governed by a seven member board appointed by the Governor with the advice and consent of the Senate. The board is comprised of the Commissioner of Insurance of Puerto Rico, an officer from the Department of Labor and Human

Notes to Basic Financial Statements
June 30, 2021

Resources (DLHR) of the Commonwealth, an officer from the PRDOH, a representative of the employers' interest, a representative of the employees' interest, and two members without any of these interests. One of these members is appointed by the Governor as president of the board for a period of six years. The three public officials are appointed for a period of five years, and the rest of the members for four, three, two, and one year, respectively. SIFC provides workers' compensation and disability insurance to public and private employees. The Commonwealth has access to SIFC's resources.

University of Puerto Rico (UPR) – The UPR is governed by a thirteen member Governing Board, nine of which are appointed by the Governor and confirmed by the Senate of Puerto Rico. The remaining members of the Governing Board consist of two tenured professors and two full time students. The Secretary of the DOE becomes an ex officio member of the governing board. The Commonwealth provides financial support to the UPR through legislative appropriations.

Nonmajor Discretely Presented Component Units

Agricultural Enterprises Development Administration (AEDA) – AEDA is governed by the Secretary of Agriculture of the Commonwealth. The purpose of AEDA is to provide a wide variety of services and incentives to the agricultural sector. The Commonwealth has the ability to impose its will on AEDA. The Commonwealth provides financial support to AEDA through legislative appropriations.

Automobile Accidents Compensation Administration (AACA) – AACA is governed by a Cabinet Member, and a four member board appointed by the Governor with the advice and consent of the Senate. The AACA operates a system of compulsory insurance coverage for all registered motor vehicles and compensates citizens for injuries arising from motor vehicle accidents. The Commonwealth has the ability to significantly influence rates charged by the AACA. The Commonwealth has access to AACA's resources.

Cardiovascular Center Corporation of Puerto Rico and the Caribbean (CCCPRC) – CCCPRC is governed by a seven member board comprised of the Secretary of the PRDOH, the Director of the Medical Sciences Campus of the UPR, the Executive Director of the PRMeSA, and four additional members appointed by the Governor with the advice and consent of the Senate, one of which should be from the Cardiology Society of Puerto Rico and another a member of a cardiology foundation properly registered in the Department of State of the Commonwealth. The purpose of the CCCPRC is to provide special treatment to patients suffering from cardiovascular diseases. The Commonwealth provides financial support to the CCCPRC through legislative appropriations.

Center of Diabetes for Puerto Rico (CDPR) – CDPR is governed by a nine member board, which includes the Secretary of the PRDOH, the dean of the School of Medical Sciences of the UPR, the other seven members are appointed by the Governor. The CDPR was created to be responsible for the planification, organization, operation and administration of investigative services, orientation, prevention, and treatments of diabetes in Puerto Rico. The Commonwealth provides financial support to the CDPR through legislative appropriations.

Company for the Integral Development of the "Península de Cantera" (CIDPC) – CIDPC is governed by an eleven member board, of which six members are appointed by the Governor and five members are appointed by the Mayor of the Municipality of San Juan. The CIDPC was created to establish and implement a comprehensive development plan for the Península de Cantera area. Its main function is to supervise and coordinate governmental efforts and promote and manage private sector initiatives for the improvements and rehabilitation of the aforementioned area. The Commonwealth generally provides financial support to the CIDPC.

Notes to Basic Financial Statements
June 30, 2021

Corporation for the "Caño Martín Peña" ENLACE Project (CPECMP) – CPECMP was created for the purpose of coordinating the public policy related to the rehabilitation of the Caño Martín Peña area. The CPECMP is governed by a board of directors of thirteen members of which seven members are appointed by the Governor and six members are appointed by the Mayor of the Municipality of San Juan. The Commonwealth generally provides financial support to the CPECMP through legislative appropriations.

Culebra Conservation and Development Authority (CCDA) – CCDA was created to formulate and administer the program and plan for the conservation, use, and development of natural resources of the Municipality of Culebra. The CCDA is administered through a board of directors comprised of five members, including the Mayor of the Municipality of Culebra and four additional members appointed by the Mayor of the Municipality of Culebra and confirmed by the municipal legislature. The administration and operations of the CCDA are conducted by an executive director elected by the board of directors. The Commonwealth provides financial support to the CCDA through legislative appropriations. Although CCDA's board of directors is not appointed by the Commonwealth and it is not fiscally dependent on the Commonwealth, the Commonwealth believes it would be misleading to exclude it from its reporting entity, given the financial support provided by the Commonwealth.

Economic Development Bank for Puerto Rico (EDB) – EDB is governed by a nine member board comprised of the Executive Director of FAFAA, who is the Chairman, the Secretary of Agriculture of the Commonwealth, the Secretary of the DEDC, the Director of the PROMB, the Secretary of the DOT, and four members representing the private sector and appointed by the Governor with the advice and consent of the Senate. Private sector members are appointed for a maximum period of three years. The EDB is responsible for the promotion and development of the private sector economy of the Commonwealth. This purpose is to be met by granting direct loans, loan guarantees, loan participation, and/or direct investments to any person or business organization devoted to manufacturing, agriculture, trade, tourism, or other service enterprises with preference, but not limited to economic activities that may have the effect of substituting imports. The Commonwealth has the ability to impose its will on the EDB.

Farm Insurance Corporation of Puerto Rico (FICPR) – FICPR is governed by a five member board comprised of the Secretary of Agriculture of the Commonwealth, the Dean of the Agricultural Sciences Faculty of the UPR Mayaguez Campus, a representative of the FAFAA, and two bona fide farmers appointed by the Governor with the advice and consent of the Senate. The purpose of the FICPR is to provide insurance to farmers against losses in their farms caused by natural disasters. The Commonwealth has the ability to impose its will on the FICPR.

Fine Arts Center Corporation (FACC) – FACC is governed by a nine member board comprising of the President of the Musical Arts Corporation (MAC) and eight members appointed by the Governor. FACC was created with the purpose of administering the Fine Arts Center. The Commonwealth provides financial support to FACC through legislative appropriations.

Government Development Bank Debt Restructuring Authority (DRA) – DRA is a statutory public trust and governmental instrumentality of the Commonwealth created pursuant to Act No. 109 of August 24, 2017, as amended, known as the GDB Restructuring Act, which was enacted for the purpose of facilitating the restructuring of GDB's indebtedness and release of certain claims against GDB pursuant to a largely consensual debt restructuring process under Title VI of PROMESA. The DRA is independently operated and governed by a three member board of trustees who are appointed by, and serve at the pleasure of, the Governor. The Commonwealth has the ability to impose its will on the DRA.

Notes to Basic Financial Statements
June 30, 2021

Institute of Puerto Rican Culture (IPRC) – IPRC is governed by a nine member board comprised of the President of MAC and eight members appointed by the Governor with the advice and consent of the Senate. The IPRC is responsible for implementing the public policy related to the development of Puerto Rican arts, humanities, and culture. The Commonwealth provides financial support to the IPRC through legislative appropriations.

Institutional Trust of the National Guard of Puerto Rico (ITNGPR) – ITNGPR is governed by a seven member board comprised of the Adjutant General of the Puerto Rico National Guard, the Executive Director of FAFAA, the Secretary of Justice of the Commonwealth, three members of the military from the Puerto Rico National Guard, and one representative from the community appointed by the Governor. ITNGPR's purpose is to provide life insurance, retirement benefits, and economic assistance to the active and retired members of the Puerto Rico National Guard and their families. The Commonwealth has the ability to impose its will on the ITNGPR.

Land Authority of Puerto Rico (LAPR) – LAPR is governed by a five member board comprised of the Secretary of Agriculture of the Commonwealth and four members appointed by the Governor. LAPR was created to carry out the provisions of the Land Law of Puerto Rico, principally geared to the agricultural development of Puerto Rico. LAPR maintains debt that is payable from Commonwealth's appropriations and funds generated by LAPR operations.

Local Redevelopment Authority of the Lands and Facilities of Naval Station Roosevelt Roads (LRA) – LRA is governed by a nine member board comprised of the Secretary of Economic Development and Commerce of the Commonwealth, who is the Chairman, two members appointed by the Mayor of the Municipality of Ceiba, one member appointed by the Mayor of the Municipality of Naguabo, one member appointed by the President of the Senate, one member appointed by the Speaker of the House of Representatives and three additional members appointed by the Governor, all to possess known interest and expertise in the areas of planning; commercial, tourism, residential, and institutional development; real estate; tourism and recreational facilities administration; and infrastructure projects' management. The LRA is responsible for the implementation of the reuse and redevelopment plan for the former Navy Station of Roosevelt Roads located in Ceiba, Puerto Rico. Some of the activities involved in these redevelopment plans include the direction, supervision, regulation, and maintenance of the economic development on the land and facilities formerly occupied by the U.S. Navy. The Commonwealth generally provides financial support to the LRA through legislative appropriations.

Musical Arts Corporation (MAC) – MAC is governed by a seven member board appointed by the Governor with the advice and consent of the Senate. MAC was created to promote the development of the arts and cultural programs of the Commonwealth. The Commonwealth provides financial support to MAC through legislative appropriations.

Public Corporation for the Supervision and Deposit Insurance of Puerto Rico Cooperatives (PCSDIPRC) – PCSDIPRC is governed by a nine member board comprised of the Administrator of the Cooperative Development Administration, the Commissioner of Financial Institutions of Puerto Rico, the Secretary of the DOT, the Inspector of Cooperatives, three citizens representing the cooperative movement, one representative of the Puerto Rico Cooperatives League, and one private citizen representing the public interest. PCSDIPRC has the responsibility of providing to all the cooperatives and the Federation of Cooperatives of Puerto Rico insurance coverage over the stocks and deposits, and for monitoring the financial condition of the insured cooperatives, and the uninsured cooperatives when requested by the Inspector of Cooperatives. The Commonwealth has the ability to impose its will on PCSDIPRC.

Notes to Basic Financial Statements
June 30, 2021

Puerto Rico Conservatory of Music Corporation (PRCMC) – PRCMC is governed by a seven member board appointed by the Governor, with the advice and consent of the Senate. The PRCMC is responsible for providing the Puerto Rican community and especially its youths with the required facilities to educate and perfect their musical skills, including secondary education programs for developing musical arts. It prepares the artistic element that nourishes the Puerto Rico Symphony Orchestra and other musical organizations, and coordinates the governmental efforts to interested industries, private enterprises, and private citizens. The Commonwealth occasionally provides financial support to the PRCMC through legislative appropriations.

Puerto Rico Convention Center District Authority (PRCCDA) - PRCCDA is governed by a nine member board of directors comprised of three members from the public sector and six members from the private sector. The public sector members comprise the Secretary of Economic Development and Commerce of the Commonwealth, who is the Chairman, the Director of the PROMB, and the Executive Director of FAFAA. The private sector members are individuals having experience in the areas of hotel operations, tourism, real estate, convention centers, and at least one with financial expertise who are appointed by the Governor with the advice and consent of the Senate. PRCCDA was created to be responsible, for improving, developing, managing, and operating the property and improvements within the Puerto Rico Convention Center District (the District) geographical area. PRCDA has the power to finance all the improvements to be developed through the issuance of bonds and the imposition of assessments against the owners or lessees of land within the District who benefit from the Convention Center and other improvements. Also, PRCCDA promotes the development, construction, expansion, and improvement of the Puerto Rico Convention Center (Convention Center). Bahía Urbana, and the Jose Miguel Agrelot Coliseum (the Coliseum). The administration, operation and management of the Convention Center and the Coliseum are carried out by a third-party private entity, under PRCCDA's responsibility. Bahía Urbana is administered by PRCCDA's management. The Commonwealth provides financial support to the PRCCDA through legislative appropriations. As discussed in Note 3, PRCCDA has successfully completed its restructuring pursuant to a court-approved qualified modification under Title VI of PROMESA, which became effective on March 15, 2022.

Puerto Rico Destination Marketing Corporation (DMO) - DMO was created under the provisions of Act No. 17 of March 30, 2017, known as the Act for the Promotion of Puerto Rico as Destination. The purpose of Act No. 17 was to combine within the organization the sales and marketing efforts performed by the Puerto Rico Convention Bureau for the groups and convention segment, and those performed by PRTC for the leisure segment in order to unify the brand and provide consistency in the efforts to attract visitors and increase the exposure of Puerto Rico as a tourist destination worldwide. The DMO is governed by a thirteen member board comprised of three ex officio members: the Secretary of the DEDC, the Executive Director of the PRTC, the Executive Director of the PRCCDA; two members representing the Legislature, one appointed by the President of the Senate of Puerto Rico and one appointed by the Speaker of the House of Representatives; seven members representing the tourism industry, one member of the board of directors or a chief executive of the Puerto Rico Hotel and Tourism Association, Inc., one chief or executive or a member of the governing body of the Puerto Rico Convention Bureau, Inc., one chief executive or member of the board of directors of the contractor hired by the Public-Private Partnership for the administration and operation of the Luis Muñoz-Marín International Airport, one member of the Paradores de Puerto Rico Owners' Association, as determined by the governing body of such organizations, three members appointed by the Governor of Puerto Rico with the advice and consent of the Senate and the House of Representatives of Puerto Rico, from a list of candidates to be submitted by a Committee on Appointments created and constituted by members of the board of directors of the DMO who are not

Notes to Basic Financial Statements
June 30, 2021

representatives of government entities; and one member appointed by the Governor who is a member, director, or chief executive of a nonprofit organization committed to the visitor economy and to the transformation of Puerto Rico into a world destination as an economic and social development strategy. The Commonwealth provides financial support to the DMO through legislative appropriations.

Puerto Rico Industrial Development Company (PRIDCO) – PRIDCO is governed by a seven member board comprised of the Secretary of Economic Development and Commerce of the Commonwealth, who is the Chairman, the Secretary of the DOT, the Executive Director of FAFAA, the President of the Puerto Rico Planning Board (PRPB), and three members from the private sector appointed by the Governor with the advice and consent of the Senate. The private sector members are appointed for a period of four years. PRIDCO administers the Commonwealth's sponsored economic development program by providing facilities, general assistance, and special incentive grants to manufacturing companies operating in Puerto Rico. PRIDCO has issued interim notes and revenue bonds to finance manufacturing plants and other facilities. Rentals derived from the leasing of specified facilities of PRIDCO are used for the payment of PRIDCO's revenue bonds. PRIDCO maintains debt that is payable from Commonwealth's appropriations. The Commonwealth generally provides financial support to PRIDCO through legislative appropriations and has the ability to impose its will on PRIDCO.

Puerto Rico Industrial, Tourist, Educational, Medical, and Environmental Control Facilities Financing Authority (known as AFICA, its Spanish acronym) – AFICA is governed by a seven-member board comprised of the Executive Director of PRIDCO, the Executive Director of FAFAA, the Executive Director of PRIFA, the Executive Director of the Puerto Rico Tourism Company (PRTC), the President of the Environmental Quality Board (EQB), and two private citizens appointed by the Governor. AFICA is authorized to issue revenue bonds to finance industrial, tourist, environmental control, medical, and educational facilities in Puerto Rico and the United States of America for use by private companies, nonprofit entities, or governmental agencies. The bonds are payable solely from collections from such private companies, nonprofit entities, or governmental agencies, and do not constitute debt of the Commonwealth or any of its other component units. The Commonwealth has the ability to impose its will on AFICA.

Puerto Rico Integrated Transit Authority (PRITA) - PRITA is governed by a nine member board comprised of the Secretary of the DTPW, who serves as Chairman, the Executive Director of PRHTA, the President of the PRPB, the Director of PROMB, the Executive Director of FAFAA, two additional members from the private sector appointed by the Governor with the advice and consent of the Senate and two other members representing entities within the Metropolitan Planning Organization, who are selected through the vote from its own Board of Directors. PRITA was created by Act No. 123 of August 3, 2014 (Act No. 123-2014) for the purpose of implementing a uniform public policy on collective, road and maritime transportation, and with it the integration of the operations, assets, rights, obligations, and funds of PRHTA's urban train, the Puerto Rico Metropolitan Bus Authority (PRMBA) and the Puerto Rico and Municipal Islands Maritime Transport Authority (PRMIMTA). As of June 30, 2021, full transfer of responsibility from PRHTA and the transit agencies to PRITA has not been fully completed due to the lack of available resources, mostly due to the Commonwealth's fiscal deficit. Despite this, there has been some progress in the integration as several bus routes previously managed by PRMBA are now managed by PRITA for management in 2015. The Commonwealth generally provides financial support to PRITA through legislative appropriations and PRITA will transfer the necessary funds to the PRHTA, PRMBA and PRMIMTA, when they are

Notes to Basic Financial Statements
June 30, 2021

engaged in construction, operations and maintenances of Mass, Rail and Maritime Transportation Facilities.

Puerto Rico Land Administration (PRLA) – PRLA is governed by an eleven member board comprised of the Secretary of Economic Development and Commerce of the Commonwealth, who serves as President, the President of the PRPB, who serves as Vice President, the Secretary of the DOT, the Secretary of Agriculture of the Commonwealth, the Secretary of DTPW of the Commonwealth, the Secretary of Housing of the Commonwealth, the Executive Director of PRIDCO, and four members appointed by the Governor with the advice and consent of the Senate. The PRLA acquires parcels of land on behalf of government instrumentalities through negotiation or expropriation for future development or for reserve. The Commonwealth provides financial support to the PRLA through legislative appropriations.

Puerto Rico and Municipal Islands Maritime Transport Authority (PRMIMTA) – PRMIMTA is governed by a five member board comprised of the Secretary of DTPW, who serves as President, the Executive Director of the Puerto Rico Ports Authority, the Mayors of Vieques and Culebra, and one additional member appointed by the Governor. The operations of PRMIMTA consist of administering and operating the maritime transportation services between San Juan, Fajardo, Vieques, and Culebra. The Commonwealth generally provides financial support to PRMIMTA through legislative appropriations. Act No. 123-2014, which created PRITA, provided for the integration of PRMIMTA's operations into PRITA; however, as of June 30, 2021, PRMIMTA's operations, assets, rights, obligations, and funds had not been transferred.

Puerto Rico Metropolitan Bus Authority (PRMBA) – PRMBA is governed by the Secretary of DTPW of the Commonwealth. The PRMBA provides bus transportation to passengers within the San Juan Metropolitan Area. The Commonwealth provides financial support to the PRMBA through the transfer of certain gasoline and diesel excise taxes collected by the Commonwealth. Act No. 123-2014, which created PRITA, and provided for the integration of PRMBA's operations into PRITA; however, as of June 30, 2021, PRMBA's operations, assets, rights, obligations, and funds had not been transferred.

Puerto Rico Municipal Finance Agency (PRMFA) – PRMFA is governed by a five member board comprised of the Executive Director of FAFAA, who is the Chairman, the Commissioner of Municipal Affairs, and three additional members appointed by the Governor, one of whom must be either the Mayor or chief financial officer of a municipality. The PRMFA was organized to create a capital market to assist the municipalities of Puerto Rico in financing their public improvement programs. The Commonwealth is required to cover any potential deficiency that may exist on the PRMFA reserve accounts established for debt service.

Puerto Rico Municipal Finance Corporation (Known as COFIM, for its Spanish Acronym) – COFIM is governed by a seven member board comprised of three members of the Board of Directors of FAFAA, three Mayors from municipalities in Puerto Rico (two of them from the political party controlling the majority of municipalities and the remaining Mayor elected by the rest of the municipalities) and one member representing the public interest recommended by all the Mayors of the municipalities and ratified by the Governor. COFIM was created by Act No. 19-2014 to issue bonds and use other financing mechanisms to pay or refinance, directly or indirectly, all or a portion of the municipalities' debt obligations payable from the municipal sales and use tax. The Commonwealth is required to cover any potential deficiency that may exist on the COFIM reserve accounts established for debt service.

Notes to Basic Financial Statements

June 30, 2021

Puerto Rico Ports Authority (PRPA) – PRPA is governed by a five member board comprised of the Secretary of DTPW of the Commonwealth, who is the Chairman, the Secretary of the DEDC, the Executive Director of the PRTC, the Executive Director of PRIDCO and one private citizen appointed by the Governor with the advice and consent of the Senate. The purpose of the PRPA is to administer all owned ports and aviation transportation facilities of the Commonwealth and to render other related services, including the supervision and monitoring of the service concession arrangement of the Luis Muñoz Marin International Airport The Commonwealth generally provides financial support to the PRPA through legislative appropriations.

Puerto Rico Public Broadcasting Corporation (PRPBC) – PRPBC is governed by an eleven member board of directors comprised of the Secretary of the DOE, the President of the UPR, the Executive Director of the IPRC, and eight private citizens appointed by the Governor with the advice and consent of the Senate. At least three of these private citizens must have proven interest, knowledge, and experience in education, culture, art, science, or radio and television. The PRPBC was created for the purpose of integrating, developing, and operating the radio, television, and electronic communication facilities that belong to the Commonwealth. The Commonwealth provides financial support to the PRPBC through legislative appropriations.

Puerto Rico Public Private Partnerships Authority (PPPA) – PPPA is governed by a five member board of directors comprised of the Executive Director of FAFAA, the Secretary of the DOT, the President of the PRPB, and two members appointed by the Governor, one member selected by the President of the Senate of Puerto Rico and another member, by the Speaker of the Puerto Rico House of Representatives. The PPPA is the only government entity authorized and responsible for implementing public policy on public private partnerships established by Act No. 29-2009, as amended, and to determine the functions, services, or facilities for which such Partnerships will be established. The Commonwealth generally provides financial support to the PPPA through legislative appropriations.

Puerto Rico School of Plastic Arts (PRSPA) – PRSPA is governed by a seven member board. Four members are appointed by the board of directors of the IPRC, representing the public educational and cultural interests. Board members may not be employees of the PRSPA. The remaining three members are elected from among the members of the board of directors of the IPRC, one of whom serves as president. The PRSPA was created to develop, promote, plan, and coordinate programs of study in higher education oriented to the plastic arts, teaching, artistic techniques, and to help students to develop humanistic values. The Commonwealth generally provides financial support to the PRSPA through legislative appropriations.

Puerto Rico Science, Technology and Research Trust (PRSTRT) – PRSTRT is governed by an eleven member board of trustees comprised of five members ex officio representing certain Primary Government agencies and public corporations: the Secretary of the DEDC, the President of the UPR, the Director of PROMB, the Executive Director of FAFAA and the Executive Director of PRIDCO; and six additional trustees appointed by the board of trustees. The PRSTRT was created by Act No, 214-2004, as amended, to foster and fund research, development and infrastructure projects related to science and technology to promote the economic, social, or educational development of the Commonwealth and to operate exclusively for charitable, educational, and scientific purposes. The PRSTRT was initially financially supported through various sources including moneys from certain UPR's funds, private donations and legislative appropriations which have not recurred during the past several years. But recently, most of the funds come indirectly from the Commonwealth's contributions into several funds that are managed and administered by PRIDCO, which in turn makes such funds available to PRSTRT. The PRSTRT's board of trustees is not appointed by the

Notes to Basic Financial Statements
June 30, 2021

Commonwealth. The Commonwealth believes it would be misleading to exclude it from its reporting entity, given the substantial indirect financial support provided by the Commonwealth and the fact that PRSTRT was created by law to implement and execute the Commonwealth's scientific research mission and can be eliminated by actions of the Commonwealth. The Commonwealth generally provides financial support to the PRSTRT through legislative appropriations.

Puerto Rico Tourism Company (PRTC) – PRTC is governed by a seven member board comprised of representatives of different tourist related sectors appointed by the Governor with the consent of the Senate. At least one member must represent internal tourism and two must not be residents of the metropolitan area. Its purpose is to promote the tourism industry of Puerto Rico. The Commonwealth generally provides financial support to the PRTC through legislative appropriations.

Complete basic financial statements of the discretely presented component units can be obtained directly by contacting their administrative offices:

Agricultural Enterprises Development Administration P.O. Box 9200

Santurce, PR 00908-0200

Cardiovascular Center Corporation of Puerto Rico and the Caribbean P.O. Box 366528 San Juan, PR 00936-6528

Company for the Integral Development of the "Península de Cantera"

P.O. Box 7187 Santurce, PR 00916-7187

Culebra Conservation and Development Authority P.O. Box 217

Culebra, PR 00775-0217

Farm Insurance Corporation of Puerto Rico

P.O. Box 9200 Santurce, PR 00908

Government Development Bank for Puerto Rico

P.O. Box 42001

San Juan, PR 00940-2001

Institute of Puerto Rican Culture

P.O. Box 9024184

San Juan, PR 00902-4184

Land Authority of Puerto Rico

P.O. Box 9745

Santurce, PR 00908-9745

Automobile Accidents Compensation

Administration P.O. Box 364847

San Juan, PR 00936-4847

Center of Diabetes for Puerto Rico

P.O. Box 70344 PMB-87 San Juan, PR 00936

Corporation for the "Caño Martín Peña"

ENLACE Project P.O. Box 41308

San Juan, PR 00940-1308

Economic Development Bank for Puerto Rico

P.O. Box 2134

San Juan, PR 00922-2134

Fine Arts Center Corporation P.O. Box 41287 – Minillas Station San Juan, PR 00940-1287

GDB Debt Restructuring Authority

P.O. Box 42001

San Juan, PR 00940-2001

Institutional Trust of the National Guard of

Puerto Rico P.O. Box 9023786

San Juan, PR, 00902-3786

Local Redevelopment Authority of the Lands and Facilities of Naval Station Roosevelt Roads

400 Calaf Street, PMB 456 San Juan, PR 00918-1314

# Notes to Basic Financial Statements June 30, 2021

Musical Arts Corporation P.O. Box 41227 San Juan. PR 00940-1227

Puerto Rico Aqueduct and Sewer Authority P.O. Box 7066

San Juan, PR 00916-7066

Puerto Rico Convention Center District Authority P.O. Box 19269.

San Juan, Puerto Rico, 00910-1269

Puerto Rico Electric Power Authority P.O. Box 364267 San Juan, PR 00936-4267

Puerto Rico Industrial Development Company P.O. Box 362350

San Juan. PR 00936-2350

Puerto Rico Integrated Transit Authority P.O. Box 41267 San Juan, PR 00940

Puerto Rico and Municipal Islands Maritime

Transport Authority P.O. Box 4305 Puerto Real, PR 00740

Puerto Rico Municipal Finance Agency

P.O. Box 42001

San Juan, PR 00940-2001

Puerto Rico Ports Authority P.O. Box 362829

San Juan, PR 00936-2829

Puerto Rico Public Private Partnerships Authority

P.O. Box 42001

San Juan, PR 00940-2001

Puerto Rico Science, Technology and Research

Trust

P.O.Box 363475

San Juan, PR 00936-3475

State Insurance Fund Corporation

P.O. Box 365028

San Juan, PR 00936-5028

Public Corporation for the Supervision and Deposit Insurance of Puerto Rico Cooperatives P.O. Box 195449

San Juan, PR 00919-5449

Puerto Rico Conservatory of Music Corporation 951 Ponce de León Ave.

San Juan, PR 00907-3373

Puerto Rico Destination MarketingCorporation Tanca Street #500, Ochoa Building, Suite 402B

Old San Juan, PR 00901

Puerto Rico Highways and Transportation Authority

P.O. Box 42007

San Juan, PR 00940-2007

Puerto Rico Industrial, Tourist, Educational, Medical, and Environmental Control Facilities

Financing Authority P.O. Box 42001

San Juan. PR 00940-2001

Puerto Rico Land Administration

P.O. Box 363767

San Juan, PR 00936-3767

Puerto Rico Metropolitan Bus Authority

P.O. Box 195349

San Juan, PR 00919-5349

Puerto Rico Municipal Finance Corporation

P.O. Box 42001

San Juan, PR 00940-2001

Puerto Rico Public Broadcasting Corporation

P.O. Box 190909

San Juan, PR 00919-0909

Puerto Rico School of Plastic Arts

P.O. Box 9021112

San Juan, PR 00902-1112

Puerto Rico Tourism Company

Tanca Street #500, Ochoa Building, 3rd Floor

Old San Juan, PR 00902-3960

University of Puerto Rico Jardín Botánico Sur 1187 Street Flamboyán San Juan, PR 00916-1117

# Notes to Basic Financial Statements June 30, 2021

### (c) Component Units Audited Separately

The basic financial statements of the Commonwealth include the basic financial statements of the following component units that were audited by other auditors:

### (i) Blended Component Units

Ponce Ports Authority

Ponce Authority (formerly known as Port of the Americas Authority)

**Public Buildings Authority** 

Puerto Rico Fiscal Agency and Financial Advisory Authority

Puerto Rico Health Insurance Administration

Puerto Rico Infrastructure Financing Authority

Puerto Rico Maritime Shipping Authority

Puerto Rico Medical Services Administration

Retirement System for the Judiciary of the Commonwealth of Puerto Rico

Special Communities Perpetual Trust

The Children's Trust

University of Puerto Rico Comprehensive Cancer Center

### (ii) Discretely Presented Component Units

Agricultural Enterprises Development Administration

**Automobile Accidents Compensation Administration** 

Cardiovascular Center Corporation of Puerto Rico and the Caribbean

Center of Diabetes for Puerto Rico

Company for the Integral Development of the "Península de Cantera"

Corporation for the "Caño Martín Peña" ENLACE Project

Culebra Conservation and Development Authority

**Economic Development Bank for Puerto Rico** 

Farm Insurance Corporation of Puerto Rico

Fine Arts Center Corporation

Government Development Bank for Puerto Rico

Institute of Puerto Rican Culture

Institutional Trust of the National Guard of Puerto Rico

Land Authority of Puerto Rico

Local Redevelopment Authority of the Lands and Facilities of Naval Station Roosevelt Roads

Musical Arts Corporation

Public Corporation for the Supervision and Deposit Insurance of Puerto Rico Cooperatives

Notes to Basic Financial Statements
June 30, 2021

Puerto Rico Aqueduct and Sewer Authority

Puerto Rico Conservatory of Music Corporation

Puerto Rico Convention Center District Authority

Puerto Rico Destination Marketing Corporation

Puerto Rico Highways and Transportation Authority

Puerto Rico Industrial Development Company

Puerto Rico Industrial, Tourist, Educational, Medical and Environmental Control Facilities Financing Authority

Puerto Rico Integrated Transit Authority

Puerto Rico Land Administration

Puerto Rico and Municipal Islands Maritime Transport Authority

Puerto Rico Metropolitan Bus Authority

Puerto Rico Municipal Finance Agency

Puerto Rico Municipal Finance Corporation

Puerto Rico Ports Authority

Puerto Rico Public Broadcasting Corporation

Puerto Rico Public Private Partnerships Authority

Puerto Rico School of Plastic Arts

Puerto Rico Science, Technology and Research Trust

Puerto Rico Tourism Company

State Insurance Fund Corporation

University of Puerto Rico

### (d) Basis of Presentation

(i) Government-wide Financial Statements

The government-wide financial statements (the statement of net position and the statement of activities) report information of all the nonfiduciary activities of the Commonwealth and its discretely presented component units. For the most part, the effect of interfund activity has been removed from these government-wide financial statements. Governmental activities, which normally are supported by taxes and intergovernmental revenue, are reported separately from Business-type Activities, which rely to a significant extent on fees and charges for services or which are financed and operated in a manner similar to private business enterprises. Likewise, the Primary Government is reported separately from the legally separate discretely presented component units for which the Primary Government is financially accountable. The statement of net position presents the reporting entities' nonfiduciary assets, deferred outflows of resources, liabilities, and deferred inflows of resources, with the residual measure reported as net position. Net position is reported in three categories:

Net Investment in Capital Assets – This component of net position consists of capital assets net
of accumulated depreciation and reduced by the outstanding balance of any bonds, mortgages,
notes, or other borrowings that are directly attributable to the acquisition, construction, or

Notes to Basic Financial Statements
June 30, 2021

improvement of those assets. Deferred outflows of resources and deferred inflows of resources that are attributable to the acquisition, construction, or improvement of those assets or related debt also should be included in this component of net position. If there are significant unspent related debt proceeds at year end, the portion of the debt attributable to the unspent amount is not included in the calculation of this component of net position. Rather, that portion of the debt is included in the same net position component (restricted or unrestricted) as the unspent amount.

- Restricted Net Position This component of net position consists of restricted assets and
  deferred outflows of resources reduced by related liabilities and deferred inflows of resources.
  Generally, a liability relates to restricted assets if the asset results from a resource flow that also
  results in the recognition of a liability or if the liability will be liquidated with the restricted assets
  reported. Restricted assets result when constraints placed on those assets use are either,
  externally imposed by creditors, grantors, contributors, and the like, or imposed by law through
  constitutional provisions or enabling legislation.
- Unrestricted Net Position This component of net position is the net amount of the assets, deferred outflows of resources, liabilities, and deferred inflows of resources that are not included in the determination of net investment in capital assets or the restricted component of net position.

When both restricted and unrestricted resources are available for use, generally, it is the Commonwealth's policy to use restricted resources first, then the unrestricted resources as they are needed.

The statement of activities demonstrates the degree to which the direct expenses of a given function, segment, or component unit are offset by program revenue. Direct expenses are those that are clearly identifiable with a specific function, segment, or component unit. The Commonwealth does not allocate general government (indirect) expenses to other functions. Program revenue includes charges to customers who purchase, use, or directly benefit from goods or services provided by a given function, segment, or component unit. Program revenue also includes grants and contributions that are restricted to meeting the operational or capital requirements of a particular function, segment, or component unit. Revenue that is not classified as program revenue, including all taxes, is presented as general revenue. Resources that are dedicated internally are reported as general revenue rather than as program revenue.

### (ii) Fund Financial Statements

The Commonwealth reports its financial position and results of operations in funds, which are considered separate accounting entities, including those component units, which are required to be blended. The operations of each fund are accounted for within a set of self-balancing accounts. Fund accounting segregates funds according to their intended purpose and is used to aid management in demonstrating compliance with legal, financial, and contractual provisions.

Major funds are determined using a predefined percentage of the assets, deferred outflows of resources, liabilities, deferred inflows of resources, revenue, or expenditures/expenses of either the fund category or the governmental and proprietary funds combined. The nonmajor funds are combined in a single column in the fund financial statements.

Notes to Basic Financial Statements

June 30, 2021

### (iii) Governmental Funds

Governmental funds focus on the sources and uses of funds and provide information on near term inflows, outflows, and balances of available resources. The Commonwealth reports the following governmental funds:

- General Fund The General Fund is the primary operating fund of the Commonwealth. It is used to account for and report all financial resources received and used for those services traditionally provided by a government, except those required to be accounted for and reported in another fund. The General Fund includes transactions for services such as general government, public safety, health, public housing and welfare, education, and economic development. The financial resources received and used in the General Fund mostly include budgeted resources (such as taxes and charges for services), as approved by the Legislature and as adjusted for timing and basis of accounting differences, and other financial resources outside the General Fund budget such as: federal funds, pledged funds, other special revenue and general type funds, and agencies with independent treasuries.
- Debt Service Fund The debt service fund accounts for and reports financial resources that are
  restricted, committed or assigned to expenditure for general long-term bonds' principal, interest,
  and related costs, other than bonds payable from the operations of proprietary fund types,
  pension trust funds, and component units, either blended or discretely presented.
- ERS Special Revenue Fund The ERS Special Revenue Fund is used to account for the unliquidated assets that are pending to be transferred to the Commonwealth's General Fund after the legal proceedings under the Title III of PROMESA are completed.
- COFINA Special Revenue Fund The special revenue fund of the Puerto Rico Sales Tax Financing Corporation (COFINA) was used to account for and report all financial resources of COFINA, except those required to be accounted for and reported in the COFINA Debt Service fund.
- COFINA Debt Service Fund The debt service fund of COFINA was used to account for the Commonwealth sales tax revenue being deposited in the Dedicated Sales Tax Fund for the payment of interest and principal on long-term obligations.
- Nonmajor Governmental Funds The Commonwealth reports the following blended component
  units within the nonmajor governmental funds: PBA, FAFAA, The Children's Trust, PRIFA,
  PRMSA, PA, SCPT, TRS, JRS and the UPRCCC. The nonmajor governmental funds also
  includes the Commonwealth's capital project fund.

If a component unit is blended, it should be blended with those funds of the Primary Government by including them in the appropriate fund category of the Primary Government. Although the Primary Government's General Fund is usually the main operating fund of the reporting entity, the General Fund of a blended component unit should be reported as a special revenue fund. Special revenue funds are used to account for and report the proceeds of specific revenue sources that are restricted or committed to expenditure for specified purposes other than debt service or capital projects.

The capital project funds are used to account for and report financial resources that are restricted, committed, or assigned to expenditures for capital outlays, including the acquisition or construction of capital facilities and other capital assets. These capital expenditures may be for the Primary Government directly or for discretely presented component units and outside organizations and governments such as the municipalities of the Commonwealth and other applicable entities. Capital

Notes to Basic Financial Statements
June 30, 2021

project funds exclude those types of capital related outflows financed by proprietary funds or for assets that will be held in trust for individuals, private organizations, or other governments.

In accordance with GASB Statement No. 54, Fund Balance Reporting and Governmental Fund Type Definitions, the classification of fund balance is based on the extent to which the Commonwealth is bound to observe constraints imposed upon the use of resources in the governmental funds. The classifications are as follows:

- Nonspendable Amounts that are not in a spendable form or are legally or contractually required
  to be maintained intact.
- Restricted Amounts that are legally restricted by outside parties, constitutional provisions, or enabling legislation for a specific purpose.
- Committed Amounts that are constrained for specific purposes that are internally imposed by
  the government's formal action at the highest level of decision-making authority. The highest
  level of decision-making authority for the Commonwealth is the Legislature and the Governor,
  and the formal action is the passage of a law specifying the purposes for which amounts can be
  used.
- Assigned includes fund balance amounts that are constrained by the Commonwealth and are
  intended to be used for specific purposes that are neither considered restricted nor committed.
  The Director of the PROMB is authorized to assign an amount for a specific purpose through the
  approval of budget certificates as required by statute.
- Unassigned is the residual classification for the General Fund. In a governmental fund other
  than the General Fund, a negative amount indicates that the expenditures incurred for a specific
  purpose exceeded the amounts in the fund that are restricted, committed, and assigned to that
  purpose.

The Commonwealth uses restricted amounts first when both restricted and unrestricted fund balances are available, unless there are legal documents/contracts that prohibit doing this, such as a grant agreement requiring dollar for dollar spending. Additionally, unless required by law or agreement, the Commonwealth would first use committed, then assigned, and lastly unassigned amounts of unrestricted fund balance when expenditures are made.

The Commonwealth does not have a formal minimum fund balance policy.

### (iv) Proprietary Funds

These funds account for those activities that are financed and operated in a manner similar to private business enterprises. Management intends to recover, primarily through user charges, the cost of providing goods or services to the general public.

The Commonwealth reports the following major proprietary funds:

- Unemployment Insurance Fund This fund accounts for amounts requisitioned for the Puerto Rico Unemployment Insurance Trust Fund held by the U.S. Treasury for payment of unemployment benefits and charges made to individual employers.
- PRHIA –This fund, a blended component unit, accounts for a health insurance system operated
  through contracts with insurance underwriters to provide quality medical and hospital care to lowincome individuals, employees of the Commonwealth and policemen who voluntarily subscribe
  to the Puerto Rico health insurance medical plan.

Notes to Basic Financial Statements
June 30, 2021

 PRMeSA – This fund, a blended component unit, accounts for the operations of the centralized health services, provided in support of hospitals and other functions offered by the member institutions and consumers of the complex known as Puerto Rico Medical Center.

The Commonwealth reports the following nonmajor proprietary funds: Disability Insurance Fund, Drivers' Insurance Fund, the Lotteries Fund, the Puerto Rico Water Pollution Control Revolving Fund (PRWPCRF), the Puerto Rico Safe Drinking Water Treatment Revolving Loan Fund (PRSDWTRLF), PPA and the Bureau of Emergency Services 9-1-1.

### (v) Fiduciary Funds

Fiduciary funds are used to account for assets held by the Commonwealth in a trustee capacity, or as an agent for individuals, private organizations, and other governmental units. The following is the Commonwealth's fiduciary funds:

Custodial Funds – The Custodial Fund accounts for assets held by the Commonwealth.
Consigned monies in the Puerto Rico Court of Justice and in the Puerto Rico Department of the
Family for child support are the major assets accounted for in this fund. There are no actions,
approvals or conditions required to be fulfilled by the beneficiary prior to the release of the assets.

### (e) Measurement Focus and Basis of Accounting

Government-wide Financial Statements – The government-wide financial statements are reported using the economic resources measurement focus and the accrual basis of accounting. Revenue is recorded when earned and expenses are recorded when a liability is incurred, regardless of the timing of related cash flows.

Governmental Fund Financial Statements – The governmental fund financial statements are reported using the current financial resources measurement focus and the modified accrual basis of accounting. Revenue is recognized as soon as it is both measurable and available, and net of estimated overpayments (as applicable) and amounts considered not collectible. Revenue is considered to be available when it is collectible within the current period or soon enough thereafter to pay liabilities of the current period (see Note 1(h) for further description about the period of availability for the principal sources of revenue in the Governmental Activities).

Principal revenue sources considered susceptible to accrual include personal and corporate income taxes (recognized as taxpayers earn the underlying income), sales and uses taxes (recognized as the underlying sales are made), excise taxes (as the underlying import or related activity takes place), property taxes (imposed on real estate property values, as defined), intergovernmental revenue (typically, when related expenditures are incurred), and other taxes and charges for services (typically, as cash is received).

Expenditures are generally recorded when a liability is incurred, as under accrual basis of accounting. Modifications to the accrual basis of accounting include the following:

- Employees' vested annual vacation are recorded as expenditures when matured. The unmatured amount of accumulated annual vacation as of June 30, 2021, is reported only in the governmentwide financial statements.
- Interest and principal on general long-term obligations and interest on interest rate swap agreements
  are recorded when due, except for interest and principal due on July 1 of the following fiscal year, if
  resources are available for its payment as of June 30.

Notes to Basic Financial Statements
June 30, 2021

 Debt service requirements, federal funds' cost disallowances, other long-term obligations, and amounts subject to judgments under litigation are recorded in the governmental funds only when payment is due; and in the case of judgments under litigation, when a settlement has been made and is awaiting payment. Until these criteria are met, these liabilities have been recorded only in the government-wide financial statements.

A summary reconciliation of the difference between total fund balances (deficit) as reflected in the governmental funds balance sheet and net position of Governmental Activities as shown on the government-wide statement of net position is presented in an accompanying reconciliation of the balance sheet of governmental funds to the statement of net position.

A summary reconciliation of the difference between net change in fund balances (deficit) as reflected in the governmental funds statement of revenue, expenditures, and changes in fund balances (deficit) and change in net position in the statement of activities of the government-wide financial statements is presented in the accompanying reconciliation of the statement of revenue, expenditures, and changes in fund balances (deficit) of governmental funds to the statement of activities.

Proprietary Funds, Fiduciary Funds, and Discretely Presented Component Units Basic Financial Statements – The basic financial statements of the proprietary funds, fiduciary funds, and discretely presented component units are reported using the economic resources measurement focus and the accrual basis of accounting, similar to the government-wide financial statements described above.

Proprietary funds distinguish operating revenue and expenses from nonoperating items. Operating revenue and expenses generally result from providing services and producing and delivering goods in connection with a proprietary fund's principal ongoing operations. Revenue and expenses not meeting this definition are reported as nonoperating revenue and expenses. The major sources of revenue of the Commonwealth's major proprietary funds are as follows:

- Unemployment Insurance Fund Insurance premiums charged to individual employers.
- PRHIA Amounts received through the PRDOH representing payments by the Medicaid Program
  under Title XIX of the Social Security Act and State Plan, contributions from the Commonwealth to
  cover the local share to meet the Medicaid Program matching requirements and amounts charged
  and collected from employers and municipalities for direct health services provided to its members.
- PRMeSA Amounts charged and collected from private citizens, member institutions and municipalities for patient services provided.

### (f) Cash, Cash Equivalents and Short-Term Investments

The Commonwealth follows the practice of pooling cash. Cash balances of funds held in the Commonwealth Treasury are commingled in a general checking account and several zero balance bank accounts for special purposes. The available cash balance in the general checking account beyond immediate need is pooled in interest bearing accounts with commercial banks insured with the Federal Deposit Insurance Corporation (FDIC).

Cash and cash equivalents include investments with original maturities of 90 days or less from the date of acquisition. Short-term investments are recorded at cost.

The Puerto Rico Commissioner of Financial Institutions requires that Puerto Rico private financial institutions deposit collateral securities to secure the deposits of the Commonwealth and all other governmental entities in each of these institutions. The amount of collateral securities to be pledged for the security of public deposits must be established by the rules and regulations promulgated by the Commissioner of Financial Institutions.

Notes to Basic Financial Statements
June 30, 2021

The Puerto Rico Unemployment Insurance Trust Fund is maintained to account for the collection of unemployment insurance contributions from employers and the payment of unemployment benefits to eligible claimants. As required by federal law, all resources not necessary for current benefit payments are placed on deposit with the U.S. Department of the Treasury. Interests earned over such deposit is retained in the fund.

Cash and short-term investments and cash equivalents of the component units and certain funds of the Primary Government are maintained in bank accounts, separate from those of the rest of the Primary Government, in their own names.

### (g) Investments

Investments mainly include U.S. government and agencies' obligations, mortgage-backed securities, local government obligations, and corporate debt and equity obligations. Investments and investment contracts are carried at fair value, except for money market investments with a remaining maturity at the time of purchase of one year or less, which are carried at cost. Fair value is determined based on quoted market prices and quotations received from independent broker/dealers or pricing service organizations. Investment income, including changes in the fair value of investments, is presented as investment earnings in the statement of activities, the statement of revenue, expenditures, and changes in fund balances (deficit) – governmental funds, and the statement of revenue, expenses, and changes in net position – proprietary funds. Realized gains and losses from the sale of investments and unrealized changes in the fair value of outstanding investments are included within interest and investments earnings.

GASB Statement No. 72, Fair Value Measurement and Application, defines fair value as the price that would be received to sell an asset or paid to transfer a liability in an orderly transaction between market participants at the measurement date. This Statement requires a government to use valuation techniques that are appropriate under the circumstances and for which sufficient data are available to measure fair value. The techniques should be consistent with one or more of the following approaches: (i) the market approach, (ii) the cost approach, or (iii) the income approach. This Statement also establishes a hierarchy of inputs to valuation techniques used to measure fair value. The disclosure of fair value estimates in the hierarchy is based on whether the significant inputs into the valuations are observable. In determining the level of hierarchy in which the estimate is disclosed, the highest level, Level 1, is given to unadjusted quoted prices in active markets and the lowest level, Level 3, to unobservable inputs.

Level 1 – inputs whose values are based are quoted prices (unadjusted) in active markets for identical assets or liabilities.

Level 2 – inputs whose values are based on quoted prices for similar instruments in active markets; quoted prices for identical or similar instruments in markets that are not active; and model derived valuations in which all significant inputs are observable.

Level 3 – inputs are unobservable inputs for asset or liability and may require a degree of professional judgment.

In instances where inputs used to measure fair value fall into different levels in the fair value hierarchy, fair value measurements in their entirety are categorized based on the lowest level input that is significant to the valuation. The Commonwealth's assessment of the significance of particular inputs to these fair value measurements requires judgment and considers factors specific to each investment. Investments measured at Net Asset Value (NAV) as a practical expedient for fair value are not subject to level classification.

Notes to Basic Financial Statements
June 30, 2021

### (h) Accounts Receivable, Loans, General Revenue and Unearned Revenue

Income taxes receivables, in both the General Fund balance sheet and statement of net position, include predominantly an estimate of amounts owed by taxpayers for individual and corporate income taxes, net of estimated uncollectible amounts. Income taxes receivables in the General Fund are recognized as revenue when they become measurable and available based on actual collections during the 120 days following the current fiscal year end that are related to taxable years of prior periods. Income taxes receivable also include amounts owed by taxpayers on income earned prior to June 30, 2021, estimated to be collectible but not currently available, and thus are reported as deferred inflows of resources in the General Fund; such deferred inflows are considered revenue in the statement of activities as the availability criteria is not applicable on the government-wide financial statements for revenue recognition.

The sales and use tax receivable are recognized as revenue in the governmental funds when it becomes measurable and available based on actual collections during the 30 days following the current fiscal year end related to sales and use transactions due on or before year end. The same treatment is given in the government-wide financial statements.

Excise tax receivable is recognized as revenue in the governmental funds when it becomes measurable and available based on actual collections during the 30 days following the current fiscal year end related to transactions that occurred before year end. The same treatment is given in the government-wide financial statements. Act No. 154-2010 imposed a temporary excise tax on the acquisition of certain personal property manufactured or produced in whole or in part in Puerto Rico and on the acquisition of certain manufacturing services carried out in Puerto Rico by nonresident alien individuals, foreign corporations, and foreign partnerships. Act No. 154-2010 applies to income realized and acquisitions occurring after December 31, 2010. Initially, the excise tax would apply until the year 2017. The excise tax is based on the value of the personal property or the services acquired, and was 4% for calendar year 2011, 3.75% in 2012 and 2.75% for portions of 2013 until February 28, 2013. On February 28, 2013, Act No. 2 was enacted raising the then prevailing excise tax rate of 2.75% to 4%, effective immediately, and maintaining such rate fixed at 4% until the year 2017. On January 23, 2017, Act No. 3-2017 was enacted extending the fixed rate of 4% for ten additional years.

Intergovernmental receivables are stated net of estimated allowances for uncollectible accounts, which are determined, based upon past collection experience and current economic conditions. Intergovernmental receivables primarily represent amounts owed to the Commonwealth for reimbursement of expenditures incurred pursuant to federally funded programs. This intergovernmental receivable is recognized as revenue in the governmental funds when it becomes measurable and available based on actual collections for one year following the fiscal year end related to transactions that occurred before year end. Those intergovernmental receivables not expected to be collected within the aforementioned one-year period are recorded as deferred inflows of resources. In applying the susceptible to accrual concept to federal grants, revenue is recognized when all applicable eligibility requirements are met (typically, when related expenditures are incurred) and the resources are available. Resources received before eligibility requirements, are met, other than timing, are met are considered unearned revenue. Resources received before timing requirements are met are considered deferred inflows of resources.

Intergovernmental receivables also include taxes that the CRIM is required to remit to the Commonwealth to be used by the Commonwealth's debt service fund for payment of debt service on general obligations of the Commonwealth. The amount to be remitted is based on the special tax of 1.03% of the assessed value of all real and personal property not exonerated from taxation, which is levied by the CRIM, pursuant to Act No. 83-1991. This receivable from CRIM is recognized as revenue in the governmental funds when it becomes measurable and available based on actual collections for 180 days following the

Notes to Basic Financial Statements

June 30, 2021

current fiscal year end that are related to transactions that occurred before year end. The amounts from CRIM not expected to be collected within the aforementioned 180 days period are recorded as deferred inflows of resources.

Unemployment, disability, driver's insurance, and other services receivables recognized in the proprietary funds are stated net of estimated allowances for uncollectible accounts.

The accounts receivable from nongovernmental customers of the component units are net of estimated uncollectible amounts. These receivables arise primarily from service charges to users. Accounts receivable from the Primary Government and other component units that arise from service charges, are evaluated for collectability.

Loans of the General Fund are net of estimated uncollectible amounts. These receivables arise from amounts owed by public corporations and municipalities for public insurance and rent paid by the General Fund on their behalf.

The loans of the pension plans are presented net of estimated allowances for adjustments and losses in realization. However, most of the loans are secured by mortgage deeds, plan members' contributions, and any unrestricted amounts remaining in escrow. Loans of the component units consist predominantly of loans to the Primary Government, other component units, and municipalities, and are presented net of allowances for uncollectible accounts. The remaining loans of the component units are to small and medium businesses, agricultural, and low-income housing loans from nongovernmental customers, and are presented net of estimated losses on such portfolios.

### (i) Inventories

Generally, inventories are valued at cost and predominantly on the first in, first out basis. Governmental fund inventories are recorded as expenditures when purchased rather than capitalized as an asset. Only significant amounts of inventory at the end of the year are capitalized in the governmental funds. However, inventories are always capitalized in the statement of net position of Governmental Activities.

### (j) Restricted Assets

Funds set aside for the payment and guarantee of notes and interest payable and for other specified purposes are classified as restricted assets since their use is limited for this purpose by applicable agreements or required by law. Restricted assets in the proprietary funds mainly include amounts set aside for the payment of insurance benefits and lending activities.

### (k) Real Estate Held for Sale or Future Development

Real estate held for sale or future development is carried at the lower of fair value or cost, which is established by a third-party professional assessment or based upon an appraisal, minus estimated costs to sell. Subsequent declines in the value of real estate available for sale are charged to expenditure/expense.

### (I) Capital Assets

Capital assets include land, buildings, building improvements, equipment (including software), vehicles, construction in process, and infrastructure assets, and are reported in the applicable Governmental Activities, Business-type Activities, and discretely presented component unit columns in the government-wide financial statements and in the proprietary fund financial statements. The Commonwealth's Primary Government defines capital assets as assets that (i) have an initial, individual cost of \$25,000 or more at the date of acquisition and (ii) have a useful life of more than one year. Capital assets are recorded at historical cost or at estimated historical cost if actual historical cost is not available.

Notes to Basic Financial Statements
June 30, 2021

Capital assets donated by third parties are recorded at fair value at the time of donation. Those capital assets donated by related parties are recorded at the carrying value existing at the transferor's records. Major outlays for capital assets and improvements are capitalized as projects are constructed. Interest costs are capitalized during the construction period only for Business-type Activities and most component units. The costs of normal maintenance and repairs that do not add value to the assets or materially extend asset lives are not capitalized.

Capital assets utilized in the governmental funds are recorded as expenditures in the governmental fund financial statements. Depreciation expense is recorded in the government-wide financial statements, as well as the proprietary funds and discretely presented component units' basic financial statements.

Capital assets of the Primary Government are depreciated on the straight-line method over the assets estimated useful life. There is no depreciation recorded for land and construction in progress. The estimated useful life of capital assets is as follows:

	Years
Buildings and building improvements	20-50
Equipment, furniture, fixtures,	
vehicles, and software	5–15
Infrastructure	50

The capital assets of the discretely presented component units are recorded in accordance with the applicable standards of the discretely presented component units and under their own individual capitalization thresholds, which includes capitalization of interest. Depreciation has been recorded when required by these standards based on the types of assets, use, and estimated useful lives of the respective assets, and on the nature of each of the discretely presented component unit's operations.

The estimated useful lives of capital assets reported by the discretely presented component units are as follows:

	<u>Years</u>
Buildings and building improvements	3–50
Equipment, furniture, fixtures,	
vehicles, and software	3–20
Intangibles, other than software	3–5
Infrastructure	10–50

In the case of capital assets under service concession arrangements pursuant to GASB Statement No. 60, *Accounting and Financial Reporting for Service Concession Arrangements* (mostly attributed to PRPA and PRHTA), these are maintained on their books and stated at cost or at estimated historical cost. Construction in progress made by the third-party operators under these service concession arrangements is not recorded by the aforementioned discretely presented component units while such construction is still in progress and not ready for use and operation; at which time such constructed assets and improvements will be recognized at their corresponding fair value. These capital assets are not being depreciated after the closing date of their respective service concession arrangements because such agreements require the third-party operators to return the related facilities to these discretely presented component units in its original or enhanced condition. Such capital assets continue to apply existing capital asset guidance, including depreciation through the closing date of the respective service

Notes to Basic Financial Statements
June 30, 2021

concession arrangements. Under these service concession arrangements, the aforementioned discretely presented component units have received from the third-party operator either an upfront compensation fee or capital assets (or the commitment to construct them under the agreement) or both. These resources, net of any contractual obligation from the discretely presented component units, are considered a deferred inflow of resources, which is recognized into revenue under the straight-line method over the term of the respective agreements.

The Commonwealth follows the provisions of GASB Statement No. 42, Accounting and Financial Reporting for Impairment of Capital Assets and for Insurance Recoveries, an amendment to GASB Statement No. 34. This statement establishes guidance for accounting and reporting for the impairment of capital assets and for insurance recoveries. In accordance with these provisions, governments are required to evaluate prominent events or changes in circumstances affecting capital assets to determine whether impairment of a capital asset has occurred. Such events or changes in circumstances that may be indicative of impairment include evidence of physical damage, enactment or approval of laws or regulations or other changes in environmental factors, technological changes or evidence of obsolescence, changes in the manner or duration of use of a capital asset, and construction stoppage among others. The Commonwealth evaluated its capital assets as required by GASB Statement No. 42 and identified impairments of approximately \$1.4 million at the Primary Government level related to certain dwelling units identified for demolition during the year ended June 30, 2021. At the discretely presented component units level, nonmajor component units identified impairments of approximately \$3.9 million related to structure damages caused by an accident.

### (m) Income Tax Refunds Payable

During the calendar year, the Commonwealth collects individual and corporate income taxes through withholdings and payments from taxpayers. As of June 30, of each year, the Commonwealth estimates the amount owed to taxpayers for overpayments of income taxes during the first half of the calendar year. These estimated amounts and the actual individual and corporate income tax refunds claimed for prior years but not paid at year-end are recorded as income tax refunds payable and as a reduction of tax revenue in both the Governmental Funds and the Governmental Activities.

### (n) Deferred Outflows/Inflows of Resources

In addition to assets, the statement of net position includes deferred outflows of resources, which represents a consumption of net position that applies to a future period(s) and so will not be recognized as an outflow of resources (expense/expenditure) until then. The Primary Government and the discretely presented component units have four major captions that qualify for reporting in this category: (i) the unamortized balance of losses on bond refunding, (ii) the accumulated decrease in the fair value of hedging derivatives, (iii) asset retirement obligation and (iv) several items related to pensions and other postemployment benefits, the three of them reported in the government-wide statement of net position. A loss on bond refunding results from the difference in the carrying value of refunded debt and its reacquisition price. This amount is capitalized and amortized over the shorter of the life of the refunded or refunding debt. Further information about the balances of unamortized deferred refunding losses can be found in Note 11. Of the pension related items (further disclosed in Note 1(g) and Note 16), changes in proportionate share of contributions and differences between expected and actual experience, are capitalized and recognized over a period equal to the expected remaining working lifetime of active participants. Net differences between projected and actual earnings on pension plan investments is deferred and recognized over a five-year period. Pension contributions made subsequent to the measurement date will be recognized as a reduction of the total pension liability after the next measurement date. There were no deferred outflows of resources at the governmental funds level.

Notes to Basic Financial Statements
June 30, 2021

In addition to liabilities, the statement of net position and the governmental funds' balance sheet will include deferred inflows of resources, which represents an acquisition of net position and resources that applies to a future period(s) and so will not be recognized as an inflow of resources (revenue) until that time. The Primary Government has only one type of caption arising under the modified accrual basis of accounting that qualify for reporting in this category, and that is unavailable revenue. Deferred inflows of resources at the governmental fund level arise when potential revenue does not meet the "available" criteria for revenue recognition in the current period under the modified accrual basis of accounting. In subsequent periods, when the applicable resources become available, the deferred inflow of resources is removed from the balance sheet, and the revenue is recognized. The Primary Government and the discretely presented component units also have two captions that qualify for reporting in this category in the government-wide statement of net position and those are the unamortized balance of gains on bond refunding and several items related to pensions and other postemployment benefits. A gain on a bond refunding results when the carrying value of refunded debt is less than its reacquisition price. This amount is capitalized and amortized over the shorter of the life of the refunded or refunding debt. Further information about the balances of unamortized deferred refunding gains can be found in Note 11. Of the pension and other postemployment benefits related items (further disclosed in Note 1(g) and Note 16), changes in proportionate share of contributions, differences between expected and actual experience and changes in actuarial assumptions, are deferred and recognized over a period equal to the expected remaining working lifetime of active participants. Net differences between projected and actual earnings on pension plan investments is deferred and recognized over a five-year period. The discretely presented component units also have one additional item that qualifies for reporting in this category in the government-wide statement of net position, which is the unamortized balances of the upfront amounts received and related adjustments pertaining to the Service Concession Arrangements of PRPA and PRHTA.

## (o) Long-Term Debt

The liabilities reported in the government-wide financial statements include the Commonwealth's general obligation and revenue bonds and long-term notes, liabilities under guaranteed obligations, obligations under lease/purchase agreements, obligations for voluntary termination benefits, accrued compensated absences, long-term liabilities to other governmental entities, net pension liability, legal claims, and noncurrent federal fund cost disallowances related to expenditures of federal grants. Long-term obligations financed by proprietary fund types and discretely presented component units are recorded as liabilities in those funds and in the discretely presented component units' column.

In the government-wide financial statements, premiums and discounts on long-term debt and other long-term obligations are presented in the columns for Governmental and Business-type Activities. The same is presented in the proprietary fund financial statements. Bond and note premiums and discounts are deferred and amortized over the life of the debt using the effective interest method. Bonds and notes payable are reported net of the applicable bond premium or discount. Bond issuance costs, other than prepaid insurance, are reported as expenses.

In the governmental fund financial statements, governmental funds recognize bond premiums and discounts, as well as bond issuance costs, during the current period. The face amount of debt issued is reported as other financing sources. Premiums received on debt issuance are reported as other financing sources while discounts are reported as other financing uses. Issuance costs, whether or not withheld from the actual debt proceeds received, are reported as expenditures.

Notes to Basic Financial Statements
June 30, 2021

#### (p) Derivative Instruments

The Commonwealth accounts for derivative instruments in accordance with GASB Statement No. 53, *Accounting and Financial Reporting for Derivative Instruments*. Derivative instruments such as interest rate and commodity swaps, interest rate locks, options (caps, floors, and collars), swaptions, forward contracts, and futures contracts are entered into by governments as investments; as hedges of identified financial risks associated with assets or liabilities, or expected transactions (i.e., hedgeable items); to lower the costs of borrowings; to effectively fix cash flows or synthetically fix prices; or to offset the changes in fair value of hedgeable items. Certain derivative instruments, except for synthetic guaranteed investment contracts that are fully benefit responsive, are reported at fair value in the government-wide financial statements. The changes in fair value of effective hedging derivative instruments are reported as deferred inflows or deferred outflows of resources. The changes in fair value of investment derivative instruments (which include ineffective hedging derivative instruments) are reported as part of investment revenue in the current reporting period. Effectiveness is determined by considering whether the changes in cash flows or fair values of the potential hedging derivative instrument substantially offset the changes in cash flows or fair values of the hedge able item.

## (q) Accounting for Pension Costs

The Commonwealth accounts for pension costs under the provision of GASB Statement No. 73, Accounting and Financial Reporting for Pensions and Related Assets that are not within the Scope of GASB Statement No. 68, an amendments of Certain Provisions of GASB Statements No. 67 and 68 (GASB Statement 73). Statement No. 73 maintains the "accrual basis" model under Statement 68, where the Total Pension Liability is actuarially determined. GASB Statement No. 73 requires a liability for pension obligations, known as the Total Pension Liability, to be recognized on the balance sheets of participating employers. Changes in Total Pension Liability are immediately recognized as pension expenses. As Act 106-2017 eliminated all contribution requirements for the pension plan and converted it into a PayGo system, the corresponding actuarial calculation of the total pension liability and related accounts changed to one based on benefit payments rather than contributions. As a result, the Commonwealth recognized a Total Pension Liability (replacing the previously recognized Net Pension Liability and related accounts under the previous method) and pension expenses, accordingly. As the change to the PayGo system was caused by the impact of legislation not under the Commonwealth's management control and the actuarial calculation changed from one based on contributions to a new one based on benefit payments under the new PayGo system, the impact on all corresponding pension related accounts was accounted for prospectively. Further details on the accounting for pension costs and the impact of its adoption are disclosed in Note 16.

The Commonwealth and its component units are considered to be one employer and are classified for financial reporting purposes as a single-employer defined benefit pension plan. Other employers also participate in the pension plan. A proportionate share of pension related amounts is determined because certain participating employers, component units of the Commonwealth, issue stand-alone basic financial statements. GASB Statement No. 73 requires that such proportionate share should be consistent with the manner in which amounts that are paid as benefits come due are determined. The proportionate share as of each measurement date is based on the ratio of each employer's actual benefit payments to the total actual benefit payments paid during the year ending on the measurement date.

ERS, JRS and TRS elected to use July 1 of each fiscal year as the measurement date for financial information. Based on this election, the June 30, 2020, actuarial measurement data was used for the pension benefits financial reporting recognition as of and for the fiscal year ended June 30, 2021.

Notes to Basic Financial Statements
June 30, 2021

### (r) Other Postemployment Benefits

In addition to the pension benefits described in Note 16, the Commonwealth provides other retirement benefits, such as summer (for JRS retirees only) and Christmas bonus, and postemployment healthcare benefits (collectively referred to as other postemployment benefits or OPEB) for its retired employees in accordance with local law. Substantially, all the employees may become eligible for these benefits if they reach normal retirement age while working for the Commonwealth. The Commonwealth follows the guidance of GASB Statement No. 75 Accounting and Financial Reporting for Postemployment Benefits Other Than Pensions, this statement replaces the requirements of GASB Statement No. 45, Accounting and Financial Reporting by Employers for Postemployment Benefits Other Than Pensions. This statement establishes standards for recognizing and measuring liabilities, deferred outflow of resources, deferred inflow of resources and expenses. For additional information regarding OPEB, refer to Note 17.

## (s) Compensated Absences

The vacation policy of the Commonwealth generally provides for the accumulation of 1.25 days per month up to an annual amount of 15 days, except for the teachers who accrue 4 days per month, up to an annual maximum of 40 days and police officers and firefighters who accrue 2.5 days per month. Vacation time accumulated is fully vested by the employees from the first day of work up to a maximum of 60 days. Employees generally accumulate sick leave at a rate of 1 day per month up to an annual maximum of 12 days and a maximum accumulation of 90 days. Upon retirement, an employee receives compensation for all accumulated unpaid vacation leave at the current rates regardless of years of service. The liability for compensated absences reported in the government-wide and proprietary fund financial statements has been calculated using the vesting method (except for Puerto Rico Police Bureau employees), in which leave amounts for both employees who currently are eligible to receive termination payments and other employees who are expected to become eligible in the future to receive such payments upon termination, are included. The liability has been calculated based on the employees' current salary level and includes payroll related costs (e.g., social security and Medicare tax). The liability for compensated absences of Puerto Rico Police Bureau (PRPOB) employees is estimated based on actual termination payments made and projected statistically, which is a hybrid between the vesting and termination methods. The governmental fund financial statements record expenditures when employees are paid for leave, or when the balance due is accrued upon the employee's separation from employment. Compensated absences accumulation policies for blended and discretely presented component units varies by entity based on negotiated agreements and other factors agreed upon between the management of these entities and their employees.

## (t) Termination Benefits

The Commonwealth accounts for termination benefits in accordance with GASB Statement No. 47, *Accounting for Termination Benefits*. Whereby, employers should recognize a liability and expense for voluntary termination benefits (for example, early retirement incentives) when the offer is accepted, and the amount can be estimated. A liability and expense for involuntary termination benefits (for example, severance benefits) should be recognized in the government-wide financial statements when: (i) a plan of termination has been approved by those with the authority to commit the government to the plan, (ii) the plan has been communicated to the employees, and (iii) the amount can be estimated. In financial statements prepared on the modified accrual basis of accounting, liabilities and expenditures for termination benefits should be recognized to the extent the liabilities are normally expected to be liquidated with expendable available financial resources.

Notes to Basic Financial Statements
June 30, 2021

### (u) Interfund Activities and Intraentity Transactions

The Commonwealth had the following interfund activities and intraentity transactions:

Interfund Transfer – Legally required transfers are reported when incurred as transfer in by the recipient fund and as transfer out by the disbursing fund, with receivables and payables presented as amounts due to and due from other funds. Advances between funds are also presented as amounts due to and due from other funds. However, these advances, transfers, and related amounts receivable and payable are considered internal balances and activities that have been eliminated in the government-wide financial statements. Interfund receivables are stated net of estimated allowances for uncollectible accounts, which are determined based upon past collection experience and current economic conditions.

Intraentity Transactions – There are two types of intraentity transactions: First, the flow of resources between the Primary Government and its discretely presented component units, and among the discretely presented component units. This flow of resources and the related outstanding balances are reported as if they were external transactions. However, flow of resources between the Primary Government and blended component units are classified as interfund activity, as described above. Second, the intraentity balances between the Primary Government and discretely presented component units which are equivalent to long-term debt financing. The Primary Government's liability is reported in the statement of net position, the proceeds in the Primary Government's statement of revenue, expenditures and changes in fund balance governmental funds, and the asset in the discretely presented component units' statement of net position. Amounts due from discretely presented component units are stated net of estimated allowances for uncollectible accounts, which are determined based upon past collection experience and current economic conditions.

### (v) Lottery Revenue and Prizes

The revenue, expenses, and prizes awarded by the Traditional Lottery of Puerto Rico and the Additional Lottery System, reported within the lotteries enterprise fund, are recognized as drawings are held. Moneys collected prior to June 30 for tickets related to drawings to be conducted subsequent to June 30 are reported as unearned revenue. Unpaid prizes awarded as of June 30, are reported as obligation for unpaid lottery prices. Unclaimed prizes expire after six months and are transferred to the General Fund.

# (w) Risk Management

The Commonwealth purchases commercial insurance covering casualty, theft, tort claims, and other losses for the Primary Government, most component units, and the municipalities. The Commonwealth is reimbursed for premium payments made on behalf of the component units and the municipalities. The current insurance policies have not been canceled or terminated. For workers' compensation, the Commonwealth has a discretely presented component unit, the SIFC, which provides workers' compensation to both public and private employees. The Commonwealth's blended component units are responsible for assuring that its property is properly insured. Annually, these blended component units compile the information of all property owned and its respective replacement value and purchases its property and casualty insurance policies. Insurance coverage for fiscal year 2021 remained similar to those of prior years. In the last three years, the Commonwealth's or the component units' insurance settlements have not exceeded the amount of coverage.

Certain discretely presented and blended component units combine commercial insurance with internal self-insurance funds covering specific risks related to their specialized operations. The most significant self-insurance funds reside at the discretely presented component unit's level and are described in detail in Note 14.

Notes to Basic Financial Statements

June 30, 2021

### (x) Tobacco Settlement

The Commonwealth follows GASB Technical Bulletin No. 2004-1, *Tobacco Settlement Recognition and Financial Reporting Entity Issue*, as amended by GASB Statement No. 48, *Sales and Pledges of Receivables and Future Revenues and Intra Entity Transfers of Assets and Future Revenues*, (the TB), which provides accounting guidance for entities created to obtain the rights to all or a portion of future tobacco settlement resources and for the governments that create such entities.

The TB indicates that the entity created to obtain the rights, generally referred to as Tobacco Settlement Authority (in the Commonwealth's case, the Children's Trust), should be considered a blended component unit of the government that created it. The TB also states that the government receiving the payments from the tobacco companies under the agreement, referred to as settling governments, should recognize a receivable and revenue for tobacco settlement resources when an event occurs. The event that results in the recognition of an asset and revenue by the settling government is the domestic shipment of cigarettes. The TB indicates that accruals should be made by the settling government and tobacco settlement authorities for estimated shipments from January 1 to their respective fiscal year ends, since the annual payments are based on a calendar year. However, under the modified accrual basis of accounting at the fund level, revenue should be recognized only to the extent that resources are available.

# (y) Use of Estimates

The preparation of the basic financial statements in conformity with U.S. GAAP requires management to make estimates and assumptions that affect the reported amounts of assets and liabilities, disclosure of contingent assets and liabilities at the date of the basic financial statements, and the reported amounts of revenue and expenses during the reporting period. Actual results could differ from those estimates.

### (z) New Accounting Standards Adopted

The following new accounting standards were adopted by the Commonwealth effective July 1, 2020:

- GASB Statement No. 84. Fiduciary Activities. This statement establishes criteria for identifying fiduciary activities of all state and local governments. The focus of the criteria generally is on (1) whether a government is controlling the assets of the fiduciary activity and (2) the beneficiaries with whom a fiduciary relationship exists. Separate criteria are included to identify fiduciary component units and postemployment benefit arrangements that are fiduciary activities. An activity meeting the criteria should be reported in a fiduciary fund in the basic financial statements. Governments with activities meeting the criteria should present a statement of fiduciary net position and a statement of changes in fiduciary net position. An exception to that requirement is provided for a Business-type Activity that normally expects to hold custodial assets for three months or less. This statement describes four fiduciary funds that should be reported, if applicable: (1) pension (and other employee benefit) trust funds, (2) investment trust funds, (3) private purpose trust funds, and (4) custodial funds. Custodial funds generally should report fiduciary activities that are not held in a trust or equivalent arrangement that meets specific criteria. This statement also provides for recognition of a liability to the beneficiaries in a fiduciary fund when an event has occurred that compels the government to disburse fiduciary resources. Items previously reported as part of the agency fund classification of the Fiduciary Funds statements were reviewed using the new custodial fund criteria for proper recognition. As of June 30, 2021 there was no significant impact at the Primary Government level.
- GASB Statement No. 90, *Majority Equity Interest*. The primary objectives of this Statement are to improve the consistency and comparability of reporting a government's majority equity interest in a

Notes to Basic Financial Statements
June 30, 2021

legally separate organization and to improve the relevance of financial statement information for certain component units. It defines a majority equity interest and specifies that a majority equity interest in a legally separate organization should be reported as an investment if a government's holding of the equity interest meets the definition of an investment. A majority equity interest that meets the definition of an investment should be measured using the equity method, unless it is held by a special purpose government engaged only in fiduciary activities, a fiduciary fund, or an endowment (including permanent and term endowments) or permanent fund. Those governments and funds should measure the majority equity interest at fair value. For all other holdings of a majority equity interest in a legally separate organization, a government should report the legally separate organization as a component unit, and the government or fund that holds the equity interest should report an asset related to the majority equity interest using the equity method. This Statement establishes that ownership of a majority equity interest in a legally separate organization results in the government being financially accountable for the legally separate organization and, therefore, the government should report that organization as a component unit. This Statement also requires that a component unit in which a government has a 100 percent equity interest account for its assets, deferred outflows of resources, liabilities, and deferred inflows of resources at acquisition value at the date the government acquired a 100 percent equity interest in the component unit. Transactions presented in flows statements of the component unit in that circumstance should include only transactions that occurred subsequent to the acquisition. As of June 30, 2021 there was no significant impact at the Primary Government level.

#### (aa) Accounting Pronouncements Issued But Not Yet Effective

The following new accounting standards have been issued but are not yet effective:

- GASB Statement No. 87, Leases. The objective of this statement is to better meet the information needs of financial statement users by improving accounting and financial reporting for leases by governments. This statement increases the usefulness of governments' financial statements by requiring recognition of certain lease assets and liabilities for leases that previously were classified as operating leases and recognized as inflows of resources or outflows of resources based on the payment provisions of the contract. It establishes a single model for lease accounting based on the foundational principle that leases are financings of the right to use an underlying asset. Under this statement, a lessee is required to recognize a lease liability and an intangible right to use lease assets, and a lessor is required to recognize a lease receivable and a deferred inflow of resources, thereby enhancing the relevance and consistency of information about governments' leasing activities. The requirements of this statement are effective for reporting periods beginning after December 15, 2021.
- GASB Statement No. 89, Accounting for Interest Cost Incurred Before the End of a Construction Period. This statement establishes accounting requirements for interest cost incurred before the end of a construction period. Such interest cost includes all interest that previously was accounted for in accordance with the requirements of paragraphs 5–22 of GASB Statement No. 62, Codification of Accounting and Financial Reporting Guidance Contained in Pre-November 30, 1989, FASB, and AICPA Pronouncements, which are superseded by this statement. This statement requires that interest cost incurred before the end of a construction period be recognized as an expense in the period in which the cost is incurred for financial statements prepared using the economic resources measurement focus. As a result, interest cost incurred before the end of a construction period will not be included in the historical cost of a capital asset reported in a Business-type Activity or enterprise fund. This statement also reiterates that in financial statements prepared using the current financial resources measurement focus, interest cost incurred before the end of a construction period

Notes to Basic Financial Statements
June 30, 2021

should be recognized as an expenditure on a basis consistent with governmental fund accounting principles. The requirements of this statement are effective for reporting periods beginning after December 15, 2020.

- GASB Statement No. 91, Conduit Debt Obligations. This Statement requires issuers to disclose general information about their conduit debt obligations, organized by type of commitment, including the aggregate outstanding principal amount of the issuers' conduit debt obligations and a description of each type of commitment. Issuers that recognize liabilities related to supporting the debt service of conduit debt obligations also should disclose information about the amount recognized and how the liabilities changed during the reporting period. The requirements of this Statement are effective for reporting periods beginning after December 15, 2020.
- GASB Statement No. 92, Omnibus 2020. This Statement addresses a variety of topics and includes specific provisions about the following, the effective date of Statement No. 87, Leases, and Implementation Guide No. 2019-3, Leases, for interim financial reports; Reporting of intra-entity transfers of assets between a primary government employer and a component unit defined benefit pension plan or defined benefit other postemployment benefit (OPEB) plan; The applicability of Statement No. 73, Accounting and Financial Reporting for Pensions and Related Assets That Are Not within the Scope of GASB Statement 68, and Amendments to Certain Provisions of GASB Statements 67 and 68, as amended, and No. 74, Financial Reporting for Postemployment Benefit Plans Other Than Pension Plans, as amended, to reporting assets accumulated for postemployment benefits; The applicability of certain requirements of Statement No. 84, Fiduciary Activities, to postemployment benefit arrangements; measurement of liabilities (and assets, if any) related to asset retirement obligations (AROs) in a government acquisition; Reporting by public entity risk pools for amounts that are recoverable from reinsurers or excess insurers; Reference to nonrecurring fair value measurements of assets or liabilities in authoritative literature; and terminology used to refer to derivative instruments. The portion of this Statement that relates to the effective date of Statement 87 and its associated implementation guidance are effective upon issuance. Provisions related to intra-entity transfers of assets and applicability of Statements 73 and 74 are effective for fiscal years beginning after June 15, 2021. The remaining requirements related to asset retirement obligations are effective for government acquisitions occurring in reporting periods beginning after June 15, 2021. Earlier application is encouraged and is permitted by topic.
- GASB Statement No. 93, Replacement of Interbank Offered Rates. The objective of this Statement is to address those and other accounting and financial reporting implications that result from the replacement of an Interbank Offered Rate (IBOR). Some governments have entered into agreements in which variable payments made or received depend on an IBOR—most notably, the London Interbank Offered Rate (LIBOR). As a result of global reference rate reform, LIBOR is expected to cease to exist in its current form at the end of 2021, prompting governments to amend or replace financial instruments for the purpose of replacing LIBOR with other reference rates, by either changing the reference rate or adding or changing fallback provisions related to the reference rate. The removal of LIBOR as an appropriate benchmark interest rate is effective for reporting periods ending after December 31, 2021. All other requirements of this Statement are effective for reporting periods beginning after June 15, 2021. Earlier application is encouraged.
- GASB Statement No. 94, Public-Private and Public-Public Partnerships and Availability Payments
   Arrangements. The primary objective of this Statement is to improve financial reporting by addressing
   issues related to public-private and public-public partnership arrangements (PPPs). This Statement
   also provides guidance for accounting and financial reporting for availability payment arrangements
   (APAs). As defined in this Statement, an APA is an arrangement in which a government

Notes to Basic Financial Statements
June 30, 2021

compensates an operator for services that may include designing, constructing, financing, maintaining, or operating an underlying nonfinancial asset for a period of time in an exchange or exchange like transaction. This Statement requires that PPPs that meet the definition of a lease apply the guidance in Statement No. 87, *Leases*, as amended, if existing assets of the transferor that are not required to be improved by the operator as part of the PPP arrangement are the only underlying PPP assets and the PPP does not meet the definition of a service concession arrangement (SCA). This Statement also provides specific guidance in financial statements prepared using the economic resources measurement focus for a government that is an operator in a PPP that either (1) meets the definition of an SCA or (2) is not within the scope of Statement 87, as amended (as clarified in this Statement). This Statement also requires a government to account for PPP and non-PPP components of a PPP as separate contracts. This Statement also requires an amendment to a PPP to be considered a PPP modification, unless the operator's right to use the underlying PPP asset decreases, in which case it should be considered a partial or full PPP termination. The requirements of this Statement are effective for fiscal years beginning after June 15, 2022, and all reporting periods thereafter. Earlier application is encouraged.

GASB Statement No. 95, Postponements of Effective Dates of Certain Authoritative Guidance. The
primary objective of this Statement is to provide temporary relief to governments and other
stakeholders in light of the COVID-19 pandemic. That objective is accomplished by postponing the
effective dates of certain provisions in Statements and Implementation Guides that first became
effective or are scheduled to become effective for periods beginning after June 15, 2019, and later.

The effective dates of certain provisions contained in the following pronouncements are postponed by one year after the original implementation date:

- GASB Statement No. 89, Accounting for Interest Cost Incurred before the End of a Construction Period
- GASB Statement No. 91, Conduit Debt Obligations
- GASB Statement No. 92, Omnibus 2020
- GASB Statement No. 93, Replacement of Interbank Offered Rates
- GASB Implementation Guide No. 2017-3, Accounting and Financial Reporting for Postemployment Benefits Other Than Pensions (and Certain Issues Related to OPEB Plan Reporting)
- GASB Implementation Guide No. 2018-1, Implementation Guidance Update—2018
- GASB Implementation Guide No. 2019-1, Implementation Guidance Update—2019
- GASB Implementation Guide No. 2019-2, Fiduciary Activities.

The effective dates of the following pronouncements are postponed by 18 months after the original implementation date:

- GASB Statement No. 87, Leases
- GASB Implementation Guide No. 2019-3, Leases.

Earlier application of the provisions addressed in this Statement is encouraged and is permitted to the extent specified in each pronouncement as originally issued.

Notes to Basic Financial Statements

June 30, 2021

- GASB Statement No. 96, Subscription Based Information Technology Arrangements. The primary objective of this Statement is to provide guidance on the accounting and financial reporting for subscription-based information technology arrangements (SBITAs) for government end users (governments). This Statement (1) defines a SBITA; (2) establishes that a SBITA results in a right-to-use subscription asset—an intangible asset—and a corresponding subscription liability; (3) provides the capitalization criteria for outlays other than subscription payments, including implementation costs of a SBITA; and (4) requires note disclosures regarding a SBITA. To the extent relevant, the standards for SBITAs are based on the standards established in Statement No. 87, Leases, as amended. The requirements of this Statement are effective for fiscal years beginning after June 15, 2022, and all reporting periods thereafter. Earlier application is encouraged.
- GASB Statement No. 97, Certain Component Unit Criteria, and Accounting and Financial Reporting for Internal Revenue Code Section 457 Deferred Compensation Plans-an amendment of GASB Statements No. 14 and No. 84, and a supersession of GASB Statement No. 32. The primary objectives of this Statement are to (1) increase consistency and comparability related to the reporting of fiduciary component units in circumstances in which a potential component unit does not have a governing board and the primary government performs the duties that a governing board typically would perform; (2) mitigate cost associated with the reporting of certain defined contribution pension plans other than pension plans or OPEB plans (other employee benefits plans) as fiduciary component units in fiduciary fund financial statements; and (3) enhance the relevance, consistency, and comparability of the accounting and financial reporting for Internal Revenue Code (IRC) Section 457 deferred compensation plans (Section 457 plans) that meet the definition of a pension plan and for benefits provided through those plans. The requirements of this Statement that are related to the accounting and financial reporting for Sections 457 plans are effective for fiscal years beginning after June 15, 2021.
- GASB Statement No. 98, *The Annual Comprehensive Financial Report*. The objective of this statement is to establish the term annual comprehensive financial report and its acronym ACFR. That new term and acronym replace instances of comprehensive annual financial report and its acronym in generally accepted accounting principles for state and local governments. This Statement was developed in response to concerns raised by stakeholders that the common pronunciation of the acronym for comprehensive annual financial report sounds like a profoundly objectionable racial slur. This Statement's introduction of the new term is founded on a commitment to promoting inclusiveness. The requirements of this Statement are effective for fiscal years ending after December 15, 2021. Earlier application is encouraged.
- GASB Statement No. 99, Omnibus 2022. The objectives of this Statement are to enhance comparability in accounting and financial reporting and to improve the consistency of authoritative literature by addressing (1) practice issues that have been identified during implementation and application of certain GASB Statements and (2) accounting and financial reporting for financial guarantees. The requirements related to leases, PPPs, and SBITAs are effective for fiscal years beginning after June 15, 2022. The requirements related to financial guarantees and the classification and reporting of derivative instruments within the scope of Statement 53 are effective for fiscal years beginning after June 15, 2023.
- GASB Statement No. 100, Accounting Changes and Error Corrections-an amendment of GASB Statement No. 62. The primary objective of this Statement is to enhance accounting and financial reporting requirements for accounting changes and error corrections to provide more understandable, reliable, relevant, consistent, and comparable information for making decisions or

Notes to Basic Financial Statements
June 30, 2021

assessing accountability. The requirements of this statement are effective for fiscal years beginning after June 15, 2023. Earlier application is encouraged.

• GASB Statement No. 101, Compensated Absences. The objective of this Statement is to better meet the information needs of financial statement users by updating the recognition and measurement guidance for compensated absences. That objective is achieved by aligning the recognition and measurement guidance under a unified model and by amending certain previously required disclosures. The requirements of this statement are effective for fiscal years beginning after December 15, 2023. Earlier application is encouraged.

Management is evaluating the impact that these statements may have on the Commonwealth basic financial statements upon adoption.

## (2) Going Concern, Uncertainties and Liquidity Risk

### (a) Considerations of Going Concern, Uncertainties and Liquidity Risk – Primary Government

For many years the Commonwealth faced a fiscal, economic and liquidity crisis, which resulted in significant governmental deficits, an economic recession that that started in 2006, liquidity challenges, a high unemployment rate, population decline, and high levels of debt and pension obligations that adversely affected its credit ratings and its ability to obtain financing at reasonable interest rates.

Pursuant to PROMESA and the establishment of the Oversight Board on June 30, 2016, the United States Congress provided a mechanism to allow for the fiscal and economic discipline that ultimately resulted in the orderly restructuring of the Commonwealth obligations. After years of extensive litigation with creditors, on October 26, 2021, the Commonwealth enacted the Law to End the Bankruptcy of Puerto Rico (Law 53) to, among other things, approve the issuance of the New General Obligation Bonds and Contingent Value Instruments (CVIs) necessary to implement the restructuring transactions contemplated in the Seventh Amended Plan of Adjustment, subject to certain amendments that would preserve pension benefits. The Title III Court confirmed an amended version of the plan on January 18, 2022, and it became effective on March 15, 2022. On that date, the Commonwealth emerged from Title III of PROMESA.

Notwithstanding the circumstances existing on June 30, 2021, based on subsequent events that remediated the Commonwealth's financial condition and addressed its liabilities, management does not believe there is substantial doubt about the Commonwealth's ability to continue as a going concern as of the date of these basic financial statements.

# (b) Going Concern - Discretely Presented Component Units

The following major discretely presented component units have been identified as having substantial doubt about their ability to continue as a going concern. Each major discretely presented component unit's circumstances and remediation plan are described below:

#### (i) GDB

The stand-alone audited basic financial statements of GDB disclose that there is substantial doubt about GDB's ability to continue as a going concern for the following reasons:

 On March 23, 2018, GDB ceased its operations and management initiated an orderly winddown process, which included a restructuring of GDB's debts pursuant to a Qualifying Modification under Title VI of PROMESA, which became effective on November 29, 2018. Details of the Qualifying Modification are further discussed in Note 3. For this reason, the stand-alone audited

Notes to Basic Financial Statements
June 30, 2021

basic financial statements of GDB disclose that there is substantial doubt about GDB's ability to continue as a going concern.

For additional information about GDB's cessation of operations and implementation of the Qualifying Modification, refer to the notes of GDB's 2021 stand-alone audited basic financial statements.

### (ii) PREPA

The stand-alone audited basic financial statements of PREPA disclose that there is substantial doubt about PREPA's ability to continue as a going concern for the following reasons:

- PREPA has defaulted on various debt obligations and does not currently have sufficient funds available to repay its obligations as they come due.
- PREPA has an accumulated deficit of approximately \$9.2 billion as of June 30, 2021, and during the year ended June 30, 2021, the deficit increased by approximately \$1.2 billion.
- On July 2, 2017, the Oversight Board, at the request of the Governor, commenced a Title III case for PREPA by filing a petition for relief under Title III of PROMESA in the Title III Court. PREPA is currently operating under the protection of the Title III Court.
- In recent years, Puerto Rico's infrastructure systems have experienced devastating damage in the wake of several natural disasters. In September 2017, Puerto Rico was directly impacted by Hurricanes Irma and Maria, causing substantial island-wide damage to PREPA's Transmission and Distribution System and other assets. In January 2020, Puerto Rico experienced a magnitude 6.4 earthquake located near Puerto Rico's southwestern coast., which caused significant damage to two units at PREPA's Costa Sur power plant and left most of Puerto Rico without electricity for hours. The effects of the earthquake were quickly followed by the emergence of the COVID-19 pandemic, which has had a negative effect on PREPA's collections and revenues, further weakening its liquidity position. Russia's February 2022 invasion of Ukraine placed renewed emphasis on the worldwide dependence on fossil fuels, and the resulting supply disruption directly affected PREPA's operations by significantly (if temporarily) increasing fuel purchase costs.

## Remediation Plan - PREPA

On June 28, 2022, the Oversight Board certified a new fiscal plan that lays out a path for the operational and financial reorganization of PREPA and the transformation of Puerto Rico's energy system.

There is no certainty that any certified fiscal plan for PREPA will be fully implemented, or if implemented will ultimately provide the intended results.

On December 16, 2022, the Oversight Board filed the initial *Title III Plan of Adjustment of the Puerto Rico Electric Power Authority* [Case No. 17-4780, ECF No. 3110] and related PREPA Disclosure Statement [Case No. 17-4780, ECF No. 3111]. On March 1, 2023, in accordance with PROMESA sections 312 and 315, the Board filed the *Modified Second Amended Title III Plan of Adjustment of the Puerto Rico Electric Power Authority* [Case No. 17-4780, ECF No. 3296] on behalf of PREPA (the PREPA Plan of Adjustment) and a revised PREPA Disclosure Statement [Case No. 17-4780, ECF No. 3297]. On March 3, 2023, the Title III Court entered an order approving the PREPA Disclosure Statement. *See* ECF No. 23675.

The PREPA Plan of Adjustment incorporates three settlements reached in mediation between the Oversight Board and (i) Vitol Inc.; (ii) the Fuel Line Lenders; and (iii) National Public Finance

Notes to Basic Financial Statements
June 30, 2021

Guarantee Corporation. These settlements provide impaired accepting classes for the PREPA Plan of Adjustment.

The confirmation hearing on the PREPA Plan of Adjustment is currently scheduled to start on July 17, 2023. There is no certainty that the Title III Court will confirm the PREPA Plan, or that, if confirmed, the PREPA Plan will be fully implemented.

For further information, refer to the currently proposed versions of the PREPA Plan of Adjustment and PREPA Disclosure Statement, which are available at https://cases.ra.kroll.com/puertorico/Home-DocketInfo.

Detailed information about PREPA's conditions and events that raise doubt about its ability to continue as a going concern and its corresponding remediation plan are disclosed in the notes of PREPA's 2021 fiscal year stand-alone audited basic financial statements.

## (iii) UPR

The stand-alone audited basic financial statements of UPR disclose that there is substantial doubt about its ability to continue as a going concern for the following reasons:

- UPR had an accumulated deficit position of approximately \$2.4 billion as of June 30, 2021.
- UPR has had recurring operating losses, and has been highly dependent on the Commonwealth's appropriations to finance its operations, and has historically relied on GDB for liquidity. Approximately 45% of UPR's total revenues were derived from Commonwealth appropriations for the year ended June 30, 2021. UPR's ability to continue receiving similar operational support from the Commonwealth and obtaining external financing is uncertain.
- UPR has limited ability to raise operating revenues due to the economic and political related challenges of maintaining enrollment and increasing tuition.
- On June 29, 2017, UPR and the trustee for the University of Puerto Rico University System Refunding Bonds, Series P and Q (the UPR System Revenue Bonds) entered into a standstill agreement (the Standstill Agreement), pursuant to which the UPR agreed to transfer to a segregated account, for the benefit of the holders of the UPR System Revenue Bonds, certain amounts in respect of revenue pledged for the repayment of the UPR System Revenue Bonds on the condition that during the covered period of the Standstill Agreement the trustee would not institute, commence, or continue any legal proceeding against the UPR, the Commonwealth, or any of its agencies, instrumentalities, or municipalities thereof, to enforce rights related to UPR System Revenue Bonds. The Standstill Agreement has been subject to various extensions.

Remediation Plan - UPR

On May 27, 2021, the Oversight Board certified a new version of the UPR fiscal plan.

There is no certainty that any certified fiscal plan for UPR will be fully implemented, or if implemented will ultimately provide the intended results.

Detailed information about UPR's conditions and events that raise doubt about its ability to continue as a going concern and its corresponding remediation plan are disclosed in the notes of UPR's 2021 fiscal year stand-alone audited basic financial statements.

## (iv) Other Nonmajor Discretely Presented Component Units

There are other nonmajor discretely presented component units that have accumulated deficits and others that even without deficits, have outstanding debt payable to the DRA or subject to the

Notes to Basic Financial Statements
June 30, 2021

Moratorium Act and related executive orders. Similar, to the reasons presented above for the Commonwealth's Primary Government and its major discretely presented component units, there is uncertainty as to the ability of other nonmajor discretely presented component units to satisfy their obligations as they become due; therefore, raising substantial doubt about their ability to continue as a going concern.

Additionally, there are other non-major discretely presented component units that do not have a deficit position or loans outstanding with DRA as of June 30, 2021, and have not been impacted by the Moratorium Act and related executive orders. However, these entities are highly dependent on the financial support provided by the Commonwealth and depended on GDB as their only option to obtain financing to fund their operations. The financial support provided by the Commonwealth is contingent on inclusion of such entities in its General Fund's budget appropriations as approved by the Legislature (and subject to a budget certified by the Oversight Board). Any reduction in the amount of these contributions could result in financial difficulties for these entities, including the uncertainty as to their ability to satisfy their obligations as they become due, thereby raising substantial doubts about their ability to continue as a going concern.

# (3) PROMESA Proceedings

As discussed in Note 2, as of June 30, 2021, the Commonwealth and many of its component units were in an economic and fiscal crisis, which have caused, among other things, the initiation of financial measures directed to reinstate fiscal and financial stability, including a number of Commonwealth and federal laws that have been passed in recent years. On June 30, 2016, the U.S. Congress enacted PROMESA to address these problems. During the fiscal years subsequent to June 30, 2016, the Commonwealth, and other governmental entities such as COFINA, PRHTA, ERS, PREPA, PBA, GDB, PRIFA, PRCCDA, and PFC initiated PROMESA proceedings at the request of the Governor to restructure or adjust their existing debt. On March 15, 2022, the Commonwealth Plan of Adjustment became effective, thereby significantly reducing the Commonwealth's debt levels and ending the Island's fiscal crisis.

## (a) PROMESA and Puerto Rico Legislation

### (i) PROMESA

In general terms, PROMESA seeks to provide the Commonwealth with fiscal and economic discipline through, among other things: (i) the establishment of the Oversight Board, whose responsibilities include the certification of fiscal plans and budgets for the Commonwealth and its related entities; (ii) a temporary stay of all creditor lawsuits under Title IV of PROMESA; and (iii) two alternative methods to adjust unsustainable debt: (a) a voluntary debt modification process under Title VI of PROMESA, which establishes a largely out-of-court debt restructuring process through which modifications to financial debt can be accepted by a supermajority of creditors; and (b) a quasi-bankruptcy proceeding under Title III of PROMESA, which establishes an in-court debt restructuring process substantially based upon incorporated provisions of Title 11 of the United States Code (U.S. Bankruptcy Code). Each of these elements are divided among PROMESA's seven titles, as briefly discussed below.

#### (a) Title I – Establishment of Oversight Board and Administrative Matters

Upon PROMESA's enactment, the Oversight Board was established for Puerto Rico. As stated in PROMESA, "the purpose of the Oversight Board is to provide a method for a covered territory to achieve fiscal responsibility and access to the capital markets." On August 31, 2016, the President of the United States announced the appointment of the Oversight Board members. Each Oversight Board member is required to have "knowledge and expertise in finance, municipal bond markets, management, law, or the organization or operation of business or

Notes to Basic Financial Statements
June 30, 2021

government." The Oversight Board was "created as an entity within the territorial government for which it was established" and is expressly not an entity of the federal government, but it was also established to act independently from the Commonwealth government, such that neither the Governor nor the Legislature may "(1) exercise any control, supervision, oversight, or review over the Oversight Board or its activities; or (2) enact, implement, or enforce any statute, resolution, policy, or rule that would impair or defeat the purposes of PROMESA, as determined by the Oversight Board."

(b) Title II – Fiscal Plan and Budget Certification Process and Compliance

Title II sets forth the requirements for proposing and certifying fiscal plans and budgets for the Commonwealth and its instrumentalities. "Each fiscal plan serves as the cornerstone for structural reforms the Oversight Board deems necessary to ensure the territory, or instrumentality, will be on a path towards fiscal responsibility and access to capital markets."

Only after the Oversight Board has certified a fiscal plan may the Governor submit a fiscal year Commonwealth budget and fiscal year budgets for certain Commonwealth instrumentalities (as approved by the Oversight Board) to the Legislature.

In furtherance of the foregoing duties, PROMESA contains a provision that grants the Oversight Board powers to monitor compliance with certified fiscal plans and budgets and undertake certain actions, including spending reductions and the submission of recommended actions to the Governor that promote budgetary compliance. Please refer to the language of PROMESA for a complete description of the Oversight Board's powers related to fiscal plan and budgetary compliance. In addition, the United States Court of Appeals for the First Circuit has issued certain rulings regarding the interpretation of the Oversight Board's powers under PROMESA sections 204(a) and 108(a) that apply administrative law principles to statutes passed by the Commonwealth and certified as not significantly inconsistent with a Board-certified fiscal plan.

(c) Title III – In-Court Restructuring Process

Title III of PROMESA establishes an in-court process for restructuring the debts of Puerto Rico and other United States territories that is modeled after the process under Chapter 9 of the U.S. Bankruptcy Code.

The Oversight Board has sole authority to file a voluntary petition seeking protection under Title III of PROMESA, subject to the prerequisites therein.

In a Title III case, the Oversight Board acts as the debtor's representative and is authorized to take any actions necessary to prosecute the Title III case. Immediately upon filing the Title III petition, Bankruptcy Code section 362 (which is incorporated into Title III cases under PROMESA) applies to automatically stay substantially all litigation against the debtor (the Title III Stay). A Title III case culminates in the confirmation of a plan of adjustment of the debts of the debtor. The Oversight Board has the exclusive authority to file and modify a plan of adjustment prior to confirmation. Title III plans of adjustment have been confirmed and are currently effective for the Commonwealth, ERS, PBA, PRHTA, and COFINA.

(d) Title IV – Temporary Stay of Litigation, Government Reporting, and Other Miscellaneous Provisions

Title IV of PROMESA contains several miscellaneous provisions, including a temporary stay of litigation related to "Liability Claims," relief from certain wage and hour laws, the establishment of a Congressional Task Force on Economic Growth in Puerto Rico (the Task Force), the requirement that the Comptroller General of the United States submit two reports to Congress

Notes to Basic Financial Statements
June 30, 2021

regarding the public debt levels of the U.S. territories, and expansion of the federal government's small business HUBZone program in Puerto Rico.

Pursuant to PROMESA section 405, the enactment of PROMESA immediately and automatically imposed a temporary stay (the Title IV Stay) from June 30, 2016 (the date of PROMESA's enactment) through February 15, 2017, of all "Liability Claim" litigation commenced against the Commonwealth and its instrumentalities after December 18, 2015. A "Liability Claim" is defined as any right to payment or equitable remedy for breach of performance related to "a bond, loan, letter of credit, other borrowing title, obligation of insurance, or other financial indebtedness for borrowed money, including rights, entitlements, or obligations whether such rights entitlements, or obligations arise from contract, statute, or any other source of law related [thereto]" for which the Commonwealth or one of its instrumentalities was the issuer, obligor, or guarantor and such liabilities were incurred prior to June 30, 2016. The Title IV Stay was subject to a one-time 75-day extension by the Oversight Board or a one-time 60-day extension by the United States District Court. On January 28, 2017, the Oversight Board extended the Title IV Stay by 75 days to May 1, 2017, at which time the Title IV Stay expired.

Title IV of PROMESA also required several federal government reports. First, PROMESA established the Task Force within the legislative branch of the U.S. federal government. The Task Force submitted its report to Congress on December 20, 2016.

Second, PROMESA required the U.S. Comptroller General, through the Government Accountability Office (GAO), to submit a report to the House and Senate by December 30, 2017, regarding: (i) the conditions that led to Puerto Rico's current level of debt; (ii) how government actions improved or impaired its financial condition; and (iii) recommendations on new fiscal actions or policies that the Commonwealth could adopt. The GAO published this report on May 9, 2018.

Third, PROMESA required the U.S. Comptroller General, through the GAO, to submit to Congress by June 30, 2017, a report on public debt of the U.S. territories. In addition to its initial report, the GAO must submit to Congress updated reports on the public debt at least once every two-years. The GAO published its initial report on October 2, 2017. On June 30, 2021, the GAO published its latest biannual report on the public debt of the U.S. territories.

(e) Title V – Infrastructure Revitalization

Title V of PROMESA establishes the position of Revitalization Coordinator under the Oversight Board and provides a framework for infrastructure revitalization through an expedited permitting process for "critical projects" as identified by the Revitalization Coordinator.

(f) Title VI – Consensual, Out-of-Court Debt Modification Process

Title VI of PROMESA establishes an out-of-court process for modifying Puerto Rico's debts. Under PROMESA section 601(d), the Oversight Board is authorized to establish "pools" of bonds issued by each Puerto Rico government-related issuer based upon relative priorities. After establishing the pools, the government issuer or any bondholder or bondholder group may propose a modification to one or more series of the government issuer's bonds. If a voluntary agreement exists, the Oversight Board must issue a certification and execute a number of additional processes in order to qualify the modification.

The United States District Court for the District of Puerto Rico must enter an order approving the Qualifying Modification and vesting in the issuer all property free and clear of claims in respect of any bonds.

Notes to Basic Financial Statements
June 30, 2021

The Title VI process was successfully implemented to restructure certain debts of the GDB. The GDB Title VI process is discussed below under Discretely Presented Component Units – GDB, Qualifying Modification and Title VI Approval Process.

In addition, the Title VI process was utilized to restructure certain debts of PRIFA, PRCCDA and PFC, as discussed below under PRIFA Qualifying Modification for Rum Bonds, PRCCDA Qualifying Modification for PRCCDA Bonds, and PFC Qualifying Modification for PFC Bonds.

## (g) Title VII – Sense of Congress

Title VII of PROMESA sets forth the sense of Congress that "any durable solution for Puerto Rico's fiscal and economic crisis should include permanent, pro-growth fiscal reforms that feature, among other elements, a free flow of capital between territories of the United States and the rest of the United States."

### (ii) Puerto Rico Legislation

Act No. 101-2020, the Debt Responsibility Act, was enacted to "restore Puerto Rico's credibility and its access to the capital markets under reasonable terms . . . [and] help restore economic growth while protecting future generations of the mistakes of the past" by, among other things, establishing a comprehensive cap on all net tax-supported debt and a sublimit on secured and/or securitized debt incurred to pay debt service on the new COFINA bonds. In addition, the Commonwealth Plan of Adjustment and Confirmation Order include provisions requiring the Commonwealth to adhere to the Debt Responsibility Act and a Debt Management Policy [ECF No. 20353, Ex. J] that provides further guardrails for ongoing fiscal responsibility, including maximum limits on the Commonwealth's annual amount of debt service payments. For further information, refer to the Commonwealth Plan of Adjustment, Confirmation Order, and Debt Management Policy, which are available at https://cases.ra.kroll.com/puertorico/Home-DocketInfo.

Act No. 53-2021, the Law to End the Bankruptcy of Puerto Rico, was enacted on October 26, 2021, to, among other things, approve the issuance of the New GO Bonds and CVIs (each as defined and discussed below) necessary to implement the restructuring transactions contemplated in the Seventh Amended Plan. In addition to approving the Commonwealth's restructuring transactions, Act 53 conditioned the effectiveness of the Government's approval on the preservation of all accrued pension benefits owed to current public pension participants, which required the elimination of the proposed pension cuts, as discussed in part (b) below.

# (b) PROMESA Title III Cases

## (i) Commonwealth Title III Case

On May 3, 2017, at the request of the Governor, the Oversight Board commenced a Title III case for the Commonwealth by filing a petition for relief under Title III of PROMESA in the Title III Court. The deadline set by the Title III Court by which all creditors were required to file their proofs of claim against the Commonwealth was June 29, 2018. Approximately 119,034 claims were filed against the Commonwealth in the total aggregate asserted amount of approximately \$33.3 trillion. Of this amount, approximately 90,144 claims in the total aggregate asserted amount of approximately \$33.2 trillion have been withdrawn or expunged by an omnibus objection order entered by the Title III Court. As a result, approximately 7,440 claims in the total aggregate asserted amount of approximately \$76.3 billion remain outstanding (excluding claims pending objection, marked for future objection, or transferred or waiting to be transferred into ACR). The validity of these remaining claims have not yet been determined and such claims remain subject to the claims reconciliation process described

Notes to Basic Financial Statements
June 30, 2021

in section (vii) below. Accordingly, the numbers and amounts of claims identified above will change over time as objections are filed and determined by the Title III Court.

On July 30, 2021, the Oversight Board—as representative to the Commonwealth, ERS, and PBA in their respective Title III cases—filed its *Seventh Amended Title III Joint Plan of Adjustment of the Commonwealth of Puerto Rico, et al.* [ECF No. 17629] (the Seventh Amended Plan) and a corrected disclosure statement related thereto [ECF No. 17628], which was approved by the Title III Court.

On October 26, 2021, the Governor signed into law Act 53, which provided legislative approval for the bond transactions contemplated in the Seventh Amended Plan conditioned on the elimination of its monthly pension cut provisions in an amended version of that plan.

On November 3, 2021, the Oversight Board filed its *Modified Eighth Amended Title III Joint Plan of Adjustment of the Commonwealth of Puerto Rico, et al.* [ECF No. 19053] (the Eighth Amended Plan), which further revised the Seventh Amended Plan to eliminate its monthly pension cut provisions consistent with Act 53, among other things. The hearing to consider confirmation of the Eighth Amended Plan commenced on November 8, 2021 and concluded on November 23, 2021. The final modified version of the Eighth Amended Plan was filed on January 14, 2022 [ECF No. 19813-1] as confirmed, the Commonwealth Plan of Adjustment.

On January 18, 2022, the Title III Court entered its findings of fact and conclusions of law in connection with the Commonwealth Plan of Adjustment [ECF No. 19812] (the Commonwealth Findings of Fact) and an order confirming the Commonwealth Plan of Adjustment [ECF No. 19813] (the Commonwealth Confirmation Order). In both the Commonwealth Confirmation Order and Commonwealth Findings of Fact, the Title III Court found that Act 53 properly authorized the issuance of new bonds and provided adequate means for implementation of the Commonwealth Plan of Adjustment.

On March 15, 2022 (the Commonwealth Effective Date), the conditions precedent to the Effective Date of the Commonwealth Plan of Adjustment were satisfied and/or waived by the Oversight Board, thereby, causing the plan to become effective.

As of the Commonwealth Effective Date, the Commonwealth Plan of Adjustment reduced the Commonwealth's total funded debt obligations from approximately \$34.3 billion of prepetition debt to approximately \$7.4 billion, representing a total debt reduction of 78%. This debt reduction will also reduce the Commonwealth's maximum annual debt service (inclusive of COFINA) from approximately \$4.2 billion to \$1.15 billion, representing a total debt service reduction of 73%. Also as of the Commonwealth Effective Date, all of the legacy Commonwealth general obligation bonds, ERS bonds, and PBA bonds were discharged, and all of the Commonwealth, ERS, and PBA obligations and guarantees related thereto were discharged. In addition, all Commonwealth laws that required the transfer of funds from the Commonwealth to other entities have been deemed preempted, and the Commonwealth has no obligation to transfer additional amounts pursuant to those laws. Importantly, effectuating the Commonwealth Plan of Adjustment provides a path for Puerto Rico to access the credit markets and develop balanced annual budgets.

A critical component of the Commonwealth Plan of Adjustment is the post-Commonwealth Effective Date issuance of new general obligation bonds (the New GO Bonds) and contingent value instruments (CVIs) that provide recoveries to GO and PBA bondholders, as well as holders of clawback claims against the Commonwealth and certain of its component units and instrumentalities.

The New GO Bonds were issued with an aggregate original principal amount of approximately \$7.4 billion, consisting of approximately (i) \$6.6 billion of New GO CIBs, (ii) \$442.5 million of New GO CABs with a 5.375% interest rate, and (iii) \$288.2 million of New GO CABs with a 5.0% interest rate.

Notes to Basic Financial Statements

June 30, 2021

They have 11 different maturity dates and are secured by (a) a statutory first lien, (b) a pledge of the amounts on deposit in the Debt Service Fund, and (c) a pledge of the Commonwealth's full faith, credit, and taxing power in accordance with Article VI, Section 2 of the Commonwealth Constitution, and applicable Puerto Rico law. The New GO Bonds are be dated as of, and will accrue or accrete interest from, July 1, 2021.

The Commonwealth Plan of Adjustment provides for the issuance of CVIs, an instrument that gives a holder the right to receive payments in the event that certain triggers are met. The Commonwealth Plan of Adjustment establishes revenue-based performance benchmarks and permits the holders of CVIs to receive payments on account of the CVIs only if the benchmarks are exceeded. The CVIs issued under the Commonwealth Plan of Adjustment will be based on over-performance collections of the Commonwealth's 5.5% sales and use tax (SUT), with some CVIs also being subject to over-performance collections of rum tax. The CVIs represent a conditional promise by the Commonwealth to pay CVI holders only if the SUT or rum tax baselines are exceeded in a given fiscal year. The outperformance metric is measured as of the end of each fiscal year (i.e., June 30) beginning in fiscal year 2022 and is based on a SUT and rum tax collections baselines for fiscal years 2022 to 2043 as established in the Board-certified fiscal plan for the Commonwealth, dated May 27, 2020. As with the New GO Bonds, the Commonwealth pledged its full faith, credit and taxing power under the Puerto Rico Constitution and applicable Puerto Rico law for payment of the CVIs. The CVIs are deemed issued on July 1, 2021.

The CVIs are also divided into two categories: (i) general obligation debt CVIs (GO CVIs), which will be allocated to various holders of GO bondholder claims; and (ii) clawback debt CVIs (the Clawback CVIs), which will be allocated to claims related to HTA, PRCCDA, PRIFA, and MBA bonds. The GO CVIs have a 22-year term. The Clawback CVIs have a 30-year term. The GO CVIs are subject to a lifetime cap of \$3.5 billion, with maximum annual payments of \$200 million plus any unused amounts from previous years subject to cumulative annual payments not exceeding \$400 million. Similarly, the Clawback CVIs are subject to a \$5.2 billion aggregate lifetime cap, allocated across the different types of bond claims, with maximum annual payments of (i) \$175 million plus any unused amounts from previous years, not to exceed cumulative annual payments of \$350 million, for fiscal years 1-22 of the 30-year term; and (ii) \$375 million plus any unused amounts from previous years, not to exceed cumulative annual payments of \$750 million, for fiscal years 23-30 of the 30-year term. The CVIs also apply an annual payment waterfall in which the first \$100 million will be paid to GO CVIs and the next \$11,111,111 will be paid to Clawback CVIs.

The Commonwealth Plan of Adjustment classifies claims into 69 classes, which receive the following aggregate recoveries:

- Various categories of Commonwealth Bond Claims (Classes 15-50): 73% recovery consisting of cash, New GO Bonds, and GO CVIs.
- Various categories of PBA Bond Claims (Classes 1-12, 14): 79% recovery in cash in addition to the New GO Bonds and GO CVIs that PBA bondholders will receive on account of their CW Guarantee Claims.
- Various categories of clawback creditor claims (Classes 59-63): 23% recovery consisting of the Clawback CVIs.
- ERS Bond Claims (Class 65): 16% recovery consisting of cash and interests in the ERS Private Equity Portfolio.

Notes to Basic Financial Statements

June 30, 2021

- Various categories of General Unsecured Claims (Classes 13, 58, and 66): 21% recovery in cash.
- Other miscellaneous claims (Classes 52-57, 64, 67-69): 26% recovery in cash.

For general unsecured claims, the Commonwealth Plan of Adjustment provides for separate levels of creditor cash recoveries at each debtor, as applicable. All general unsecured claims against the Commonwealth, ERS, and PBA are discharged, except certain Eminent Domain/Inverse Condemnation Claims (as defined in the Commonwealth Plan of Adjustment) that are not discharged until they receive payment in full, subject to an appeal of the Title III Court's ruling on such claims. The First Circuit has affirmed the takings appeal, but if the issue is appealed to the United States Supreme Court and reversed, then the Eminent Domain/Inverse Condemnation Claims could be dischargeable and impaired. All other general unsecured creditors at the Commonwealth will receive a pro rata share of the general unsecured creditor reserve fund (the GUC Reserve), plus amounts received by the Avoidance Actions Trust (as defined in and established under the Commonwealth Plan of Adjustment) up to 40% of the value of their claim. The GUC Reserve was funded with \$200 million on the Commonwealth Effective Date and will be replenished with an additional aggregate total amount of \$375 million funded in incremental amounts annually through December 31, 2025. Depending on the outcome of the appeal regarding Eminent Domain/Inverse Condemnation Claims, the GUC Reserve amount could be reduced by up to \$30 million. ERS's general unsecured creditors will receive pro rata cash distributions from a fund established for ERS general unsecured creditors, which consists of \$500,000 plus any net recoveries by the Avoidance Actions Trust allocable to ERS. PBA's general unsecured creditors will be entitled to a cash payment equal to 10% of their claim upon allowance.

The Commonwealth Plan of Adjustment preserves all accrued pension benefits for active and retired public employees under Class 51. However, participants of the Retirement System for the Judiciary of the Commonwealth of Puerto Rico (JRS) and Teachers Retirement System of Puerto Rico (TRS) will be subject to a benefits freeze and the elimination of any cost-of-living adjustments (or COLAs) previously authorized under the JRS and TRS pension plans.

During the pendency of the PROMESA cases, a variety of legal issues were raised related to creditor claims. As a result of the recoveries provided under the Commonwealth Plan of Adjustment, the PRHTA Plan of Adjustment, the COFINA plan of adjustment, and the Title VI qualified modifications for GDB, PRIFA, and PRCCDA, substantially all of those litigation proceedings have been resolved and dismissed. Certain claims, however, were not discharged under the Commonwealth Plan of Adjustment, including: (i) the Eminent Domain/Inverse Condemnation Claims (Class 54); (ii) the Tax Credit Claims (Class 57); (iii) the resolution of certain claims subject to the ACR process (see Commonwealth Plan of Adjustment § 82.7); and (iv) certain Underwriter Actions related to indebtedness issued by the Commonwealth or any of its agencies or instrumentalities against any non-debtors (see Commonwealth Plan of Adjustment § 92.2(f)). Additional litigation proceedings were also dismissed upon the PRHTA Effective Date (defined below), which occurred on December 6, 2022.

Since the commencement of the Commonwealth's Title III Case, approximately \$16.3 billion in cash has been accumulated through February 2022, principally from the non-payment of debt service and fiscal adjustments made that resulted in fund balance surpluses. On the Commonwealth Effective Date, the available cash was distributed as follows (in thousands):

Notes to Basic Financial Statements
June 30, 2021

Available cash	\$	16,334
Effective date payments:		
Payment of GO/PBA/ERS bonds		(7,557)
Payment to System 2000 Defined Contribution plan participants		(1,377)
Payment to unsecured creditors, fees and other		(1,440)
Reserve for deferred payments to unsecured and other claims		(1,344)
Revolving reconstruction fund and other reserves	_	(2,452)
Excess - Liquidity retained by the Commonwealth	\$	2.164
Execute Equially rotalized by the Commonwealth	Ψ_	_,

For further information on the Commonwealth Plan of Adjustment, refer to the final versions of the Commonwealth Plan of Adjustment, Commonwealth Findings of Fact, and Commonwealth Confirmation Order, which are available at https://cases.ra.kroll.com/puertorico/Home-DocketInfo.

#### (ii) PRHTA Title III Case

On May 21, 2017, at the request of the Governor, the Oversight Board commenced a Title III case for PRHTA by filing a petition for relief under Title III of PROMESA in the United States District Court for the District of Puerto Rico. The deadline set by the Title III Court by which all creditors were required to file their proofs of claim against PRHTA was June 29, 2018. Approximately 2,297 claims were filed against PRHTA in the total aggregate asserted amount of approximately \$83.1 billion. Of this amount, approximately 1,493 claims in the total aggregate asserted amount of approximately \$13.7 billion have been withdrawn or expunged by an omnibus objection order entered by the Title III Court, expunged through the Commonwealth Plan of Adjustment or PRHTA Plan of Adjustment, or resolved through the ACR process. As a result, approximately 595 claims in the total aggregate asserted amount of approximately \$69.3 billion remain outstanding (excluding claims pending objection, marked for future objection, or transferred or waiting to be transferred into ACR). The validity of these remaining claims have not yet been determined and such claims remain subject to the claims reconciliation process, described in section (vii) below. Accordingly, the numbers and amounts of claims identified above will change over time as objections are filed and determined by the Title III Court.

On May 5, 2021, the Oversight Board—as representative of the Commonwealth and PRHTA—entered into the HTA/CCDA PSA with certain holders of PRHTA and PRCCDA bonds, Assured Guaranty Corp., and National Public Finance Guarantee Corp. to settle certain claims against the Commonwealth regarding the bonds issued by PRHTA and PRCCDA, as well as claims against those issuers. The terms of the HTA/CCDA PSA have been incorporated into the Commonwealth Plan of Adjustment.

On May 2, 2022, the Oversight Board filed an initial plan of adjustment for PRHTA in the Title III Court, which was subsequently amended on June 17, 2022 as the *Third Amended Title III Plan of Adjustment of the Puerto Rico Highways and Transportation Authority* [Case No. 17-3567-LTS, ECF No. 1242 1350] (the Third Amended Plan) and submitted with a corresponding disclosure statement [Case No. 17-3567-LTS, ECF No. 1241] that the Title III Court approved [Case No. 17-3567-LTS, ECF No. 1248]. The Third Amended Plan was further amended on August 7, 2022 as the *Fourth Amended Title III Plan of Adjustment of the Puerto Rico Highways and Transportation Authority* [Case No. 17-3567-LTS, ECF No. 1350] (the Fourth Amended Plan). The confirmation hearing on

Notes to Basic Financial Statements
June 30, 2021

the Fourth Amended Plan was held on August 17, 2022. Following the confirmation hearing, the Fourth Amended Plan was further amended on September 6, 2022 as the *Modified Fifth Amended Title III Plan of Adjustment of the Puerto Rico Highways and Transportation Authority* [Case No. 17-3567-LTS, ECF No. 1404] (as confirmed, the PRHTA Plan of Adjustment). On October 12, 2022, the Title III Court entered an order confirming the PRHTA Plan of Adjustment [Case No. 17-3567-LTS, ECF No. 1415] (the PRHTA Confirmation Order) and related findings of fact and conclusions of law [Case No. 17-3567-LTS, ECF No. 1416] (the PRHTA Findings of Fact).

On December 6, 2022 (the PRHTA Effective Date), the conditions precedent to the Effective Date of the PRHTA Plan of Adjustment were satisfied and/or waived by the Oversight Board, and the PRHTA Plan of Adjustment became effective. Accordingly, the PRHTA Plan of Adjustment has been confirmed and is currently effective as of the date hereof.

As of the PRHTA Effective Date, the PRHTA Plan of Adjustment significantly reduced PRHTA's debt burden. Specifically, the PRHTA Plan of Adjustment reduced PRHTA's funded debt by 75%, from approximately \$6.4 billion to \$1.245 billion senior and \$359 million subordinate PRHTA toll road-supported debt.

For further information, refer to the final versions of the HTA Plan of Adjustment, PRHTA Findings of Fact, and PRHTA Confirmation Order, which are available at https://cases.ra.kroll.com/puertorico/Home-DocketInfo.

### (iii) ERS Title III Case

On May 21, 2017, at the request of the Governor, the Oversight Board commenced a Title III case for ERS by filing a petition for relief under Title III of PROMESA in the United States District Court for the District of Puerto Rico. All obligations against ERS were resolved through the Commonwealth Plan of Adjustment as described in section (i) above.

On the Commonwealth Effective Date, the ERS Bond Claims (Class 65) were discharged, and all related litigation dismissed in exchange for a 16% recovery consisting of cash and interests in the ERS Private Equity Portfolio (defined below). Specifically holders of the ERS Bonds received (i) \$373 million in cash distributions, with such cash payments being made available from ERS and the Commonwealth from the purchase of ERS assets, and (ii) interest in a trust holding a portfolio of private equity interests held by ERS as of the Commonwealth Effective Date (the ERS Private Equity Portfolio), which assets continue to be managed by ERS up to the date that such assets are purchased by the Commonwealth or holders of the ERS Bonds Claims, pursuant to an election provided in the Commonwealth Plan of Adjustment (the Bondholder Election). In particular, under the Commonwealth Plan of Adjustment, (i) the Commonwealth is granted an option through April 10, 2023 to purchase the ERS Private Equity Portfolio for \$70,750,000, (ii) in the event the Commonwealth declines to exercise such option, pursuant to the Bondholder Election, ERS bondholders have the option to purchase the ERS Private Equity Portfolio for \$70,750,000, plus such amount as may be necessary to reimburse the Commonwealth for any funded shortfall amounts in connection with the ERS Private Equity Portfolio, and (iii) in the event that the Bondholder Election is not exercised, the Commonwealth shall purchase the ERS Private Equity Portfolio for \$70,750,000.

The Commonwealth Plan of Adjustment also preserves all accrued pension benefits for active and retired public employees under Class 51, such that all accrued pension benefit claims are not reduced or modified and will be paid under the PayGo system. However, JRS and TRS participants will be subject to a benefits freeze and the elimination of any cost-of-living adjustments previously authorized under the JRS and TRS pension plans.

Notes to Basic Financial Statements
June 30, 2021

For further information, refer to the final versions of the Commonwealth Plan of Adjustment, Commonwealth Findings of Fact, and Commonwealth Confirmation Order, which are available at https://cases.ra.kroll.com/puertorico/Home-DocketInfo.

# (iv) PREPA Title III Case

On July 3, 2017, at the request of the Governor, the Oversight Board commenced a Title III case for PREPA by filing a petition for relief under Title III of PROMESA in the United States District Court for the District of Puerto Rico. The deadline set by the Title III Court by which all creditors were required to file their proofs of claim against PREPA was June 29, 2018. Approximately 4,741 claims have been filed against PREPA in the total aggregate asserted amount of approximately \$27.8 billion. Of this amount, approximately 1,181 claims in the total aggregate asserted amount of approximately \$7.7 billion have been withdrawn or expunged by an omnibus objection order entered by the Title III Court. As a result, approximately 459 claims in the total aggregate asserted amount of approximately \$16 billion remain outstanding (excluding claims pending objection, marked for future objection, or transferred or waiting to be transferred into ADR). The validity of these asserted claims have not yet been determined and all claims remain subject to the claims reconciliation process, described in section (vii) below. Accordingly, the numbers and amounts of claims identified above will change over time as objections are filed and determined by the Title III Court.

On December 16, 2022, the Oversight Board filed the initial *Title III Plan of Adjustment of the Puerto Rico Electric Power Authority* [Case No. 17-4780, ECF No. 3110] and related PREPA Disclosure Statement [Case No. 17-4780, ECF No. 3111]. On March 1, 2023, the Board filed its *Modified Second Amended Title III Plan of Adjustment of the Puerto Rico Electric Power Authority* [Case No. 17-4780, ECF No. 3296] (the PREPA Plan of Adjustment) and a revised PREPA Disclosure Statement [Case No. 17-4780, ECF No. 3297]. On March 3, 2023, the Title III Court entered an order approving the PREPA Disclosure Statement. *See* ECF No. 23675.

The PREPA Plan of Adjustment incorporates three settlements reached in mediation between the Oversight Board and (i) Vitol Inc.; (ii) the Fuel Line Lenders; and (iii) National Public Finance Guarantee Corporation. These settlements provide impaired accepting classes for the PREPA Plan of Adjustment.

The confirmation hearing on the PREPA Plan of Adjustment is currently scheduled to start on July 17, 2023.

## (v) PBA Title III Case

On September 27, 2019, the Oversight Board, at the request of the Governor, commenced a Title III case for PBA by filing a petition for relief under Title III of PROMESA in the United States District Court for the District of Puerto Rico. The deadline by which all creditors were required to file their proofs of claim against PBA was June 26, 2020. Approximately 416 claims have been filed against PBA in the total aggregate asserted amount of approximately \$7.1 billion. Of this amount, approximately 91 claims in the total aggregate asserted amount of approximately \$6.6 billion have been withdrawn or expunged by an omnibus objection order entered by the Title III Court. As a result, approximately 205 claims in the total aggregate asserted amount of approximately \$403.8 million remain outstanding (excluding claims pending objection, marked for future objection, or transferred or waiting to be transferred into ACR). The validity of these asserted claims have not yet been determined and all claims remain subject to the claims reconciliation process, described in section (vii) below. Accordingly, the numbers and amounts of claims identified above will change over time as objections are filed and determined by the Title III Court.

Notes to Basic Financial Statements
June 30, 2021

All obligations against PBA were resolved through the Commonwealth Plan of Adjustment as described in section (b)(i) above.

On the Commonwealth Effective Date, the Commonwealth Plan of Adjustment provided for a 79% recovery in cash, in addition to the New GO Bonds and GO CVIs that bondholders will receive on account of their CW Guarantee Claims for holders of PBA Bond Claims (Classes 1-12, 14). In addition, all legacy PBA bonds have been discharged and all related litigation has been resolved and dismissed.

For further information, refer to the final versions of the Commonwealth Plan of Adjustment, Commonwealth Findings of Fact, and Commonwealth Confirmation Order, which are available at https://cases.ra.kroll.com/ puertorico/Home-DocketInfo.

### (vi) Claims Reconciliation Process for Title III Cases

On October 16, 2018, the Oversight Board filed a motion seeking the approval of certain limited claim objection procedures designed to complete the claims reconciliation process in a timely, efficient, and cost-effective manner.

On June 5, 2019, the Oversight Board filed a motion for the Title III Court to authorize alternative dispute resolution (ADR) procedures to resolve certain general unsecured claims. At the omnibus hearing held on July 24, 2019, the Title III Court indicated that it supported an ADR process, but that the proposed ADR procedures included a number of practical barriers to implementation, including a lack of detail on what types of claims would be subject to the ADR procedures, and failure of proposed ADR procedures to comply with federal rules and due process requirements. On January 7, 2020, the Oversight Board submitted an amended motion to approve ADR procedures (the ADR Procedures), which the Title III Court approved on April 1, 2020. The Commonwealth and Oversight Board are currently in the process of reviewing claims to be resolved through the ADR Procedures.

For additional information regarding creditor recoveries contemplated under the Commonwealth Plan of Adjustment, refer to Note 3(c)(i) above and the final versions of the Commonwealth Plan of Adjustment, Commonwealth Findings of Fact, and Commonwealth Confirmation Order, which are available at https://cases.ra.kroll.com/ puertorico/Home-DocketInfo.

### (vii) PRIFA Qualifying Modification for Rum Bonds

On January 20, 2022, the U.S. District Court for the District of Puerto Rico entered an order approving the qualifying modification (the PRIFA Qualifying Modification) for the Special Tax Revenue Bonds, Section 2005A, Special Tax Revenue Bonds, Series 2005B, Special Tax Revenue Refunding Bonds, Series 2005C, and Special Tax Revenue Bonds (collectively, the PRIFA Rum Bonds). On March 15, 2022, the Commonwealth Plan of Adjustment became effective together with the PRIFA Qualifying Modification.

On the effective date of the PRIFA Qualifying Modification, all claims related to PRIFA's Rum Bonds, including extensive litigation related thereto, were resolved in exchange for the following distributions made under the Commonwealth Plan of Adjustment and the PRIFA Qualifying Modification:

- \$193.5 million in cash from the Commonwealth;
- CVIs triggered by both (i) outperformance of general fund rum tax collections relative to the
  projections contained in the Oversight Board's Fiscal Plan for the Commonwealth, and (ii) a
  27% allocation of outperformance of the SUT relative to the Oversight Board's projections
  contained in its May 27, 2020, certified fiscal plan for the Commonwealth; and

Notes to Basic Financial Statements
June 30, 2021

 Approximately \$34.7 million and \$21.7 million for the fees of certain monoline insurers for supporting the Commonwealth Plan of Adjustment and the PRIFA Qualifying Modification, respectively, among other fees.

The total distributions to PRIFA creditors on account of the PRIFA-related CVIs are subject to a lifetime aggregate cap of approximately \$1.3 billion. The CVIs will be general obligations of the Commonwealth issued pursuant to the Commonwealth Plan of Adjustment.

On the effective date of the PRIFA Qualifying Modification, the PRIFA Rum Bonds were canceled and discharged, and bondholders released all remaining claims related to the PRIFA Rum Bonds.

# (viii) PRCCDA Qualifying Modification for PRCCDA Bonds

On January 20, 2022, the U.S. District Court for the District of Puerto Rico entered an order approving the qualifying modification (the PRCCDA Qualifying Modification) for the Series 2006 PRCCDA Bonds (the PRCCDA Bonds). On March 15, 2022, the Commonwealth Plan of Adjustment became effective together with the PRCCDA Qualifying Modification.

The PRCCDA Qualifying Modification resolves all claims related to the PRCCDA Bonds, including extensive litigation related thereto, in exchange for (i) a 4% allocation of the Clawback CVIs issued pursuant to the Commonwealth Plan of Adjustment (premised on outperformance of the SUT relative to the Oversight Board's projections contained in its May 27, 2020 certified fiscal plan for the Commonwealth), (ii) holders' pro rata share of \$97 million of cash in deposit accounts held by the Tourism Company at FirstBank, and (iii) certain fees in connection with bondholder support for the restructuring. The PRCCDA-related portion of the CVIs is subject to a lifetime aggregate cap of approximately \$217 million. The CVIs are general obligations of the Commonwealth issued pursuant to the Commonwealth Plan of Adjustment.

On the effective date of the PRCCDA Qualifying Modification, the PRCCDA Bonds were canceled and discharged, and PRCCDA bondholders released all remaining claims related to the PRCCDA Bonds.

### (ix) PFC Qualifying Modification for PFC Bonds

On January 20, 2022, FAFAA, on behalf of PFC, entered into a Restructuring Support Agreement (the PFC RSA) with holders of a majority of those certain Series 2011A, Series 2011B, and Series 2012A Commonwealth Appropriation Bonds (the PFC Bonds). The PFC RSA provides for a restructuring and discharge of the PFC Bonds under a Title VI Qualifying Modification (the PFC Qualifying Modification). The PFC Qualifying Modification further provides that those promissory notes (the Notes) that were issued to the order of PFC by certain Commonwealth instrumentalities for the repayment of the PFC Bonds will be cancelled and extinguished and such entities will be discharged from any liability arising from or related to such promissory notes.

On October 25, 2022, FAFAA, on behalf of PFC, and the Oversight Board launched solicitation of the Qualifying Modification. On October 28, 2022, the Oversight Board, as the Title VI Administrative Supervisor, commenced a Title VI proceeding in the U.S. District Court for the District of Puerto Rico. The District Court approved the Qualifying Modification on December 14, 2022. As a result of the Qualifying Modification going effective on January 12, 2023, the PFC Bonds and the Notes have been canceled and discharged.

### (x) PRIFA-Ports Exchange

On December 27, 2019, PRIFA completed a private exchange that resulted in the resolution of over 92% of those certain Series 2011 bonds issued by PRIFA (Ports Authority Project) (the PRIFA-Ports

Notes to Basic Financial Statements
June 30, 2021

Bonds). At the time of the exchange, the PRIFA-Ports Bonds were outstanding in an amount of approximately \$190.6 million. Bondholders holding approximately \$177.2 million participated in the private exchange and received their pro rata share (based on the entire amount of PRIFA-Ports Bonds outstanding) of a cash payment of approximately \$82.4 million, resulting in the full resolution of such participating PRIFA-Ports Bonds. The recovery the PRIFA-Ports bondholders received in the exchange is in addition to the GDB DRA Bonds received by the PRIFA-Ports bondholders in connection with a settlement of the bondholders' letter of credit claims against GDB, which settlement was entered into as part of the GDB Title VI Qualifying Modification. After the exchange, the PRIFA-Ports Bonds remain outstanding in the total aggregate amount of approximately \$13.4 million.

## (c) Default of Bond Principal and Interest Payments

As a result of the Commonwealth Effective Date, the bond obligations of the Commonwealth, PBA, PRIFA, ERS, PA and PRCCDA have been discharged and in certain instances, replaced with new bond debt, as described in Note 3(b) above.

The table below summarizes the past due balance of principal and interest on bonds of major component units as of April 10, 2023 (in thousands):

	Principal	Interest	Past due Balance
Major component units:			
PRHTA	779,232	1,186,045	1,965,277
PREPA	1,983,194	2,353,610	4,336,804
Total	\$	3,539,655	6,302,081

# (4) Accounting Changes and Correction of Errors

During 2021, the Commonwealth identified various errors related to prior year basic financial statements. Additionally, during the year there was a change in reporting entity at the primary government and discretely presented component units. The impact of the related adjustments to beginning net position/fund balance are as follows:

### **Governmental and Business-type Activities**

The following table summarizes the changes to net position at the beginning of the year as previously reported for the Governmental and Business-type Activities in the government-wide financial statements (in thousands):

	_	Governmental Activities	Business-type Activities
Net position (deficit) – July 1, 2020, as previously reported Entity that was a discretely presented component unit in fiscal year 2020, but a program of the Primary	\$	(60,308,256)	500,087
Government in fiscal year 2021 (change in reporting entity) Correction of errors:		10,836	_
Understatement of accounts receivable (a)		177,259	_
Various miscellaneous errors (b)	-	2,912	1,093
Net position (deficit) – July 1, 2020, as restated	\$	(60,117,249)	501,180

Notes to Basic Financial Statements
June 30, 2021

### Change in Reporting Entity

The nature of operations of Puerto Rico Trade and Export Company (PRTEC), a former discretely presented component unit, changed to the extent of becoming a program of the Primary Government, thus causing a change in reporting entity.

Correction of Material Error - Governmental Activities

The correction of the error in the beginning net position of Governmental Activities include the following:

(a) An adjustment to recognize a financial claim over the 2008 Bond Note assigned related to debt service payment of the 2008 Capital Fund Bond previously made by PHA and charged as pass-through contributions.

Correction of Immaterial Errors – Governmental Activities

(b) Other miscellaneous errors corrected during the current fiscal year.

Correction of Immaterial Errors – Business-type Activities

The correction of errors in the beginning net position of the Business-type Activities includes the following:

(b) Other miscellaneous errors corrected during the current fiscal year.

#### **Governmental Funds**

The following table summarizes the changes to fund balances (deficit) at the beginning of the year as previously reported for the governmental funds (in thousands):

	_	General Fund	Nonmajor governmental funds
Fund balances (deficit) – July 1, 2020, as			
previously reported:	\$	7,924,484	(961,956)
Entity that was a discretely presented component unit			
in fiscal year 2020, but a program of the Primary			
Government in fiscal year 2021 (change in reporting entity)		(689)	_
Correction of errors:			
Understatement of accounts receivable (a)		177,259	_
Understatement/Overstatement of interfund transaction (b)		3,073	(3,073)
Fund balances (deficit) – July 1, 2020, as restated	\$	8,104,127	(965,029)

## Change in Reporting Entity

The nature of operations of PRTEC, a former discretely presented component unit, changed to the extent of a becoming a program of the Primary Government, thus causing a change in reporting entity.

#### Correction of Material Error

The correction of the error in the beginning fund balance of the governmental funds include the following:

Notes to Basic Financial Statements
June 30, 2021

(a) An adjustment to recognize a financial claim over the 2008 Bond Note assigned related to debt service payment of the 2008 Capital Fund Bond previously made by PHA and charged as pass-through contributions.

## Correction of Immaterial Errors

(b) An overstatement of balance due from Primary Government corrected by PRIFA, a blended component unit.

## **Proprietary Funds**

The following table summarizes the changes to net position at the beginning of the year as previously reported for the proprietary funds (in thousands):

	_	Nonmajor Proprietary Funds
Net position (deficit) – July 1, 2020,		
as previously reported	\$	782,779
Correction of GASB Statement No. 73 amounts: (a)		
Correction of total pension liability		(55)
Correction of deferred outflow of resources - pension related		223
Correction of deferred inflow of resources - pension related		6
Various misceallaneous erros (b)	_	919
Net position (deficit) – July 1, 2020, as		
restated	\$	783,872

### Correction of Immaterial Errors

The correction of errors in the beginning net position of nonmajor proprietary funds includes a combination of the following:

- (a) Correction to prior year beginning balances of amounts related to GASB Statement No. 73 in the Bureau of Emergency Services 9-1-1.
- (b) Other miscellaneous errors corrected during the current fiscal year.

Notes to Basic Financial Statements

June 30, 2021

### **Discretely Presented Component Units**

The following table summarizes the changes to the beginning net position for certain discretely presented component units (in thousands):

Net deficit – July 1, 2020, as previously reported  Entity that was discretely presented component units in fiscal year 2020,	\$	(14,226,899)
but primary government in fiscal year 2021 (change in reporting entity)		(10,836)
Correction of errors:		
Application of GASB Statement		
No. 73: (a)		
Recognition of total pension liability		10,285
Recognition of deferred outflow		
of resources		(10,128)
Recognition of deferred inflow		
of resources		1,426
Application of GASB Statement		
No. 75: (b)		
Recognition of total OPEB liability		78
Recognition of deferred outflow		
of resources		4
Net overstatement of payables (c)		76,240
Various miscellaneous errors (d)	_	(303)
Net deficit – July 1, 2020 as restated	\$	(14,160,133)

#### Change in Reporting Entity

The nature of operations of PRTEC, a former discretely presented component unit, changed to the extent of a becoming a program of the Primary Government, thus causing a change in reporting entity.

## Correction of Immaterial Errors

The correction of errors in the beginning net position of discretely presented component units includes a combination of the following:

- (a) The impact of applying the guidance in GASB Statement No. 73. The error correction consisted of nonmajor component units recognizing the net effects of their proportionate share of ERS' beginning total pension liability, deferred outflows of resources for pension contributions made after the beginning total pension liability measurement date and deferred inflows of resources due to differences between the projected and the actual pension plan investment earnings in different measurement periods.
- (b) The impact of applying the guidance in GASB Statement No. 75 consisted of nonmajor component units recognizing their proportionate share of the total other postemployment benefits liability and deferred outflows of resources for benefits payments made after the beginning total other postemployment benefits liability measurement date (July 1, 2018).
- (c) An overstatement of accounts payable of approximately \$44.4 million in PRMBA; of approximately \$23 million in PRPA; of approximately \$3.3 in CCCPRC; of approximately \$3.2 million in PRMIMTA; of approximately \$2.1 million in LAPR; of approximately \$1.7 million in PRPBC; of approximately \$450 thousand in LRA; of approximately \$280 thousand in PRLA; and an understatement of approximately (\$2) million in PRTC basic financial statements.
- (d) Other miscellaneous errors corrected during the current fiscal year.

Notes to Basic Financial Statements
June 30, 2021

### (5) Deposits and Investments

### **Primary Government**

The Primary Government may invest in different types of securities, including among others domestic, international, and fixed income securities, among others.

The Primary Government maintains a cash and investment pool that is available for use by all funds, including some of the fiduciary funds. Each fund's portion of this pool is reported on the statement of net position and balance sheet as cash and cash equivalents.

## Cash and Cash Equivalents

Custodial credit risk for deposits is the risk that in the event of bank failure, the Commonwealth's deposit might not be recovered. The Commonwealth requires that public funds deposited in commercial banks in Puerto Rico must be fully collateralized for the amount deposited in excess of federal depository insurance. All securities pledged as collateral are held by banks in the Commonwealth's name. There is no formal policy for custodial credit risk for cash accounts opened with commercial banks outside of Puerto Rico.

The carrying amount of deposits of the Primary Government as of June 30, 2021, consists of the following (in thousands):

			Bank		
		Unrestricted	Restricted	Total	balance
Governmental activities:					
Commercial banks	\$ _	13,437,516	5,178,718	18,616,234	18,694,726
Total	\$ _	13,437,516	5,178,718	18,616,234	18,694,726
	_		Carrying amount		Bank
	_	Unrestricted	Restricted	Total	balance
Business-type activities: Commercial banks	\$	600,521	351,392	951,913	1,005,240
Under the custody of the U.S. Treasury	_		309,924	309,924	309,924
Total	\$ _	600,521	661,316	1,261,837	1,315,164

As of June 30, 2021, the total aggregate amount of the Primary Government's bank balance of deposits in commercial banks was approximately \$19.7 billion, covered by the FDIC or by collateral held by the Commonwealth's agent in the Commonwealth's name. Deposits of approximately \$310 million with the U.S. Treasury represent unemployment insurance premiums collected from employers that are transferred to the federal Unemployment Insurance Trust Fund in the U.S. Treasury. These deposits are uninsured and uncollateralized.

### Investments

Custodial Credit Risk – Custodial credit risk for investments is the risk that, in the event of the failure of the counterparty to the transaction, the Commonwealth may not be able to recover the value of the investment or collateral securities that are in the possession of an outside party.

Credit Risk – This is the risk of loss of principal or loss of a financial reward stemming from a borrower's failure to repay a loan or otherwise meet a contractual obligation. Investors are compensated for assuming credit risk by way of interest payments from the borrower or issuer of a debt obligation.

Notes to Basic Financial Statements
June 30, 2021

Credit risk is closely tied to the potential return of an investment, the most notable being that the yields on bonds correlate strongly to their perceived credit risk.

The Commonwealth's general investment policy is to apply the "prudent investor" rule, which states investments must be made with judgment and care under circumstances then prevailing, that persons of prudence, discretion, and intelligence exercise in the management of their own affairs, not for speculation but for investment, and considering the probable safety of their capital as well as the probable income to be derived. The prudent investor rule should be applied in the context of managing an overall portfolio.

Short-term funds of the agencies, including operating funds, may be invested in U.S. Treasury bills; U.S. Treasury notes or bonds with short-term maturities; short-term obligations of U.S. government agencies and instrumentalities classified within the highest rating category of Standard & Poor's Rating Services (S&P) and Moody's Investors Service (Moody's); fully insured or collateralized certificates of deposit of eligible financial institutions designated by the Commissioner of Financial Institutions and the Secretary of the DOT; prime commercial paper rated A1/P1 by S&P and Moody's or secured by an irrevocable line of credit of an institution rated within the highest rating category of S&P and Moody's or collateralized by government securities; bankers' acceptances (as alternatives to CDs) of eligible financial institutions doing business in Puerto Rico provided adequate collateral has been pledged; obligations of the Commonwealth and its instrumentalities with an expected rate of return similar to other securities with the same risk profile.

Longer term funds may also be invested in U.S. government and agency securities in the highest rating category of S&P and Moody's. This includes Taxable Municipal Bonds of state and local governments in the United States classified within the three (3) highest categories of at least two of the principal rating services; taxable municipal obligations of the Primary Government and its component units; structured investments (notes and other types of on balance sheet securities issued by a U.S. Government Agency or another financial institution in the highest rating category of at least two of the principal rating services); and any mortgage backed instrument issued by a U.S. Government Agency in the highest rating category of S&P and Moody's.

Concentration of Credit Risk – This is the risk of loss attributed to the magnitude of a government's investment in a single issuer. The Commonwealth policy on larger portfolios with positions in securities having potential default risk is to limit the investments in size so that in case of default, the portfolio's annual investment income will exceed a loss on a single issuer's securities.

Interest Rate Risk – It is the Commonwealth policy that a minimum 10% of the total portfolio be held in highly marketable U.S. Treasury bills or overnight investment instruments. Larger portfolios should not hold more than 30% of the portfolio in marketable instruments with maturities beyond one month. This policy should be followed as long as it does not reduce investment yields.

### **Governmental Activities**

The Governmental Activities investments consisted of approximately \$83.7 million in nonparticipating investment contracts (guaranteed investment contracts) that were exposed to custodial risk as uninsured, unregistered, and held by the counterparties or by their trust departments or agents, but not in the Primary Government's name.

Notes to Basic Financial Statements
June 30, 2021

As of June 30, 2021, the fair value of the Governmental Activities' investments based on the hierarchy of inputs was as follows (in thousands):

Investment type	_	Level 1	Level 2	Level 3	Total
U.S. government securities  External investment pools –  fixed-income securities:	\$	_	12,833	_	12,833
First American Money Market Fund Nonparticipating investment contracts: UniCredit Bank AG – Guaranteed:		23,365	_	_	23,365
Investment Contract	_			83,684	83,684
Total investments measured at fair value	\$ <u></u>	23,365	12,833	83,684	119,882
Investments measured at amortized cost or NAV: Dreyfus Government Cash					
Management					237,854
Money market funds Negotiable certificate of					29,295
deposits					1,693
Limited partnership/private equity					77,505
Other				_	2,217
Total investments				\$_	468,446

Notes to Basic Financial Statements
June 30, 2021

The following table summarizes the type and maturities of investments held by the Governmental Activities as of June 30, 2021 (in thousands). Investments by type in any issuer representing 5% or more of total investments have been separately disclosed. Expected maturities will differ from contractual maturities because counterparties may have the right to call or prepay obligations with or without call or prepayment penalties.

		Maturity (in years)					
Investment type	_	Within one year	After one to five years	After ten years	Total		
			iive years	yeurs			
U.S. government securities	\$	12,833	_	_	12,833		
Money market funds		29,295	_	_	29,295		
Negotiable certificates of deposits		1,693	_	_	1,693		
Other		_	2,217	_	2,217		
External investment pools –							
fixed-income securities:							
Dreyfus Government							
Cash Management		237,854	_	_	237,854		
Fisrt American Money Market Fund		23,365	_	_	23,365		
Nonparticipating investment							
contracts:							
Unicredit Bank AG-Guaranteed							
Investment Contract		_	_	83,684	83,684		
T. ( )   d   b ( )   20							
Total debt securities							
and fixed-income	•	005.040	0.047	00.004	000 044		
investment contracts	\$ _	305,040	2,217	83,684	390,941		
Equity securities:							
Limited parterships/private equity					77,505		
Total				_	468,446		
Reconciliation to the government-							
wide statement of net position:							
Unrestricted investments				\$	77,505		
Restricted investments				Ψ	390,941		
					,		
Total				\$ <u></u>	468,446		

Notes to Basic Financial Statements
June 30, 2021

The credit quality ratings (S&P) and fair value by investment type for the investments reported by the Governmental Activities as of June 30, 2021, consisted of the following (in thousands):

	Rating					
		A+	BBB+	Not	-	
	AAA	to A-	to B-	Rated	Total	
				29,295	29,295	
	_	_	_	1,693	1,693	
	_	_	_	2,217	2,217	
	237,854	_	_	_	237,854	
	_	_	23,365	_	23,365	
_			<u> </u>	83,684	83,684	
\$	237,854		23,365	116,889	378,108	
		237,854 — —	AAA to A	AAA to A- to B	AAA         A+ to A- to B- to B- to B- Rated         Not Rated           —         —         —         29,295           —         —         —         1,693           —         —         —         2,217           237,854         —         —         —           —         —         23,365         —           —         —         83,684	

Approximately \$12.8 million of the total Governmental Activities' investments consist of U.S. Treasury instruments, which carry no credit risk and therefore, are not included within the table above.

## **Investments in Limited Partnerships**

The fair value of investments in limited partnerships as of June 30, 2021, amounted to approximately \$77.5 million. The allocations of net gains and losses to limited partners are based on certain percentages, as established in the limited partnership agreements. Investments in limited partnerships are not rated by a nationally recognized statistical rating organization. The related credit risk is measured through credit analysis, periodic reviews of results of operations, and meetings of subject companies' management.

As of June 30, 2021, the Governmental Activities had capital commitments with limited partnerships and related contributions as follows (in thousands):

	-	Public sector commitments	Fiscal year contributions	Unfunded commitments	Fair value
Guayacán Fund of Funds II, L.P.:					
Employees' Retirement System of					
the Government of the					
Commonwealth of Puerto Rico	\$	25,000	_	1,319	292
Puerto Rico System of Annuities					
and Pensions for Teachers		25,000		1,319	295
Subtotal		50,000		2,638	587

Notes to Basic Financial Statements
June 30, 2021

		Public sector commitments	Fiscal year contributions	Unfunded commitments	Fair value
Guayacán Private Equity Fund, L.P.: Employees' Retirement System of the Government of the					
Commonwealth of Puerto Rico Puerto Rico System of Annuities		5,000	_	355	5,104
and Pensions for Teachers	_	5,000		355	4,601
Subtotal	_	10,000		710	9,705
Guayacán Private Equity Fund II, L.P.: Employees' Retirement System of the Government of the Commonwealth of Puerto Rico		25,000	_	453	21,096
Subtotal		25,000		453	21,096
Other Funds: Employees' Retirement System of the Government of the					
Commonwealth of Puerto Rico	_	69,880		2,988	46,117
Subtotal	_	69,880		2,988	46,117
Total	\$	154,880		6,789	77,505

# **Business-type Activities**

As of June 30, 2021, the fair value of the Business-type Activities' investments based on the hierarchy of inputs is as follows (in thousands):

Investment type		Level 1	Level 2	Level 3	Total	
U.S. government and agency						
securities	\$	_	3,699	_	3,699	
Mortgage and asset-backed						
securities:						
GNMA		_	579	_	579	
FNMA		_	1,374	_	1,374	
FHLMC		_	544	_	544	
Commercial mortgages		_	314	_	314	
Asset-backed securities		_	313	_	313	
Short-term bills and notes			625		625	
Other			244		244	
U.S. corporate bonds and notes		_	11,648	_	11,648	
Foreign corporate and						
government bonds and notes		_	532	_	532	
U.S. municipal notes		_	942	_	942	
External investment pools –						
equity securities			12,304		12,304	
Total investments						
measured at						
fair value	\$		33,118		33,118	

Notes to Basic Financial Statements
June 30, 2021

The following table summarizes the type and maturities of investments held by the Business-type Activities as of June 30, 2021 (in thousands). Investments by type in any issuer representing 5% or more of total investments have been separately disclosed. Expected maturities will differ from contractual maturities, because counterparties may have the right to call or prepay obligations with or without call or prepayment penalties.

Investment type		After one to five years	After five to ten years	After ten years		Total
U.S. government and agency						
securities	\$	1,482	553	1,664		3,699
Mortgage and asset-backed securities:						
GNMA		_	_	579		579
FNMA		1	_	1,373		1,374
FHLMC		34	_	510		544
Commercial mortgages		_	_	314		314
Asset-backed securities		313	_	_		313
Short term bills and note		_	625	_		625
Other		_	_	244		244
U.S. corporate bonds and notes		4,803	4,479	2,366		11,648
Foreign corporate and government						
bonds and notes		166	366	_		532
U.S. municipal notes	_	21		921		942
Total debt securities	\$	6,820	6,023	7,971	=	20,814
External investment pools – equity securities:						
ISHARES TR Russell 2000 EFT						2,070
Vanguard Index Funds S&P 500 EF	T					6,159
Vanguard Developed Markets EFT						4,075
Total					\$	33,118
Reconciliation to the government-wide statement of net position:						
Restricted investments					\$	33,118
Total					\$	33,118

Notes to Basic Financial Statements
June 30, 2021

The credit quality ratings (S&P) and fair value by investment type for the investments reported by the Business-type Activities as of June 30, 2021, consist of the following (in thousands):

		Rating								
			AA+		BBB+	BB+	B+	Not		
Investment type		AAA	to AA-	A+ to A-	to BBB-	to BB-	to B-	rated	Total	
Mortgage and asset-backed										
securities:										
FNMA	\$	1,374	_	_	_	_	_	_	1,374	
FHLMC		544	_	_	_	_	_	_	544	
Commercial mortgages		70	_	_	_	_	_	244	314	
Asset-backed securities		_	_	_	_	_	_	313	313	
Other		_	_	_	_	_	_	244	244	
U.S. corporate bonds and notes		308	1,135	3,899	5,389	201	462	254	11,648	
Foreign corporate and government										
bonds and notes		_	_	_	328	204	_	_	532	
U.S. municipal notes	_	724	98	3				118	943	
Total debt securities	\$	3,020	1,233	3,902	5,717	405	462	1,173	15,912	

Approximately \$4.9 million of the total Business-type Activities' investments consist of approximately \$579 thousands in U.S. Government National Mortgage Association (GNMA) securities, \$625 thousands in Short-term Bills and Notes and approximately \$3.7 million in U.S. Treasury Instruments, which carry no credit risk and therefore, are not included within the table above.

### **Fiduciary Funds**

Cash and Cash Equivalents

Cash and cash equivalents of the Fiduciary Funds as of June 30, 2021, consisted of the following (in thousands):

	_		Bank			
		Unrestricted	Restricted	Total	balance	
Commercial banks	\$ _	587,114		587,114	597,591	

Cash and cash equivalents consist of deposits with commercial banks and short-term investments. Short-term investments include money market funds and other cash equivalents.

## **Discretely Presented Component Units**

### **Deposits**

Cash and cash equivalents consist of demand deposits, interest bearing accounts, certificates of deposit, and bank investment contracts. Cash and cash equivalents of the discretely presented component units as of June 30, 2021, consisted of (in thousands):

Major Discretely Presented Component Units

	_		Bank		
		Unrestricted	Restricted	Total	balance
Commercial banks	\$_	1,508,935	1,871,231	3,380,166	3,362,067
Total	\$_	1,508,935	1,871,231	3,380,166	3,362,067

As of June 30, 2021, the major discretely presented component units had approximately \$105.5 million of cash and cash equivalents that were exposed to custodial credit risk as uninsured and uncollateralized.

Notes to Basic Financial Statements

June 30, 2021

## Nonmajor Discretely Presented Component Units

	_		Bank		
	_	Unrestricted	Restricted	Total	balance
Commercial banks Governmental banks	\$	729,324 543	650,640 —	1,379,964 543	1,347,130 4,853
Total	\$_	729,867	650,640	1,380,507	1,351,983

As of June 30, 2021, the nonmajor discretely presented component units had approximately \$4.9 million of cash and cash equivalents that were exposed to custodial credit risk as uninsured and uncollateralized.

Credit Risk – In addition to the investments permitted for the Primary Government, the discretely presented component units' investment policies allow management to invest in the following: certificates of deposit or Euro notes issued by financial institutions in the U.S. in which the issuer is classified in the highest rating category for short-term obligations and in the two highest rating category for long-term obligations as classified by S&P and Moody's: corporate notes and bonds classified in the highest categories of at least two of the principal rating services; taxable corporate debt issued through AFICA within the two (2) highest rating categories of at least two of the principal rating services; trust certificates (subject to prior written consultation with FAFAA); and Mortgage and Asset Backed Securities rated AAA by S&P or Aaa by Moody's; no more than 5% of a manager's assets at fair value shall be invested in the securities of any single issuer.

The discretely presented component units' investment policies establish limitations and other guidelines on amounts to be invested in the aforementioned investment categories and by issuer/counterparty and on exposure by country. In addition, such policies provide guidelines on the institutions with which investment transactions can be entered into.

The discretely presented component units' investment policies provide that investment transactions must be entered into with counterparties that are rated BBB+/A 1 or better by S&P's or equivalent rating by Fitch Ratings or Moody's, depending on the type and maturity of the investment and the counterparty to the transaction.

Concentration of credit risk – In addition, the investment policy specifies that no more than 5% of a manager's assets at fair value must be invested in the securities of any single issuer. The following table summarizes the type and maturities of investments held by the discretely presented component units as of June 30, 2021 (in thousands). Investments by type in any issuer representing 5% or more of total investments have been separately disclosed. Expected maturities will differ from contractual maturities, because counterparties may have the right to call or prepay obligations with or without call or prepayment penalties.

Notes to Basic Financial Statements
June 30, 2021

# **Discretely Presented Component Units**

As of June 30, 2021, the fair value of the discretely presented component units' investments based on the hierarchy of inputs is as follows:

Investment type		Level 1	Level 2	Level 3	_	Total
U.S. government securities	\$	49,445	_	_		49,445
U.S. government agencies notes:						
FHLB		_	15,024	_		15,024
FNMA		_	23,781	_		23,781
FHLMC		_	1,294	_		1,294
FFCB		_	436	_		436
Other		_	2,743	_		2,743
Mortgage and asset-backed securities:						
GNMA		_	54,630	_		54,630
FNMA		_	14,093	_		14,093
FHLMC		_	19,039	_		19,039
Commercial mortgages		_	138	_		138
Asset-backed securities		_	5,719	_		5,719
Other		_	1,386	_		1,386
U.S. corporate bonds and notes		_	134,227	_		134,227
U.S. municipal notes		_	62,763	_		62,763
Commonwealth agency bonds and notes		_	17,069	_		17,069
External investment pools – fixed –						
income securities		992	12,822	_		13,814
External investment pools – equity						
securities		23,705	_	_		23,705
U.S. corporate stocks		60,193	_	308,120		368,313
Other	_	37,486	8,990		_	46,476
Investments at fair value level	\$ _	171,821	374,154	308,120		854,095
Investments valued at NAV or amortized						
cost:						
Cash equivalent – money market fund						83,835
Negotiable certificates of deposit						21,581
Limited partnership/private equity						52,488
Guaranteed investments contract						98,583
External investment pools – equity securities						311,457
Total major component units					_	1,422,039
• •						
Total nonmajor component units					_	919,615
Total investments					\$ _	2,341,654

Notes to Basic Financial Statements
June 30, 2021

The following table summarizes the type and maturities of investments held by major discretely presented component units as of June 30, 2021 (in thousands). Investments by type in any issuer representing 5% or more of total investments have been separately disclosed. Expected maturities will differ from contractual maturities, because counterparties may have the right to call or prepay obligations with or without call or prepayment penalties.

	Maturity (in years)								
		Within one	After one to	After five to	After ten				
Investment type		year	five years	ten years	years	Total			
U.S. government securities	\$	10,771	9,348	21,755	7,571	49,445			
U.S. government sponsored	•	-,	-,-	,	, -	,			
agencies notes:									
FHLB		2,980	143	335	_	3,458			
FNMA		5,848	7,826	972	11.434	26,080			
FHLMC		-	1,734	111	8.716	10,561			
FFCB		102	334	· · · ·	-	436			
Other		16	1,498	1,229	_	2,743			
Mortgage and asset-backed securities:		10	1,400	1,225		2,140			
GNMA			14,215	26,113	14,302	54,630			
FNMA			941	3,815	9,337	14,093			
FHLMC		_	6,092	7,201	5,746	19,039			
Commercial mortgages		_	91	7,201	3,740 47	138			
5 5		_		400	47				
Asset-backed securities		_	5,237	482	4.050	5,719			
Other				333	1,053	1,386			
U.S. corporate bonds and notes		21,396	60,520	37,449	14,862	134,227			
U.S. municipal notes		_	3,624	2,167	56,972	62,763			
Commonwealth agency bonds and notes		_	800	7,805	8,464	17,069			
Money market funds		83,835	_	_	_	83,835			
Negotiable certificates of deposit		21,566	15	_	_	21,581			
External investment pools – fixed-									
income securities		17	464	511	12,822	13,814			
Nonparticipating investment contracts		_	67,101	_	23,578	90,679			
Other		38,148	1,016	10,657	4,559	54,380			
Total debt securities									
and fixed-income									
investment contracts	\$	184,679	180,999	120,935	179,463	666,076			
Equity securities:									
U.S. corporate stocks						368,313			
External investment pools –						300,313			
equity securities						335,162			
Limited partnership/private equity						52,488			
Total major									
component units						1,422,039			
Total nonmajor									
component units						919,615			
Total					\$	2,341,654			

Custodial Credit Risk — The discretely presented component units had approximately \$60 million (approximately \$.20 million and \$59.8 million at major and nonmajor discretely presented component units, respectively) in various types of U.S. government and agency securities, mortgage backed securities, and other investments that were exposed to custodial credit risk as uninsured, unregistered, and held by the counterparties or by their trust departments or agents, but not in the discretely presented component units' name.

Notes to Basic Financial Statements

June 30, 2021

Foreign Currency Risk – SIFC (a major discretely presented component unit) limits its exposure to foreign currency risk by limiting the total amount invested to 5% of the portfolio. As of June 30, 2021, the SIFC had the following investments denominated in foreign currency (in thousands):

Description	Currency	Fair value
Common and preferred stocks and equities	Australian dollar \$	1,401
	Swiss Franc	1,821
	Danish Krone	2,279
	Euro	17,382
	British Pound	4,314
	Hong Kong Dollar	2,237
	Indonesian Rupiah	590
	Japanese Yen	7,912
	Swedish Krona	3,009
	Singapore Dollar	834
	South African Rand	597
Total	\$_	42,376

#### Credit Ratings of Commonwealth's Bonds

The investment policies of the Commonwealth require its agencies and instrumentalities to hold only investment grade ratings debt securities in their investment portfolio. With over 9% and 60% of the investments at the Primary Government and discretely presented component unit level, respectively, with credit ratings no lower than "A" or without risks as of June 30, 2021, overall average credit ratings on the entire investment portfolio have remained within the Commonwealth's required investment policies, even after the downgrades. The remaining percentage of investments is either rated throughout the B spectrum or not rated, except for nonmajor discretely presented component units' investments in GDB, Primary Government Bonds, and Commonwealth's Municipalities Bonds of approximately \$294.7 million, all of which are rated D as of June 30, 2021.

#### (6) Receivables and Payables

#### Governmental and Proprietary Funds

Receivables in the governmental funds include approximately \$1.7 billion of accrued income, excise, and sales and use taxes. Intergovernmental receivables include approximately \$531.1 million from the federal government. In addition, the proprietary funds include \$60.7 million of unemployment, disability, and drivers' insurance premium receivables; approximately \$8.9 million receivable from private citizens, member institutions, and municipalities for patient services provided by the PRMeSA; and approximately \$775.2 million receivable from the U.S. Department of Health (USDOH), municipalities and private citizens and pharmacies for the related health insurance coverage services provided by PRHIA's operations. Payables in the governmental funds include approximately \$1.8 billion of trade accounts due to suppliers for purchase of merchandise and services rendered, and approximately \$92.5 million of salary related benefits owed to eligible police agents for annual salary increases, awards, and other monetary benefits granted to them through several laws dating back to 1954, and approximately \$614.7 million of tax refunds payable.

In accordance with GASB Technical Bulletin No. 2004 1, *Tobacco Settlement Recognition and Financial Reporting Entity Issue*, as amended (the TB), a receivable of \$37 million was recorded as other receivable in the government-wide financial statements and in the nonmajor governmental funds for estimated shipments from January 1 to June 30, 2021, which will be applied to debt service upon collection.

Notes to Basic Financial Statements
June 30, 2021

Additionally, the TB indicated that the trust designated as the Tobacco Settlement Authority (the Children's Trust in the case of the Commonwealth) should recognize a liability for the bonds payable and an expense (and liability if unpaid) in the same period in its stand-alone basic financial statements. The expense (and liability if unpaid) recognizes the contractual obligation to remit the proceeds of the bonds sold to the settling government (the Commonwealth). Since the Children's Trust is reported as a blended component unit, the TB indicates these remittances should be reported as transfers into the fund receiving the proceeds and transfers out of the fund that accounts for the activities of the Tobacco Settlement Authority. Since the Children's Trust has no contractual obligation, under its enabling legislation or elsewhere, to remit all bond proceeds or assets related to the Tobacco Settlement Authority to the settling government (the Commonwealth), the Children's Trust has not recognized an expense and liability for unpaid proceeds from the bonds since it records the expense as amounts are disbursed as grants to its settling government (including its instrumentalities) or third parties.

Prior to the enactment of Act 106-2017 on August 23, 2017, loans receivable from plan members were guaranteed by the contributions of plan members and by other sources, including mortgage deeds and any unrestricted amount remaining in the escrow funds. The originations of mortgage loans were frozen in December 2013 and those related to personal and cultural loans were frozen in November 2016. After August 23, 2017, pension benefits will be paid by each participating employers as the benefits become due. The allowance for adjustments and losses in realization is considered a general allowance for all categories of loans and interest receivable, except mortgage loans. As of June 30, 2021, the loans and interest receivable from plan members amounted to approximately \$349.8 and \$13.8 million, respectively, net of an escrow funds of mortgage loans and guarantee insurance reserve and allowance for adjustments and losses in realization of approximately \$44.6 million.

#### Discretely Presented Component Units - GDB

As of June 30, 2021, loans from GDB to public corporations and agencies of the Commonwealth (excluding municipalities) amounting to approximately \$864 million were repayable from the following sources (in thousands):

	<u> </u>	Amount
Repayment source:		
General fund and/or legislative appropriations		857,609
Operating revenues	<u></u>	6,159
Total	\$ _	863,768

For the fiscal year ended June 30, 2021, there were no disbursements and collections of principal of public-sector loans amounted to approximately \$26 million.

As of June 30, 2021, approximately \$864 million of the public-sector loans was impaired. The budget certified by the Oversight Board for fiscal years 2020 through 2021 did not include appropriations for the payment of debt service owed to GDB. In addition, as discussed in Note 3, the Commonwealth Plan of Adjustment discharged all appropriation claims, which includes any claim for an appropriation related to the repayment of a GDB loan.

Most loans to public corporations and agencies totaling approximately \$864 million were classified as nonaccrual. Interest income that would have been recorded under the original term of these loans amounted to approximately \$49 million in fiscal year 2021.

Notes to Basic Financial Statements
June 30, 2021

Loans to the private sector include the outstanding principal balance of mortgage loans granted to low and moderate-income families for the acquisition of single-family housing units and to developers of low and moderate-income multifamily housing units in Puerto Rico. These credit facilities, net of allowance for loan losses, amounted to approximately \$161 million as of June 30, 2021. Private sector loans classified as nonaccrual amounted to approximately \$79.2 million as of June 30, 2021. Interest income that would have been recorded if these loans had been performing in accordance with their original terms was approximately \$4.9 million in 2021.

#### Tax Abatements

The Commonwealth follows the provisions of GASB Statement No. 77, *Tax Abatement Disclosures*. This Statement defines a tax abatement and requires governments that enter into tax abatement agreements to disclose certain information about the agreements. The Commonwealth enters into tax abatement agreements with local businesses for the purpose of attracting or retaining businesses within the Commonwealth. Each agreement was negotiated under a local law, which allows the Commonwealth to abate property or income taxes for a variety of economic development purposes. The abatements may be granted to local businesses located within the Commonwealth or promising to relocate within the Commonwealth. Depending on the terms of the agreement and law, abated taxes may be subject to recapture upon default of the entity. The Commonwealth is not subject to any tax abatement agreements entered into by other governmental entities. There were no amounts received or receivable from other governments; there were no government made commitments other than to reduce taxes; there were no abatements disclosed separately, and no information was omitted if required by GASB Statement No. 77. The following table represents the abated revenues for the year ended June 30, 2021:

Name of program	Stipends received by certain physicians during their internship	Credit for construction investment in urban centers	Credit for investment in tourism development	Purchase: Tourism Development	Act 135 - 1997, Tax Incentives Law of 1998
Purpose of program	Tax exemption of stipends to resident physicians to keep them in the public service.	Tax abatement to promote and incentive the revitalization of Urban Centers through construction of living spaces. Promote increase in property values and create jobs.	The amount of credit for tourism investment. Every investor may claim a credit for tourism investment equal to 50% of its eligible investment.	Act 78 provides 90% exemption on income from eligible tourism activities, including benefits and dividends distributed from the exempt business to his shareholders or partners, as well as distributions in liquidation.	To provide the best economic and social interests of Puerto Rico through fixed income rates of the manufacturing industry.
Abated tax	Individual Tax	Individual Tax	Individual Tax	CorporateTax	CorporateTax
Authorizing statute/ordinance	PR Internal Revenue Code Section 1031.02 (a) 9	PR Internal Revenue Code Section 1051.08(b) (5) & Act 212 of 2002	Art. 5(f) Act 78-1993 Art. 14 Act 225-1995 Schedule B Part II Line 12 & Act 78 of 1993	Art. 5 Act 78 -1993	Act 135-1997
Eligibility requirement	Resident doctor training at a governmental hospital facility	Project certified by the Director of Urbanism of the Department of Transportation	The business must establish a qualified project certified by the PRTC.	Every investor (including a participant) will be entitled to a credit for tourism investment in securities of a fund.	Fixed Income rate decree signed with the favorable recommendation of the Secretary of Treasury and the Executive Director
Type of commitment made by the recipient of the abated tax	Complete internship in a public hospital.	Provide construction services directly related to the revitalization of urban centers.	Invest in the development of the local tourism industry.	Invest in the development of the local tourism industry.	Invest in the development of the local manufacturing industry.
How tax is reduced	Income Tax Credit	Income tax Credit	Income tax Credit	Credit for tourism investment equal to 50% of their eligible investment or their investment in securities of a fund, to be taken in 2 terms: The first half of said credit in the year in which the exemption is obtained and the balance of said credit, in the following year.	Reduction of Tax
Determination of abated tax	Abated tax amount determined by law	Abated tax percentage determined by law	Abated tax percentage determined by law	Abated tax percentage determined by law	Abated tax rate established by decree
Recapture agreement	none	none	none	none	none
Gross dollar amount of reduced tax	\$ 2,100,000	\$ 600,000	\$ 15,900,000	\$ 53,700,000	\$ 13,782,300,000

# Notes to Basic Financial Statements June 30, 2021

Name of program	Act 225 - 1995, Law on Agricultural Contributive Incentives of PR	Act 22 - 2012 Transfers of Investors to Puerto Rico	Credit for purchases of products manufactured in Puerto Rico	Credit for investment in film industry development (Act 27-2011 & Act 60-2019).	Act 20 - 2012, Export Services & Act 60 - 2019, Subtitle B Chapter 3
Purpose of program	The Act establishes the requirements to qualify the "bona fide"farmers and exempt them from the payment of all kinds of taxes on personal and real property, municipal license tax, taxes, income taxes, excise taxes and all municipal and/or state taxes or fees.	To attract new residents to Puerto Rico by providing a total exemption from Puerto Rico income taxes on all passive income realized or accrued after such individuals become bona fide residents of Puerto Rico.	Incentivize the manufacturing industry and local suppliers	To encourage the use of the state as a site for filming, for the digital production of films, and to develop and sustain the workforce and infrastructure for film, digital media, and entertainment production.	Act to promote the exportation of services, provides attractive tax incentives for companies that establish and expand their export services businesses in the Island. In addition, the law promotes investments on research and investments on research and investments or and invitatives from the academic and private sectors by granting credits and exemptions for these activities.
Abated tax	CorporateTax	CorporateTax	CorporateTax	Individual Tax	Individual Tax
Authorizing statute/ordinance	Act 225 - 1995	Act 22 -2012	Section 5(a)(1), Act 73 - 2008	Section 7.3 Act 27-2011, Act 60-2019	Act 20-2012, Act 60-2019
Eligibility requirement	Certification of Agricultural Bonafide Operation by the Department of Agriculture	Relocation to Puerto Rico and a ful- time resident as defined by law.	Exempt business that has a decree granted under this Act or under the previous incentive laws, must buy products manufactured in Puerto Rico, including components and accessories.	Investment certified by the Auditor as disbursed in relation to Production Expenses of Puerto Rico, not including payments made to Non-Resident Talent	Relocate operations to Puerto Rico
Type of commitment made by	50% or more of its income must	Transfer operations to Puerto Rico.	Purchase raw materials from local	Invest in the development of the local	Maintain operations and export
the recipient of the abated tax	derive from the agriculture industry.	Transier operations to rue to ruco.	businesses.	film industry.	services operating from Puerto Rico
How tax is reduced	Reduction of Tax	Reduction of Tax	Twenty-five percent (25%) of the purchases of such products, during the taxable year in which the referred credit is taken, up to a maximum of fifty percent (50%) of the aforementioned contribution.	xable year in which the referred it is taken, up to a maximum of fiffy percent (50%) of the	
Determination of abated tax		Abated tax percentage determined by	Abated tax rate established by	Abated tax percentage determined by	Abated tax determined by law and
Recapture agreement	law none	law none	decree none	law none	decree approval
Gross dollar amount of reduced tax	\$ 100,000	\$ 550,100,000			

## (7) Conditionally Allocated Receivables and Future Revenue

#### (a) COFINA Revenues

Act No. 91-2006, as amended, establishes that in each fiscal year, the first collections of the 5.5% of the SUT ultimately are deposited in the COFINA Revenues Fund and applied to fund the Fixed Income Amount. Under Act No.91-2006, the Fixed Income Amount increases each fiscal year at a statutory rate of 4.0% up to \$1.85 billion. COFINA Revenues are the first funds up to an amount equal to fifty-three and sixty-five one hundredths percent (53.65%) of the Fixed Income Amount for each fiscal year and all legal and equitable rights, title, and interest thereto. Regardless of the level of 5.5% SUT collections, Act No.91-2006 requires that in each fiscal year all collections of the 5.5% SUT be deposited in the COFINA Revenues Fund until an amount equal to the Pledged Sales Tax Base Amount is deposited before any collections of the 5.5% SUT are deposited in the Commonwealth's General Fund. The COFINA Pledged Taxes are the present and future revenues and collections generated by the portion of sales tax that corresponds to a tax rate of five and one-half (5.5) percent and the substituted collateral, if any. The substituted collateral is all or a portion of a tax of general applicability throughout Puerto Rico that is enacted in full substitution of the COFINA Pledged Taxes or otherwise constitutes like or comparable security for the New COFINA Bonds.

The Pledged Sales Tax Base Amount in the fiscal year ended June 30, 2021, amounted to approximately \$847.1 million. For fiscal year 2021, debt service paid by COFINA amounted to approximately to \$430.1 million.

# (b) PRIFA Allocated Revenue

The following revenue (collectively, the PRIFA Allocated Revenue) was conditionally allocated by the Commonwealth to PRIFA, subject to the provisions of Article VI, Section 8, of the Commonwealth's Constitution. As further discussed in Note 3, all laws related to the conditional allocation of the PRIFA

Notes to Basic Financial Statements
June 30, 2021

Allocated Revenue to PRIFA have been deemed preempted by the Commonwealth Plan of Adjustment and the Commonwealth has no obligation to transfer additional amounts pursuant to those laws.

## (i) Federal Excise Taxes

Rum manufactured in Puerto Rico is subject to federal excise taxes once exported to the United States; however, such excise taxes are returned by the Internal Revenue Service (IRS) to the Commonwealth. Act No. 44-1988, as amended (the PRIFA Act), conditionally allocates the first \$117 million of these federal excise taxes received by the Commonwealth be transferred to PRIFA, a blended component unit of the Commonwealth, each fiscal year. Historically, a portion of this first \$117 million of federal excise taxes was used for the repayment of PRIFA's Special Tax Revenue Bonds. Receipt of the federal excise taxes is subject to a number of factors, including the continued imposition and remittance of such taxes to the Commonwealth and conditions affecting the Puerto Rico rum industry. The amount of federal excise taxes to be received by the Commonwealth is currently expected to decrease, although the exact amount cannot be determined. For the year ended June 30, 2021, the \$117 million conditionally allocated by Act No. 44-1988 was not appropriated to PRIFA.

As further discussed in Note 3, all laws related to the conditional allocation to PRIFA of the first \$117 million of federal excise taxes have been preempted by the Commonwealth Plan of Adjustment and the Commonwealth has no obligation to transfer such amounts to PRIFA pursuant to those laws.

## (ii) Petroleum Products Tax

The PRIFA Act and the Puerto Rico Internal Revenue Code of 2011, as amended (the Puerto Rico Code) imposes a petroleum products tax on non-diesel products (\$6.25 per barrel initially) and conditionally allocates the revenue therefrom to PRIFA to be used for payment of certain of its bonds and notes, in particular, the Dedicated Tax Fund Revenue Bond Anticipation Notes (the PRIFA BANs) issued on March 16, 2015, to redeem certain PRHTA BANs. For fiscal year 2021, no revenues were allocated.

As further discussed in Note 3, all laws related to the conditional allocation to PRIFA of this revenue stream have been preempted by the Commonwealth Plan of Adjustment and the Commonwealth has no obligation to transfer additional amounts pursuant to those laws.

#### (c) PRHTA Allocated Revenue

The following revenues (collectively, the PRHTA Allocated Revenues) have been conditionally allocated by the Commonwealth to PRHTA, subject to the provisions of Article VI, Section 8 of the Commonwealth's Constitution. Prior to May 3, 2017, the PRHTA Allocated Revenues were retained by the Commonwealth pursuant to Article VI, Section 8 of the Commonwealth's Constitution. Subsequent to the filing of the Commonwealth's Title III case on May 3, 2017, the PRHTA Allocated Revenues have been retained by the Commonwealth for numerous reasons, including application of the automatic stay under Title III of PROMESA. The treatment of retained revenues and allocation of the potential outperformance of the 5.5% SUT relative to the Oversight Board's Fiscal Plan were resolved under the HTA/CCDA PSA, the terms of which were approved in the Commonwealth Plan of Adjustment for the issuance of Clawback CVIs for Commonwealth clawback creditors and are addressed in the PRHTA Plan of Adjustment ([the confirmation of which remains pending at this time]).

As further discuss in Note 3, all laws related to the conditional allocation of the PRHTA Allocated Revenues to PRHTA have been deemed preempted under the Commonwealth Plan of Adjustment and the Commonwealth has no obligation to transfer additional amounts pursuant to those laws.

Notes to Basic Financial Statements
June 30, 2021

#### (i) Gasoline and Gas Oil Taxes

The Puerto Rico Code currently imposes a \$0.16 per gallon tax on gasoline and a \$0.04 per gallon tax on gas oil and diesel oil. Prior to the Effective Date of the Commonwealth Plan of Adjustment, the Commonwealth conditionally allocated the entire \$0.16 tax on gasoline and \$0.04 tax on gas oil and diesel oil to PRHTA as a source of revenue.

# (ii) License Fees

Under Act No. 22-2000, as amended, known as the "Vehicle and Traffic Law," the Commonwealth imposes annual license fees on various classes of motor vehicles. Fifteen dollars (\$15) of each such annual license fee was conditionally allocated to PRHTA to be used as a source of revenue. Prior to the Effective Date of the Commonwealth Plan of Adjustment, Act No. 30-2013 conditionally assigned the remaining twenty-five dollars (\$25) of each such annual license fee to PRHTA.

# (iii) Petroleum Products Tax

Prior to the Effective Date of the Commonwealth Plan of Adjustment, the Puerto Rico Code also allocated to PRHTA \$9.50 per barrel or fraction thereof of petroleum products excise tax (which include crude oil, unfinished oil, and derivative products). The tax is imposed on any petroleum product introduced, consumed, sold, or transferred in the Commonwealth.

# (iv) Cigarette Tax

Prior to the Effective Date of the Commonwealth Plan of Adjustment, a portion of the proceeds of the cigarette tax imposed by Section 3020.05 of the Puerto Rico Code (approximately \$20 million) has been conditionally allocated to PRHTA.

As further discuss in Note 3, on the Effective Date of the Commonwealth Plan of Adjustment, all Commonwealth laws that required the transfer the PRHTA Allocated Revenue to the PRHTA have been deemed preempted, and the Commonwealth has no obligation to transfer additional amounts pursuant to those laws.

# (d) PRCCDA Allocated Revenue

Article 24 of Act No. 272-2003, as amended, imposes a hotel occupancy tax on all hotels and motel accommodations on the island (the Hotel Occupancy Tax). A portion of the proceeds of the Hotel Occupancy Tax (the PRCCDA Allocated Revenue) has been conditionally allocated to PRCCDA for the payment of PRCCDA's bonds, subject to the provisions of Article VI, Section 8 of the Commonwealth's Constitution.

As further discuss in Note 3, on the Effective Date of the Commonwealth Plan of Adjustment, all Commonwealth laws that required the transfer the PRCCDA Allocated Revenue to the PRCCDA have been deemed preempted, and the Commonwealth has no obligation to transfer additional amounts pursuant to those laws.

#### (e) PRMBA Allocated Revenue

A portion of the proceeds of the cigarette tax imposed by Section 3020.05 of the Puerto Rico Code (the PRMBA Allocated Revenue) has been conditionally allocated to PRMBA for the payment of certain PRMBA debt obligations, subject to the provisions of Article VI, Section 8, of the Commonwealth's Constitution.

As further discuss in Note 3, on the Effective Date of the Commonwealth Plan of Adjustment, all Commonwealth laws that required the transfer of the PRMBA Allocated Revenue to PRMBA have been

Notes to Basic Financial Statements
June 30, 2021

deemed preempted, and the Commonwealth has no obligation to transfer additional amounts pursuant to those laws.

## (f) The Children's Trust Revenue

The Children's Trust is a public trust ascribed to GDB, created pursuant to Act No. 173-1999. Through Act No. 173-1999, the Commonwealth conditionally allocated and transferred to the Children's Trust all of its rights, title, and interest in a settlement agreement entered into by and among the Commonwealth, 46 states and several cigarette manufacturers (the Tobacco Settlement Agreement), including the Commonwealth's right to receive certain annual payments from such cigarette manufacturers (the TSRs). The TSRs, otherwise deliverable to the General Fund, were conditionally allocated to the Children's Trust in consideration of the issuance of bonds by the Children's Trust and the application of the proceeds thereof to fund certain social programs.

# (g) Executive Order OE-2015-046 (Clawback)

On December 1, 2015, Executive Order No. 46 was signed, in light of revised revenue estimates for any fiscal year and the Commonwealth's deteriorating liquidity situation, the Secretary of the DOT was ordered to retain certain revenues until the executive order is modified, repealed or the public debt is paid. Pursuant to Executive Order No. 46, certain available resources of the Commonwealth conditionally allocated to PRIFA, PRHTA, PRMBA and PRCCDA to pay debt service on their obligations and to provide operational support continue to be retained by the Commonwealth (commonly referred to as the "clawback"), pursuant to Article VI, Section 8 of the Constitution of the Commonwealth and the statutory provisions pursuant to which such revenues were assigned to the applicable public corporations.

# (8) Interfund and Intraentity Activity

Interfund receivables and payables as of June 30, 2021, are summarized as follows (in thousands):

Receivable Fund	Payable Fund		
ERS	COFINA Debt Service	\$	137,235
PRMeSA	General		76,431
Nonmajor governmental	COFINA Debt Service		43,235
PRHIA	General		33,567
General	Nonmajor proprietary		23,770
General	Nonmajor governmental		15,909
General	PRMeSA		6,464
General	COFINA Special Revenue		5,346
PRMeSA	PRHIA		4,842
Nonmajor proprietary	Nonmajor governmental		4,022
Unemployment insurance	General		1,122
Nonmajor governmental	General	_	768
		\$ _	352,711

Notes to Basic Financial Statements
June 30, 2021

Transfers from (to) other funds for the year ended June 30, 2021, are summarized as follows (in thousands):

Transferee fund	Transferor fund	
PRHIA (a)	General	\$ 355,257
Nonmajor governmental (b)	General	328,602
General (c)	Nonmajor proprietary	188,661
PRMeSA (d)	General	97,969
General (e)	Unemployment Insurance	45,852
General (f)	Nonmajor governmental	36,402
ERS (g)	General	31,940
COFINA Special Revenue (h)	COFINA Debt Service	10,123
ERS (i)	PRMeSA	7,498
General (j)	COFINA Special Revenue	5,346
Nonmajor proprietary (k)	General	951
Nonmajor governmental (I)	Nonmajor proprietary	188
,	• • •	\$ 1,108,789

The principal purposes of the interfund transfers are to (in thousands):

- (a) Transfer of \$355,257 from the General Fund to PRHIA, a blended component unit of the Commonwealth, to provide funds to cover operational expenditures.
- (b) Recognize as transfers the rental payments made by the Commonwealth's agencies on properties leased by the PBA, a blended component unit of the Commonwealth (\$153,980); (\$80,400) related to the revenues received from the Tobacco Settlement Agreement managed by The Children's Trust, a blended component unit of the Commonwealth; (\$3,167) to PRIFA, a blended component unit of the Commonwealth, and (\$69) to the Commonwealth Capital Projects Funds to provide funds for capital projects; (\$20,460) to UPRCCC, (\$67,712) to FAFAA, (\$2,313) to TRS, and (\$501) to JRS, blended component units of the Commonwealth, to provide funds to cover operational expenditures.
- (c) Transfer from the Lotteries, a nonmajor proprietary fund, to the General Fund to distribute the increase in net assets of the Lotteries for the use of the General Fund, as required by the Lotteries enabling legislation (\$183,820); and to reimburse the General Fund for expenses assistance provided on emergency calls services from 9-1-1 Services, a nonmajor proprietary fund, (\$4,841).
- (d) Transfer of \$97,969 from the General Fund to PRMeSA, a major proprietary fund, to make funds available for debt service payments, capital projects and operational expenditures.
- (e) Transfer of \$45,852 from the Unemployment Insurance Fund, a major proprietary fund, related to the distribution of surplus cash corresponding to the General Fund for the payment of administrative expenses.
- (f) Transfer of (\$35,392) from TRS and of (\$1,010) from JRS, blended component units of the Commonwealth, to the General Fund to distribute resources from liquidation of assets in accordance with the provisions of Act 106-2017.
- (g) Transfer of \$31,940 from the General Fund to ERS, a blended component unit of the Commonwealth, to provide funds to cover operational expenditures.
- (h) Transfer of \$10,123 from the COFINA Debt Service Fund to the COFINA Special Revenue Fund, a blended component unit of the Commonwealth, to reimburse the General Fund for excess collections of sales and use tax transferred to COFINA and make funds available for operational expenditures.
- (i) Transfer of \$7,498 from PRMeSA to ERS, blended component units of the Commonwealth, for payment of employer contributions owed before the enactment of Act No. 106-2017.

Notes to Basic Financial Statements
June 30, 2021

- (j) Transfer of \$5,346 from the COFINA Special Revenue Fund, a blended component unit of the Commonwealth, to reimburse the General Fund for excess collections of sales and use tax transferred to COFINA.
- (k) Transfer of \$951 from the General Fund to PPA, a nonmajor proprietary fund, to make funds available for operational expenditures.
- (I) Transfer of \$188 from PPA to PA, nonmajor proprietary funds, to make funds available for pension benefits payments.

Interfund receivables and payables represent the pending settlements of the aforementioned transfers or transactions from current and prior years.

Amounts due to the Primary Government from discretely presented component units were as follows (in thousands):

	Receivable entity							
Payable entity		General fund	ERS special revenue fund	PRMeSA	Nonmajor governmental	Nonmajor proprietary	Total due from component units	
Major component units:								
PRASA	\$	19,364	_	_	_	589,031	608,395	
PREPA		782,450	_	_	_	15,674	798,124	
GDB		41,554	_	_	_	_	41,554	
PRHTA		8,595	_	_	_	_	8,595	
SIFC		13,881	_	_	_	_	13,881	
UPR		16,849	_	_	_	_	16,849	
Nonmajor component units	_	152,734		1,086	33,455		187,275	
Subtotal due from								
component units		1,035,427	_	1,086	33,455	604,705	1,674,673	
Allowance for uncollectible balances	_	(872,012)		(20)	(33,455)		(905,487)	
	\$	163,415		1,066		604,705	769,186	

The amount owed by PRASA of approximately \$604.7 million represents construction loans granted by the PWPCRF and the PRSDWTRLF, nonmajor proprietary funds, to finance the construction of capital assets for PRASA.

Pursuant to Joint Resolution RCC039 of May 11, 2021, the Commonwealth transferred \$750 million to the Puerto Rico Electric Power Authority (PREPA) in order to fund the reserve accounts for operations, capital investment, and other purposes as required for the operation and maintenance of the electric power transmission and distribution infrastructure in Puerto Rico. Such funds are to be returned to the Commonwealth as established in said resolution, which states that will occur upon the termination of the qualified Operations and Maintenance Agreement ("O&M) entered into between PREPA and LUMA Energy, LLC ("LUMA") by either expiration or termination for any reason. As further discussed in notes 2, 3, 20 of these basic financial statements and the stand alone-financial statement of PREPA, the debt restructuring process of PREPA are currently undergoing along with the O&M. As of the date of these basic financial statements, no conditions for the return of the transferred funds had been triggered. However, given the uncertainty of PREPA's debt restructuring process, the continued deterioration of its financial condition and liquidity in recent years and the uncertainty of their ability to properly implement its energy transformation plan, we believe that it is probable that the funds will not be eventually collected therefore an allowance for uncollectible accounts had been provided for.

Notes to Basic Financial Statements
June 30, 2021

Amounts due to discretely presented component units from the Primary Government were as follows (in thousands):

	Payable entity								
Receivable entity		General fund	Nonmajor governmental funds PRMeS		Total due to component units	Allowance for uncollectible balances	Total due to component units (net)		
Major component units:									
PREPA	\$	36,078	_	33,037	69,115	(33,382)	35,733		
PRASA		18,608	_	_	18,608		18,608		
UPR		30,944	6,135	34,751	71,830	(8,739)	63,091		
PRHTA		59,067	_	_	59,067		59,067		
Nonmajor component units		61,506	10,090		71,596	(31,341)	40,255		
Total due to component units	\$	206,203	16,225	67,788	290,216	(73,462)	216,754		

Amounts due from (to) discretely presented component units were as follows (in thousands):

Receivable entity Major component units								
	<u>.</u>							
Payable entity		GDB	PRHTA	PREPA	PRASA	UPR	Nonmajor component units	Total due to component units
Major component units:								
GDB	\$	_	_	_	_	_	19,910	19,910
PRHTA		_	_	10,580	_	_	1,937,734	1,948,314
UPR		_	_	8,218	_	_	5,572	13,790
PRASA		_	_	58,799	_	_	_	58,799
PREPA		_	1,404	_	1,810	_	3,958	7,172
SIFC		_	_	1,344	_	_	_	1,344
Nonmajor component units		48,756	32,402	41,326	5,134	2,978	521,196	651,792
Subtotal due from								
component units		48,756	33,806	120,267	6,944	2,978	2,488,370	2,701,121
Allowance for uncollectible balances		(48,756)	(33,806)	(36,517)			(2,421,903)	(2,540,982)
Total due from								
component units (net)	\$			83,750	6,944	2,978	66,467	160,139

The amount due from discretely presented component units presented by GDB of approximately \$48.8 million (before allowance for uncollectible accounts) represents loan balances owed to GDB by other Commonwealth's discretely presented component units. The rest of the loans receivable reported by the GDB consists of the following (in thousands):

Primary government – governmental activities	\$ 354,967
Primary government – business-type activities	464,641
Private sector, net of allowance for loan losses	161,266
Total loans receivable reported by GDB	980,874
Less allowance for public sector loans	 (819,608)
	\$ 161,266

The loans to the Primary Government are presented by the Commonwealth within notes payable in the statement of net position.

Notes to Basic Financial Statements
June 30, 2021

Expenses of the Primary Government include capital and operational contributions made by the Primary Government to the discretely presented component units during the year ended June 30, 2021, were as follows (in thousands):

UPR	\$ 600,037
PRHTA	389,661
Nonmajor components units	 289,110
Total contributions made by primary government to	
component units	\$ 1,278,808

# (9) Capital Assets

Capital assets activity for the year ended June 30, 2021, was as follows (in thousands): *Primary Government* 

	Beginning balance			Ending
	(as restated)	Increases	Decreases	balance
Governmental activities:  Land and other nondepreciable  assets:	000.000	4.704	0.000	224 222
Land Construction in progress	\$ 986,263 922,977	1,761 64,972	6,398 59,460	981,626 928,489
Total land and other nondepreciable assets	1,909,240	66,733	65,858	1,910,115
Buildings and building improvements Equipment, furniture, fixtures,	10,671,808	96,891	51,045	10,717,654
vehicles, and software Infrastructure	1,028,783 615,224	59,478 	9,399 	1,078,862 615,224
Total other capital assets, being depreciated and amortized	12,315,815	156,369	60,444	12,411,740
Less accumulated depreciation and amortization for: Buildings and building improvements	5,284,431	260,087	18,368	5,526,150
Equipment, furniture, fixtures, vehicles, and software Infrastructure	838,189 244,609	44,476 964	7,038	875,627 245,573
Total accumulated depreciation and amortization	6,367,229	305,527	25,406	6,647,350
Total other capital assets, net of depreciation and amortization	5,948,586	(149,158)	35,038	5,764,390
Govemmental activities capital assets, net	\$ 7,857,826	(82,425)	100,896	7,674,505

Notes to Basic Financial Statements
June 30, 2021

	_	Beginning balance	Increases	Decreases	Ending balance
Business-type activities:  Land and other nondepreciable  assets:					
Land	\$_	36,005			36,005
Total capital assets, not being depreciated	_	36,005			36,005
Building and building improvements Equipment	_	114,949 110,331	5,479 9,116	25 3,072	120,403 116,375
Total other capital assets being depreciated and amortized	_	225,280	14,595	3,097	236,778
Less accumulated depreciation and amortization for: Building and building improvements Equipment		77,079 95,148	1,935 3,809	25 2,845	78,989 96,112
Total accumulated depreciation and amortization	_	172,227	5,744	2,870	175,101
Total business-type activities other capital assets, net of depreciation and amortization	_	53,053	8,851	227	61,677
Total business-type activities capital assets, net	\$ <u>_</u>	89,058	8,851	227	97,682

Depreciation and amortization expense were charged to functions/programs of the Primary Government for the year ended June 30, 2021, as follows (in thousands):

Governmental activities:	
General government	\$ 105,879
Public safety	35,433
Health	17,412
Public housing and welfare	113,553
Education	28,370
Economic development	 4,880
Total depreciation and amortization expense – governmental	
activities	\$ 305,527

General infrastructure assets include approximately \$427 million representing costs of assets transferred to the DNER of the Commonwealth (at cost) in 1997 upon completion of the Cerrillos Dam and Reservoir and the Portugues River and Bucana River Projects (the Cerrillos Dam and Reservoir Project) by the United

Notes to Basic Financial Statements
June 30, 2021

States (U.S.) Army Corps of Engineers. These infrastructure assets are reported within Governmental Activities and include dams, intake facilities, and similar items built for flood control, water supply, and recreational purposes. The depreciation is computed using the straight-line method over an estimated useful life of 50 years from the transfer date of the property. Late in April 2011, the Commonwealth received a final debt agreement from the U.S. Army Corps of Engineers establishing a repayment schedule for its allocated share of the construction costs associated with the Cerrillos Dam and Reservoir Project, excluding those costs for items built for recreational purposes, amounting to approximately \$214 million. On March 21, 2014, the debt agreement with the U.S. Army Corps of Engineers was modified to reduce the interest rate and the annual payment for the remaining term of the debt. (see Note 11(I)).

PRIFA has also issued certain bonds and notes to finance the construction of certain capital projects for the benefit of PRASA, municipalities and other agencies and instrumentalities of the Commonwealth. The capital projects include the construction of infrastructure and buildings to be used in the operations of, and managed by, PRASA, the municipalities and other agencies in their respective operations. The capital projects, including the land acquired, are included as part of PRIFA's capital assets until construction is completed and the conditions for transfers to the ultimate beneficiaries are met. During the year ended June 30, 2021, PRIFA incurred approximately \$6 million in construction costs for the benefit of other instrumentalities of the Commonwealth.

# Discretely Presented Component Units

Capital assets activity for discretely presented component units for the year ended June 30, 2021, is as follows (in thousands):

b	alance	Increases	Decreases	Ending balance
\$	2,243,394	19,077	17,856	2,244,615
	1,335,133	493,678	534,374	1,294,437
	2 579 527	512 755	552 220	3,539,052
	3,376,327	512,755	552,250	3,559,052
	1,743,907	14,078	11,753	1,746,232
	1,530,090	33,090	17,359	1,545,821
4	3,158,380	545,150	14,303	43,689,227
4	6,432,377	592,318	43,415	46,981,280
	\$ \$	balance (as restated)	(as restated)     Increases       \$ 2,243,394	balance (as restated)         Increases         Decreases           \$ 2,243,394 1,335,133         19,077 493,678         17,856 534,374           3,578,527         512,755 552,230         552,230           1,743,907         14,078 1,530,090 43,158,380         11,753 14,303

Notes to Basic Financial Statements
June 30, 2021

		Beginning balance			Ending
		(as restated)	Increases	Decreases	balance
Less accumulated depreciation/					
amortization for:					
Buildings and building					
improvements		4,725,314	218,072	873	4,942,513
Equipment, furniture, fixtures,					
vehicles, and software		831,569	28,205	14,096	845,678
Infrastructure		20,720,781	860,717	13,318	21,568,180
Total accumulated depreciation/ amortization	_	26,277,664	1,106,994	28,287	27,356,371
Total other capital assets, net of depreciation and					
amortization		20,154,713	(514,676)	15,128	19,624,909
Nonmajor component units		2,911,336	51,358	85,448	2,877,246
Capital assets (net)	\$	26,644,576	49,437	652,806	26,041,207

# (10) Short-term Obligations

Short-term obligations as of June 30, 2021, and changes for the year then ended were as follows (in thousands):

	Balance at June 30, 2020	Debt issued	Debt paid	Balance at June 30, 2021
Governmental activities:				
	\$ 1,700	_	_	1,700
Tax revenue anticipation				
notes	400,000			400,000
	\$ 401,700			401,700

# (a) Notes Payable to DRA

The Commonwealth has entered into a short-term line of credit agreements with GDB (all within Governmental Activities), which obligation was then transferred to the DRA pursuant to the GDB Qualifying Modification. During the year ended June 30, 2021, PA has not received the required funds for the debt service of the line of credit and the bond purchase agreements. The balance of the short-term line of credit agreements with DRA consist of the following as of June 30, 2021 (in thousands):

Agency	Purpose	Interest rate		Line of credit	Outstanding balance
PA	To finance terms of consent decree agreement	150 bp over PRIME with floor of 6% and ceiling of 12%	¢	1.700	1,700
		01 12 70	Φ_	1,700	1,700
			\$	1,700	1,700

Notes to Basic Financial Statements
June 30, 2021

## (b) Tax Revenue Anticipation Notes

Act No. 1-1987, authorizes the Secretary of the DOT to issue notes to either private or governmental institutions, in anticipation of taxes and revenue (Tax Revenue Anticipation Notes or TRANs) as an alternate means of providing liquidity to cover any temporary cash shortages projected for a fiscal year. Act No. 139-2005, amended Section 2(g) of Act No. 1-1987 to provide that the total principal amount of notes issued under the provisions of Act No. 1-1987 and outstanding at any time for any fiscal year may not exceed the lesser of eighteen percent (18%) of the net revenue of the General Fund for the fiscal year preceding the fiscal year in which the notes are issued or \$1.5 billion.

On September 6, 2016, the Commonwealth renewed the "intra governmental" TRANs for fiscal year 2017, in the aggregate principal amount of \$400 million with the SIFC, AACA and the Disability Insurance Fund, also at the interest rate of 6%. On April 28, 2017, the Commonwealth acknowledged that it would be unable to pay the principal and interest payments on the TRANs notes as they become due and entered into a forbearance agreement with SIFC, AACA, and Disability Insurance Fund. The forbearance period expired on June 30, 2018. The repayment has not been made and the forbearance period has not been extended.

## (11) Long-term Obligations

Primary Government

Long-term obligations as of June 30, 2021, and changes for the year then ended were as follows (in thousands):

	Balance at June 30, 2020 as restated	Debt issued	Debt paid	Other increases	Other (decreases)	Balance at June 30, 2021	Due within one year
•							
Governmental activities:							
Commonwealth appropriation bonds \$	576,619	_	_	_	(220)	576,399	164,639
General obligation and revenue bonds	35,323,296	286,064	(152,345)	295,634	(12,960)	35,739,689	3,277,751
Bond purchase agreement with GDB	225,534	_	_	_	_	225,534	_
Notes payable to component units:							
DRA and GDB	635,863	_	_	_	(37,361)	598,502	48,821
Other	102,000	_	_	_	_	102,000	_
Note payable to financial institution	148,368	_	(668)	_	_	147,700	34,146
Capital leases	273,411	658	(11,168)	_	_	262,901	9,295
Compensated absences	522,548	_	_	259,535	(223,662)	558,421	294,755
Voluntary termination benefits payable	644,356	_	_	_	(83,461)	560,895	86,142
Total pension liability	35,571,974	_	_	7,921,372	(1,885,119)	41,608,227	1,900,465
Total other postemployment benefit							
liability	1,133,747	_	_	172,329	(91,183)	1,214,893	86,007
Other long-term liabilities	2,331,922		(229,342)	205,205	(4,489)	2,303,296	200,125
Total governmental							
activities	77,489,638	286,722	(393,523)	8,854,075	(2,338,455)	83,898,457	6,102,146

Notes to Basic Financial Statements

June 30, 2021

June 30, 2020 as restated	Debt issued	Debt paid	Other increases	Other (decreases)	Balance at June 30, 2021	Due within one year
486,458	_	(1,055)	_	_	485,403	144,667
15,375	_	_	10,377	(9,011)	16,741	10,188
168,420	_	_	363,263	(372,720)	158,963	114,304
21,909	_	_	_	(5,175)	16,734	4,091
557,147	_	_	99,026	(28,901)	627,272	38,243
18,179	_	_	2,332	(1,457)	19,054	1,472
3,868			2,454	(1,661)	4,661	2,357
1,271,356		(1,055)	477,452	(418,925)	1,328,828	315,322
78,760,994	286,722	(394,578)	9,331,527	(2,757,380)	85,227,285	6,351,333
	2020 as restated 486,458 15,375 168,420 21,909 557,147 18,179 3,868	2020         Debt issued           486,458         —           15,375         —           168,420         —           21,909         —           557,147         —           18,179         —           3,868         —	2020         Debt issued         Debt paid           486,458         —         (1,055)           15,375         —         —           168,420         —         —           21,909         —         —           557,147         —         —           18,179         —         —           3,868         —         —           1,271,356         —         (1,055)	2020 as restated         Debt issued         Debt paid         Other increases           486,458 15,375	2020 as restated         Debt issued         Debt paid         Other increases         Other (decreases)           486,458	2020 as restated         Debt issued         Debt paid         Other increases         Other (decreases)         June 30, 2021           486,458

Each of the long-term obligations described in this section do not take into account the impact of the Title III cases and the Commonwealth Plan of Adjustment on the priority or timing of payments that may be owed to any creditors of the Commonwealth, its instrumentalities, or its public corporations. The above schedule has been presented in accordance with original terms of the bonds payable and do not reflect the effects of the Commonwealth Plan of Adjustment, which, among other things, substantially impacted the carrying amounts, interest rates and the repayment terms. See Note 3 for additional information. For more information about the Commonwealth Plan of Adjustment refer to Note 3 and the final versions of the Commonwealth Plan of Adjustment, **Findings** of Fact. and Confirmation Order, which are available https://cases.ra.kroll.com/puertorico/Home-DocketInfo.

The principal balance of general obligation and revenue bonds paid reported as expenditures in the statement of revenue, expenditures, and changes in fund balances (deficit) – governmental funds do not agree with amounts reported as debt paid in the table above. The balance paid includes principal paid the first of July of each year, which was accrued as of June 30,2021, as a fund liability. U.S. GAAP allows accrual of debt service liabilities and expenditures if a government has provided financial resources to a debt service fund for payment of liabilities that will mature within a month in the following fiscal year. As a result of the economic and liquidity challenges that the Commonwealth faced during the last four fiscal years, the Commonwealth had no funds available as of June 30, 2021, for debt service payment due on July 1, 2021. Based on the above, approximately \$3.5 billion related to interest was accrued as a fund liability as of June 30, 2021, and \$2 billion principal was accrued as a fund liability as of June 30, 2021.

Please refer to Note 11(d) and Note 12(a) for detailed information regarding the liability under guaranteed obligation. The remaining balance of the other increases (decreases) in bonds and notes consists of capitalization of interest on capital appreciation bonds (increases) and amortization of premiums (decreases) and accretion of discounts (increases) on bonds. These adjustments did not require any source or use of cash.

Accrual adjustments for fiscal year 2021 were made to reconcile various obligations with the new estimated balances as of June 30, 2021, and other decreases resulting from payments on these obligations made during the fiscal year. These obligations include compensated absences, net pension liabilities, other postemployment benefit obligation, voluntary termination benefits, other long-term liabilities, obligation for unpaid lottery prizes, and claims liability for insurance benefits. These payments, as pertaining to Governmental Activities, are included not as principal payments in the statement of revenue, expenditures,

Notes to Basic Financial Statements

June 30, 2021

and changes in fund balances (deficit) – governmental funds, but as expenses within their corresponding functions.

## (a) Debt Limitation and Arbitrage

The Constitution of the Commonwealth authorizes the contracting of debts as determined by the Legislature. Nevertheless, Section 2, Article VI of the Constitution of the Commonwealth provides that direct obligations of the Commonwealth evidenced by bonds or notes and backed by the full faith, credit, and taxing power of the Commonwealth should not be issued if the amounts of the principal of and interest on such bonds and notes and on all such bonds and notes issued thereafter, which are payable in any fiscal year, together with any amount paid by the Commonwealth in the preceding fiscal year of such proposed issuance on account of bonds or notes guaranteed by the Commonwealth, exceed 15% of the average annual revenue raised under the provisions of Commonwealth legislation and deposited into the Treasury (hereinafter internal revenue) in the two fiscal years preceding the fiscal year of such proposed issuance. Section 2, Article VI of the Constitution of the Commonwealth does not limit the amount of debt that the Commonwealth may guarantee so long as the Commonwealth is in compliance with this 15% limitation at the time of issuance of such guaranteed debt. During the period ended June 30, 2021, no direct obligations were issued by the Commonwealth.

The Commonwealth's bonds payable are subject to arbitrage regulations issued by the Internal Revenue Service of the United States of America, requiring a rebate to the federal government of excess investments earnings on tax-exempt debt proceeds if the yield on those earnings exceeds the effective yield on the related tax-exempt debt issued. Excess earnings must be rebated every five-years or upon maturity of the debt, whichever is earlier. Arbitrage calculations resulted in no liability as of June 30, 2021.

# (b) Bonds Payable

The Constitution of the Commonwealth provides that public debt will constitute a first claim on the available revenue of the Commonwealth. Public debt includes general obligation bonds and debt guaranteed by the Commonwealth. The full faith, credit, and taxing power of the Commonwealth is irrevocably pledged for the prompt payment of the principal and interest of the general obligation bonds. On April 6, 2016, the Governor signed into law the Moratorium Act. For additional information on the Moratorium Act, refer to Note 3. For additional information on litigation contingencies related to the Moratorium Act, refer to Note 15. Developments in the Title III cases, as discussed in Note 3, have affected the application of the Moratorium Act, and may affect the priorities any party claims with respect to its right to debt repayment.

Act No. 83-1991, as amended, provides for the levy of an annual special tax of 1.03% of the assessed value of all real and personal property not exempt from taxation. The levy is made by CRIM, a municipal corporation, not a discretely presented component unit of the Commonwealth. CRIM is required to remit the 1.03% of property tax collected by the Commonwealth to pay debt service on general obligation bonds. For fiscal year 2021, the total revenue reported by the Commonwealth amounted to \$350 million which is included in the debt service fund. There was no deferred inflow of resources for the current year since all the collections complied with the 180-day period.

Notes to Basic Financial Statements
June 30, 2021

For financial reporting purposes, the outstanding amount of bonds represents the total principal amount outstanding, plus unamortized premiums and interest accreted on capital appreciation bonds, less unamortized discount. Bonds payable outstanding as of June 30, 2021, including accreted interest on capital appreciation bonds, were as follows (in thousands):

	General obligation bonds	Revenue bonds	Total
Term bonds payable through 2042; interest payable monthly or semiannually at rates varying from 3.00% to 8.00%	\$ 8,184,993	5,109,626	13,294,619
Serial bonds payable through 2040; interest payable monthly or semiannually at rates varying from 3.00% to 6.75%	4,236,950	1,526,528	5,763,478
Current Interest Bonds from July 1, 2033 to July 1, 2058 payable semiannually at rates varying from 4.250% to 5.625%	_	9,119,420	9,119,420
Capital appreciation bonds payable through 2051; no interest rate, yield ranging from 4.93% to 6.5%. (1)	127,345	4,019,541	4,146,886
Special Tax Revenue Bonds payable through 2045; interest payable or accreted monthly and semiannually at rates varying from 4.00% to 5.5%	_	1,963,006	1,963,006
Mental Health Infrastructure Revenue Bonds payable through 2038; interest payable semiannually at rates varying from 5.60% to 6.50%	_	34,800	34,800
The Children's Trust Fund Tobacco Settlement asset-backed bonds payable through 2057; interest payable or accreted semiannually at rates varying from 5.38% to 8.38% Capital Fund Program Bonds, maturing in various dates payable through 2027; interest payable	_	1,521,475	1,521,475
semiannually at 5.00%	_	220,315	220,315
Total	12,549,288	23,514,711	36,063,999
Unamortized premium	18,541	82,614	101,155
Unamortized discount	(207,935)	(37,060)	(244,995)
Subtotal bonds payable	12,359,894	23,560,265	35,920,159
Elimination entry COFINA bonds issued to PRIFA and ERS		(180,470)	(180,470)
Total bonds payable	\$ 12,359,894	23,379,795	35,739,689

<sup>(1)</sup> Revenue bonds include \$3.3 billion capital appreciation bonds fixed interest due from July, 1 2019 to July 1, 2051.

Notes to Basic Financial Statements

June 30, 2021

As of June 30, 2021, debt service requirements for general obligation and revenue bonds outstanding, including accreted interest of capital appreciation bonds are as follows (in thousands):

Year ending June 30		Principal	_	Interest	Total
2022	\$	3,277,751		6,701,565	9,979,316
2023		672,346		1,490,533	2,162,879
2024		721,115		1,453,978	2,175,093
2025		711,950		1,413,803	2,125,753
2026		770,566		1,375,237	2,145,803
2027-2031		6,182,443		6,571,908	12,754,351
2032-2036		7,425,017		4,875,072	12,300,089
2037-2041		7,434,695		3,013,137	10,447,832
2042-2046		5,322,624		1,775,207	7,097,831
2047-2051		3,543,673		1,657,733	5,201,406
2052-2056		4,085,920		1,300,011	5,385,931
2057-2061		2,423,295		216,402	2,639,697
2061-2064		8,634,813	-	_	8,634,813
Total		51,206,208	\$	31,844,586	83,050,794
Less unaccreted interest		(15,142,209)			
Plus unamortized premium		101,155			
Less unamortized discount		(244,995)	_		
Subtotal		35,920,159			
Elimination of COFINA					
bonds issued to PRIFA and E	RS	(180,470)	_		
Total	\$	35,739,689	_		

The above schedule has been presented in accordance with original terms of the bonds payable and do not reflect the effects, if any, that may result from cases under PROMESA Title III or any other debt restructuring proceeding. Accordingly, the effects of PROMESA Title III, as the case may be, or any other debt restructuring proceeding may impact the carrying amounts, interest rates and the repayment terms. See Note 3 for additional information.

On March 16, 2015, PRIFA issued \$245.9 million of bond anticipation notes (disclosed as Special Tax Revenue Bonds) payable from the increase in the petroleum products tax imposed by Act No. 1-2015 (the PRIFA BANs), the proceeds of which were used to refinance certain outstanding PRHTA bond anticipation notes and pay-related expenses. The PRIFA BANs were originally expected to be refinanced through a long-term bond issuance by PRIFA. However, this proposed transaction has been abandoned. The PRIFA BANs had a maturity date of May 1, 2017 (which was not met), with an interest rate of 8.25% payable monthly on the first business day of each month, commencing on April 1, 2015. The aforementioned revenues that support the payment of the PRIFA BANs could instead be applied to pay the Commonwealth's general obligation debt if its available resources proved insufficient to cover all approved appropriations. The PRIFA BANs are guaranteed by the good faith, credit, and taxing power of the Commonwealth (Refer to Note 12(a)). On June 24, 2016, the Governor signed an executive order.

Notes to Basic Financial Statements
June 30, 2021

EO 2016 027, which suspended all obligations to transfer money to PRIFA for the purpose of making payments on PRIFA BANs.

As discussed in Note 3, the PRIFA BANs were discharged under the terms of the Commonwealth Plan of Adjustment and are no longer outstanding.

As of June 30, 2021, COFINA's bonds payable consists of the following (in thousands):

	Face / Effective		
Description	interest		Amount
COFINA Bonds, Series 2019A-1:			
Current Interest Bonds due from July 1, 2033			
to July 1, 2058	4.50%-5.00%	\$	5,412,723
Capital Appreciation Bonds due from July 1, 2019			
to July 1, 2051	4.250%-5.625%		3,292,918
COFINA Bonds, Series 2019A-2:			
Current Interest Bonds due from July 1, 2035			
to July 1, 2058	4.329%-5.00%		3,591,809
COFINA Bonds, Series 2019B-1:			
Current Interest Bonds due from July 1, 2033			
to July 1, 2058	4.50%-5.00%		69,318
Capital Appreciation Bonds due from July 1, 2019			
to July 1, 2051	4.250%-5.625%		42,172
COFINA Bonds, Series 2019A-2:			
Current Interest Bonds due from July 1, 2035			
to July 1, 2058	4.329%-4.784%	_	45,570
Bonds payable – net		\$_	12,454,510

Bonds payable activity for the year ended June 30, 2021, is as follows (in thousands):

Description		June 30, 2020	Debt Issued	Debt Retired	June 30, 2021	Due within one year
Bonds payable	\$	9,119,420	-	-	9,119,420	-
Capital appreciation bonds – principal		9,618,644	-	-	9,618,644	53,140
Discount on capital appreciation bonds	_	(6,446,111)	162,557		(6,283,554)	
Bonds payable – net	\$	12,291,953	162,557		12,454,510	53,140

The COFINA Bonds are secured by a statutory lien on the COFINA Pledged Taxes subject to the Commonwealth's right to substitute "New Collateral" (as defined) in accordance with the terms of the COFINA Plan of Adjustment. The "New Collateral" is all or a portion of a tax of general applicability throughout Puerto Rico that is enacted in full substitution of the COFINA Pledged Taxes or otherwise constitutes like or comparable security for the COFINA Plan of Adjustment.

The New COFINA Bonds include (i) current interest bonds (CIB) entitled to cash interest and (ii) capital appreciation bonds (CAB), for which interest is added to principal and paid at maturity. Notwithstanding

Notes to Basic Financial Statements
June 30, 2021

the timing of the effective date of the COFINA Plan of Adjustment, interest on the New COFINA Bonds commenced to accrue or accrete, as the case may be, as of August 1, 2018. Interest payments and interest accretion terms for CIBs and CABs, respectively, are as follows:

- (a) The CIBs will bear interest from August 1, 2018 until paid (whether at maturity, prior to redemption or after maturity following payment default by COFINA), payable on the effective date and semiannually thereafter on each payment date at the corresponding interest rates. Interest on the CIBs will be computed on the basis of a 360-day year consisting of twelve 30-day months. Interest will accrue on overdue interest and principal at the corresponding interest rate and will compound on each interest payment date. All overdue interest and principal (and any interest accruing thereon) will remain due and payable until paid.
- (b) Interest on the CABs will accrue and accrete from August 1, 2018 until paid (whether at maturity, prior to redemption or after maturity following payment default by COFINA). Interest on the CABs will not be paid on a current basis but will be added to the principal thereof in the form of accretion on the effective date and semiannually thereafter on each valuation date and will be treated as if accruing on the basis of a 360-day year consisting of twelve 30-day months between valuation dates, until paid (whether at maturity, prior to redemption or after maturity following payment default following payment default by COFINA).

The New COFINA Bonds will be subject to redemption at the option of COFINA, in whole or in part, in any order of maturity, at par plus accrued interest thereon or accreted value as applicable, upon thirty (30) days prior to written notice as follows:

## Current Interest Bonds (CIBs)

Maturity	Optional Redemption
2034	Redeemable at Par commencing July 1, 2025
2040	Redeemable at Par commencing July 1, 2028
2053	Redeemable at Par commencing July 1, 2028
2058	Redeemable at Par commencing July 1, 2028

#### Capital Appreciation Bonds (CABs)

Maturity	Optional Redemption
2024 & 2027	Not subject to redemption prior to maturity
2029	Redeemable at 103% of Accreted Value ("AV") commencing July 1, 2028
2031	Redeemable at 105% of AV commencing July 1, 2028 and at 103% of AV commencing on July 1, 2029
2033	Redeemable at 107.5% of AV commencing July 1, 2028, at 105% of AV commencing July 1, 2031 and 103% of AV
	commencing July 1, 2032
2046 & 2051	Redeemable at 107.5% of AV commencing July 1, 2028, at 105% of AV commencing July 1, 2038, at 103% of AV
	commencing July 1, 2038 and at 100% of AV commencing July 1, 2043

The New COFINA Bonds are also subject to mandatory redemption prior to their respective maturity dates from sinking fund installments. All such mandatory redemptions of CIBs will be at a redemption price equal to par and mandatory redemptions of CABs will be at a redemption price equal to 100% of the then current accreted value.

Notes to Basic Financial Statements
June 30, 2021

The New COFINA Bonds will not have a debt service reserve fund nor have rights of acceleration. As of June 30, 2021, debt service requirements for bonds outstanding were as follows (in thousands):

Year ending June 30	_	Principal	Interest	Total
2022	\$	53,140	430,056	483,196
2023		54,566	430,056	484,622
2024		74,225	430,056	504,281
2025		94,675	430,056	524,731
2026		115,941	430,056	545,997
2027-2031		929,710	2,150,280	3,079,990
2032-2036		1,657,342	2,098,079	3,755,421
2037-2041		2,922,905	1,665,420	4,588,325
2042-2046		3,543,672	1,410,165	4,953,837
2047-2051		3,543,673	1,410,165	4,953,838
2052-2056		3,902,720	1,052,443	4,955,163
2057-2059		1,845,495	138,480	1,983,975
Total		18,738,064 \$	12,075,312	30,813,376
Less unaccreted interest		(6,283,554)		
Total	\$	12,454,510		

The first collections of the 5.5% SUT ultimately are deposited in the COFINA Revenues Fund and applied to fund the Fixed Income Amount. The Fixed Income Amount for the fiscal year ended June 30, 2021, was \$847,106,147. Under Act No. 91, as amended, as of June 30, 2021, the Fixed Income Amount increases each fiscal year at a statutory rate of 4.0% up to \$1.85 billion. COFINA Revenues are the first funds up to an amount equal to fifty-three and sixty-five one hundredths percent (53.65%) of the Fixed Income Amount for each fiscal year is as follows:

	 Amount
Year ending June 30:	
2022	\$ 472,651
2023	491,557
2024	511,220
2025	531,669
2026	552,935
2027-2031	3,114,671
2032-2036	3,789,473
2037-2041	4,607,193
2042-2046	4,962,625
2047-2051	4,962,625
2052-2056	4,962,625
2057-2059	 1,985,050
Total	\$ 30,944,294

Notes to Basic Financial Statements
June 30, 2021

## (c) Commonwealth Appropriation Bonds

Over the years, GDB, as fiscal agent and a bank for the Commonwealth, had extended lines of credit, advances, and loans to several agencies and component units of the Commonwealth in order to finance their capital improvement projects and to cover their operational deficits at the time. At different points in time, these loans were refunded through the issuance of Commonwealth appropriation bonds issued by PFC, a blended component unit of GDB, which serves only as a conduit for the issuance of the bonds. The Commonwealth has recognized a mirror effect of these refundings by PFC over the years in its own debt in proportion to the portion of the Commonwealth's notes included in such PFC refundings. Also, during more recent years, COFINA, through the issuance of bonds, has been used to repay certain other loans and existing appropriation bonds. COFINA is a blended component unit of the Commonwealth created in 2007 with the capacity to issue bonds to repay or refund advances from GDB, the appropriation bonds referred to above, and other debt obligations, collectively referred to as the extra constitutional debt. There were no new activities of Commonwealth appropriation bonds during fiscal year 2021, other than the annual amortization of corresponding premiums and their related deferred inflows and outflows of resources in the form of deferred refunding gains and losses.

As of June 30, 2021, the outstanding balance of the Commonwealth appropriation bonds pertaining to the Primary Government (i.e., excluding the balance pertaining to discretely presented component units), consisted of the following obligations (in thousands):

Act. No. 164 restructuring	\$ 444,705
PRMSA	 131,694
Total Commonwealth	
appropriation bonds	\$ 576,399

As discussed in Note 3, all laws enacted prior to June 30, 2016, to the extent they provide for transfers or other appropriations, including transfers from the Commonwealth or one of its instrumentalities to any agency or instrumentality, whether to enable such agency or instrumentality to pay or satisfy indebtedness or for any other purpose, are deemed preempted by the Commonwealth Plan of Adjustment and the Commonwealth has no obligation to transfer additional amounts pursuant to those laws. In addition, the Commonwealth Plan of Adjustment classifies all appropriation claims in class 63 of the Commonwealth Plan of Adjustment and discharges any and all claims related to budgetary appropriations.

Act No. 164 Restructuring – On December 17, 2001, Act No. 164 was approved, which authorized certain government agencies and component units to refund approximately \$2.4 billion of their outstanding obligations with GDB, for which no repayment source existed, over a period not exceeding 30 years, and to be repaid with annual Commonwealth appropriations not to exceed \$225 million. This refunding was originally executed with Commonwealth appropriation bonds through several bond series issued by PFC during the period between December 2001 and June 2002.

Subsequently, additional refundings (current and advance) and/or redemptions of Act No. 164-2001 restructuring have been executed through PFC and COFINA bond issuances.

Approximately \$444.7 million of the Commonwealth appropriation bonds outstanding as of June 30, 2021, belong to the Primary Government under Act No. 164-2001, consisting of the PRDOH (health reform financing and other costs), the DOT (originally the fiscal year 2001 deficit financing and the obligation assumed for defective tax liens), DRN, and PRIFA, a blended component unit of the Commonwealth. The outstanding balance of Commonwealth appropriation bonds related to Act No. 164-

Notes to Basic Financial Statements
June 30, 2021

2001 bears interest at rates ranging from 3.10% to 6.50%. Debt service requirements, subject to legislative appropriations, in future years were as follows (in thousands):

		Principal	Interest	Total
Year ending June 30:				
2022	\$	164,639	139,425	304,064
2023		26,660	15,379	42,039
2024		7,932	14,831	22,763
2025		11,828	14,409	26,237
2026		11,828	13,698	25,526
2027–2031	_	221,126	32,416	253,542
Total		444,013	230,158	674,171
Plus unamortized premium	_	692		
Total	\$ _	444,705		

The above schedule has been presented in accordance with original terms of the bonds payable and do not reflect the effects of the Commonwealth Plan of Adjustment. As discussed in Note 3, all laws enacted prior to June 30, 2016, to the extent they provide for transfers or other appropriations, including transfers from the Commonwealth or one of its instrumentalities to any agency or instrumentality, whether to enable such agency or instrumentality to pay or satisfy indebtedness or for any other purpose, are deemed preempted by the Commonwealth Plan of Adjustment and the Commonwealth Plan of Dajustment classifies all appropriation claims in class 63 of the Commonwealth Plan of Adjustment and discharges any and all claims related to budgetary appropriations.

**PRMSA** – A promissory note payable owed by PRMSA to GDB was assumed by the Commonwealth in connection with the sale of the maritime operations of PRMSA. Commonwealth appropriation bonds, 2003 Series B and 2004 Series B were issued to refund this liability, which were refunded most recently in June 2012 with the issuance of PFC 2012 Series A bonds. The bond balance bears interest at a variable rate ranging from 3.10% to 5.35%. Debt service requirements in future years were as follows (in thousands):

	_	Principal	Interest	Total
Year ending June 30:	\$			
2022		_	47,860	47,860
2023		_	6,837	6,837
2024		27,999	5,647	33,646
2025		16,095	4,725	20,820
2026		18,420	3,806	22,226
2027–2031		20,870	2,762	23,632
2032–2036		48,310	10,769	59,079
Total	\$	131,694	82,406	214,100

Notes to Basic Financial Statements
June 30, 2021

The above schedule has been presented in accordance with original terms of the bonds payable and do not reflect the effects of the Commonwealth Plan of Adjustment. As discussed in Note 3, all laws enacted prior to June 30, 2016, to the extent they provide for transfers or other appropriations, including transfers from the Commonwealth or one of its instrumentalities to any agency or instrumentality, whether to enable such agency or instrumentality to pay or satisfy indebtedness or for any other purpose, are deemed preempted by the Commonwealth Plan of Adjustment and the Commonwealth Plan of Digation to transfer additional amounts pursuant to those laws. In addition, the Commonwealth Plan of Adjustment classifies all appropriation claims in class 63 of the Commonwealth Plan of Adjustment and discharges any and all claims related to budgetary appropriations.

# (d) Bond Purchase Agreement with GDB

At various times during fiscal years ending in 2005 and 2006, the PA, a blended component unit of the Commonwealth, entered into bond purchase agreements with the GDB, whereby the GDB agreed to disburse to the PA from time to time certain bond principal advances up to a maximum aggregate principal amount of \$70 million (Port of the Americas Authority 2005 Series A Bond), \$40 million (Port of the Americas Authority 2005 Series C Bond). These bonds are guaranteed by the Commonwealth by Act No. 409-2004, which authorized the issuance of these financing arrangements. The Commonwealth had been paying for debt service on these bonds under its guarantee pursuant to Act No 409-2004. For additional detail, refer to Note 12(a).

The proceeds of the bonds were used to finance the cost of development and construction of the PA facilities. These bonds, having an original maturity of January 2015, were refinanced on December 31, 2014, into one single bond for a period of 30 years, with the first payment of principal and interest to commence on August 1, 2015, with interest rates based on the rates borne by the general obligation of the Commonwealth. These rates should be revised on a quarterly basis provided, however, that the interest should never be less than 7% nor greater than 12%. The aggregate outstanding principal balance of the bond principal amount shall be payable in full on January 1, 2045. The principal and interest on the refinanced bond continues to be covered by the guarantee of the Commonwealth. As of June 30, 2021, the principal outstanding on the Bond purchase agreement amounted to approximately \$225.5 million.

As discussed in Note 3, the Port of the Americas Authority 2005 Series C Bonds were restructured as part of the Commonwealth Plan of Adjustment and are no longer outstanding. For more information about the Commonwealth Plan of Adjustment refer to Note 3 and the final versions of the Commonwealth Plan of Adjustment, Findings of Fact, and Confirmation Order, which are available at https://cases.ra.kroll.com/puertorico/Home-DocketInfo

#### (e) Advance Refunding, Defeasance and Refunding of Commonwealth Bonds

In prior years, the Commonwealth defeased certain general obligation and other bonds by placing the proceeds of the bonds in an irrevocable trust to provide for all future debt service payments on the refunded bonds. Accordingly, the trust's account assets and liabilities for the defeased bonds are not included in the basic financial statements. For the year ended June 30, 2021, the Commonwealth had no defeased obligations.

PBA, a blended component unit, has defeased certain revenue bonds in prior years by placing the proceeds of new bonds in an irrevocable trust to provide for all future debt service payments on the old debts. Accordingly, the trust's account assets and liabilities for the defeased bonds are not included in the statement of net position. As of June 30, 2021, approximately \$635.1 million of PBA's bonds are considered defeased.

Notes to Basic Financial Statements
June 30, 2021

## (f) Notes Payable to Discretely Presented Component Units and Financial Institution

The Commonwealth financed certain long-term liabilities through its discretely presented component units, within both Governmental and Business-type Activities. The outstanding balance as of June 30, 2021, on the financing provided by the discretely presented component units presented within notes payable in the statement of net position-Governmental Activities, comprises the following (in thousands):

Notes payable to DRA:		
DOT	\$	55,884
DNR		50,237
PBA		137,414
		243,535
Notes payable to GDB:		
SCPT		234,692
UPRCCC		120,275
	:	354,967
Notes payable to component units:		
SIFC		100,000
AACA		2,000
		102,000
Note payable to financial institution	\$	147,700

As of June 30, 2021, the DOT maintained various lines of credit with the DRA amounting to approximately \$55.9 million for different purposes, bearing variable interest rates, and various maturity dates as summarized below (in thousands):

Purpose	Interest rate	Maturity	Lines of credit	Outstanding balance
To finance certain capital improvement projects	150 bp over PRIME, but not			
	less than 6%	June 30, 2043	100,000	34,789
To finance certain capital improvement projects	150 bp over PRIME, but not			
	less than 6%	June 30, 2041	215,000	21,095
Total		\$	315,000	55,884

During the fiscal year 2021, there were no annual appropriations from the Commonwealth of Puerto Rico's budget to pay lines of credit of the Commonwealth or any instrumentalities, including component units, and other governmental entities.

On January 4, 2000, the DNR entered into a loan agreement with GDB for a non-revolving line of credit in an amount not to exceed \$112,000,000 for the development of infrastructure projects. Infrastructure project costs incurred were historically disbursed by the GDB to the DNR. The interest, based on the lender's cost of funding for tax exempt variable rate loan transactions or the cost of any similar obligations to fund the loan, is payable quarterly. The credit line was due originally and payable on June 30, 2006. On December 4, 2007, the availability of the credit line was extended to June 30, 2009. On November

Notes to Basic Financial Statements
June 30, 2021

23, 2009, it was extended to June 30, 2012. On June 27, 2012, it was extended to June 30, 2040. The outstanding balance as of June 30, 2021, amounted to \$19,528,716. On May 5, 2003, the DNR entered into a loan agreement related to another non-revolving line of credit in an amount not to exceed \$75,000,000 with GDB for the acquisition of building facilities. The credit line carries interest based on quarterly variable LIBOR rate plus 1.25% with a minimum annual interest rate of five percent (5%). On June 26, 2008, the availability of the credit line was extended to June 30, 2011. To temper the terms and conditions of the line of credit to economic facts of the Commonwealth of Puerto Rico, on January 29, 2010, the availability was extended to June 30, 2012. On June 19, 2012, it was extended to June 30, 2040. The outstanding balance as of June 30, 2021, amounted to \$30,708,521.

On August 18, 2010, PBA maintained a non-revolving credit facility in the maximum principal amount of approximately \$93.6 million bearing interest at a fluctuating annual rate equal to Prime rate, plus 150 basis points, provided that such interest cannot be less than 6%. The proceeds of the facility were used for construction projects development. The line is due on June 30, 2044 and is payable from the proceeds of future revenue refunding bond issuance of PBA. As of June 30, 2021, approximately \$38.5 million was outstanding. PBA also maintains a \$75 million line of credit for payment of operational expenses. Borrowings under this line of credit agreement bear interest at a fixed rate of 7% and are payable upon maturity on June 30, 2018. As of June 30, 2021, approximately \$48.8 million was outstanding. In addition, on May 2, 2008, PBA executed two Loan Agreements for the interim financing of its Capital Improvement Program in an amount not to exceed approximately \$226 million, bearing interest at 6%. The loans and the accrued interest are due on June 30, 2044, and are payable from the proceeds of the future revenue refunding bond issuance of PBA. The loans are divided into approximately \$209 million on a tax-exempt basis and approximately \$16.9 million on a taxable basis. As of June 30, 2021, approximately \$50.1 million remains outstanding.

On November 21, 2002, Resolution No. 1028 from the Legislature authorized a line of credit financing for \$500 million to the SCPT for the construction and rehabilitation of housing, construction and improvements of electric, water and sewage systems; repair and improvements of streets and sidewalks; construction and improvement of recreational facilities, and to develop initiatives for economic self-sufficiency for the residents of a selected group of displaced and economically disadvantaged communities, all encompassed within the Special Communities Program initiated with the creation of the SCPT by Act No. 271-2002. This non-revolving line of credit, originally for a ten-year term, was extended on June 30, 2012, to a maturity date of June 30, 2040. Effective October 2009, the interest rate on this line was set at 7%. Annual payments on the line are determined using a 30-year amortization table based on the principal and interest balance as of December 31 of each year, and a 4% interest penalty is carried on late payments. Legislative Resolution No. 1762 of September 18, 2004, established that the principal plus accrued interest of this line would be repaid from Commonwealth's legislative appropriations as established by the PROMB. The outstanding balance of this line as of June 30, 2021, amounted to approximately \$234.7 million.

On August 22, 2007, UPRCCC entered into an \$18 million non-revolving line of credit to build the UPRCCC's administrative offices and research facilities. On May 29, 2008, the agreement was amended, mainly to increase the maximum borrowing amount to \$75 million, to extend the maturity date up to October 31, 2021, and to finance the construction of the hospital and radiotherapy facilities. The balance will be repaid commencing in fiscal year 2015. The non-revolving line bears interest at a fixed rate of 6%. As of June 30, 2021, approximately \$31.9 million was outstanding. On November 18, 2013, the UPRCCC entered into another non-revolving line of credit to an aggregate principal amount not to exceed \$196 million, for the construction and development of a ninety-six-bed hospital, a multi-disciplinary outpatient clinic, a diagnostic imaging center and a medical oncology infusion unit in a land lot property of the UPRCCC located in San Juan. The line of credit, including interest at a fixed rate

Notes to Basic Financial Statements
June 30, 2021

of 6.5%, is payable in 28 consecutive annual installments, commencing on the last business day of December 2016. As of June 30, 2021, approximately \$88.4 million was outstanding. Both lines of credit for the aggregate outstanding balance of approximately \$120.3 million are payable from Commonwealth's legislative appropriations.

On March 8, 2012, PRIFA also entered into a \$35 million line of credit for the acquisition, refurbishments, and maintenance of certain real estate properties that are mostly occupied by various governmental agencies. This credit facility is secured by a mortgage lien on the property. This line of credit matures on June 30, 2017, and bears interest at 150 basis points over the prime rate, with a minimum interest rate of 6%. During fiscal year 2021 PRIFA entered into a settlement agreement with GDB, in which PRIFA transferred the World Plaza Building, with a net book value of approximately \$26.2 million in exchange of the cancelation of the line of credit with a principal balance of approximately \$37.3 million and accrued interest of approximately \$13.6 million.

# Notes Payable to Discretely Presented Component Units

Act No. 80-2015 was approved with the objective of addressing the Commonwealth's projected cash flow deficiencies for fiscal year 2015. This Act, among other provisions, specifically authorized the SIFC, PRTC, AACA, EDB, PRIDCO and the DEDC to grant loans and/or special contributions to the DOT, in the aggregate amount of \$125 million. On June 5 and 9, 2015, SIFC and AACA granted loans to the DOT under the provisions of this Act in the amounts of \$100 million and \$2 million, respectively, which are payable from the Commonwealth's legislative appropriations. These loans bear interest at a rate of 1%, and principal and interest will be payable on an annual basis, effective July 31, 2017. The loan granted by ACAA matures on July 31, 2022, and that granted by SIFC matures on July 31, 2032. As of June 30, 2021, approximately \$102 million remained outstanding.

## Notes Payable to Financial Institutions

On December 26, 2013, the General Service Administration entered into a \$33.3 million non-revolving line of credit agreement with a financial institution for the purchase of four helicopters to be used by the PRPOB, through a lease agreement between both government agencies. Such lease agreement has been assigned as the line of credit repayment source, which in turn will be sustained with annual future Commonwealth legislative appropriations in the amounts necessary to cover the required debt service of the line of credit. This obligation is payable in seven equal, annual, and consecutive installments commencing on July 15, 2014, plus interest payable on July 15 and January 15 of every year beginning on July 15, 2014, at an interest rate based on the financial institution cost of funds, as defined, plus 0.25 basis points. The interest rate as of June 30, 2021, was 3.0204%. The good faith, credit and taxing power of the Commonwealth are irrevocably pledged for the prompt payment of principal and interest on this obligation. As of June 30, 2021, approximately \$23.8 million was outstanding. Debt service requirements in future years were as follows (in thousands):

	 Principal	Interest	<u>Total</u>
Year ending June 30:			
2022	 23,764	5,392	29,156
Total	\$ 23,764	5,392	29,156

As discussed in Note 3, this obligation was restructured under the Commonwealth Plan of Adjustment and is no longer outstanding.

Notes to Basic Financial Statements
June 30, 2021

On June 23, 2016, the DDEC and a financial institution entered into a credit agreement. The proceeds from the term loan were used to refinance the outstanding balance of the mortgage loan used for the construction of two warehouse facilities at the International Trade Center. The term loan was for the principal amount of approximately \$13,6 million. The applicable interest rate is fixed at 6%. On June 30, 2021, the DDEC and the financial institution signed an agreement to extend the loan maturity date to September 23, 2021. As of June 30, 2021, approximately \$10.3 million was outstanding. On September 30, 2021, the DDEC paid approximately \$10.3 million in full satisfaction of the outstanding mortgage loan.

During fiscal year 2021, the DRA executed the sale of two loans made originally by GDB to the DOT to another financial institution. As a result, changes were made to prior year presentation of notes payable from GDB balances to financial institution for approximately \$113.6 million to document the nature and magnitude of the change. Based on this change, the balance of financial institution included prior year balance of \$23.7 million plus the reclass mentioned above. The following are the loans that were sold:

Purpose	Interest rate	Maturity	Lines of credit	Outstanding balance
To partially fund monthly principal and interest deposits required for 2013 debt service of General Obligation and Revenue Bonds To fund monthly principal and interest deposits required for the 2014 debt service of the General Obligation	150 bp over PRIME, but not less than 6%	June 30, 2042	384,496	63,135
and Revenue Bonds	6.00%	June 30, 2043	319,645	50,419
Total		\$	704,141	113,554

(ii) Business-type Activities – As of June 30, 2021, the following comprised the notes payable to discretely presented component units (in thousands):

PRMeSA	\$ 282,445
PRHIA	182,196
PPA	20,762
Tota	\$ 485,403

On October 14, 2010, the Legislature approved a new article 9A to Act No. 66-1978, by which it authorized PRMeSA, a blended component unit, to incur on an obligation of up to \$285 million to be deposited in a special GDB account and to be used for payment of debts to suppliers, agencies, and a reserve fund for self-insurance of PRMeSA, and to provide operational liquidity to ease PRMeSA's fiscal situation. GDB was named fiscal agent to administer and monitor the use of these funds. The Commonwealth is required to honor the payment of this obligation with future legislative appropriations to be made every year until fiscal year 2041–2042. Borrowings under this line of credit agreement bear interest at variable rates based on 150 basis points over the prime rate. No legislative appropriations have been made since 2015 to cover the principal payments as they have become due. As of June 30, 2021, approximately \$282.4 million was outstanding.

On March 14, 2011, PRHIA, a blended component unit, entered into a credit agreement with GDB in order to pay its obligations to healthcare insurers incurred prior to fiscal year 2010. The aggregate principal amount of the non-revolving line of credit was \$186 million. This line is payable in nine payments of \$20.7 million each due on March 14 of the years 2015 through 2023, through future

Notes to Basic Financial Statements
June 30, 2021

Commonwealth annual legislative appropriations. Interest is accrued at a fluctuating annual rate of interest equal to the greater of 150 basis points over the prime rate or 6%. No legislative appropriations have been made since 2016 to cover the principal payments scheduled for March 14, 2016, 2017 and 2018. As of June 30, 2021, the outstanding principal balance amounted to approximately \$182.2 million.

On August 29, 2014, the PPA, a blended component unit, entered into an \$60 million line of credit agreement with GDB (now owed to the DRA) to cover the operational, maintenance, equipment acquisition and permanent improvement costs of the Ports of the Americas Rafael Cordero Santiago, pursuant to the provisions of Act No. 240-2011, which created the PPA (assets are owned by PA as of June 30, 2017). Borrowings under this line of credit agreement bear interest based on the rates borne by the general obligation of the Commonwealth. These rates should be revised on a quarterly basis provided, however, that the interest may never be less than 7% nor greater than 12%. Interest during fiscal year 2021 was 7.78%. The line of credit has a maturity of June 30, 2044, and its principal and interest payments are payable through annual legislative appropriations. As of June 30, 2021, the outstanding principal balance was approximately \$20.8 million, which is payable from future Commonwealth's legislative appropriations.

# (g) Obligations under Capital Lease Arrangements

The Commonwealth's Governmental Activities are obligated under capital leases with third parties that expire through 2045 for land, buildings, and equipment. The present value of future minimum capital lease payments as of June 30, 2021, reported in the accompanying government-wide statement of net position was as follows (in thousands):

2022       \$ 30,146         2023       29,295         2024       29,119         2025       28,787         2026       28,667         2027-2031       139,482         2032-2036       95,041         2037-2041       88,048         2042-2045       42,558         Total future minimum lease payments       511,143         Less amount representing interest costs       (248,242)         Present value of minimum lease payments       \$ 262,901	Year ending June 30:	
2024       29,119         2025       28,787         2026       28,667         2027-2031       139,482         2032-2036       95,041         2037-2041       88,048         2042-2045       42,558         Total future minimum lease payments       511,143         Less amount representing interest costs       (248,242)	2022	\$ 30,146
2025       28,787         2026       28,667         2027-2031       139,482         2032-2036       95,041         2037-2041       88,048         2042-2045       42,558         Total future minimum lease payments       511,143         Less amount representing interest costs       (248,242)	2023	29,295
2026       28,667         2027-2031       139,482         2032-2036       95,041         2037-2041       88,048         2042-2045       42,558         Total future minimum lease payments       511,143         Less amount representing interest costs       (248,242)	2024	29,119
2027-2031       139,482         2032-2036       95,041         2037-2041       88,048         2042-2045       42,558         Total future minimum lease payments       511,143         Less amount representing interest costs       (248,242)	2025	28,787
2032-2036       95,041         2037-2041       88,048         2042-2045       42,558         Total future minimum lease payments       511,143         Less amount representing interest costs       (248,242)	2026	28,667
2037-2041       88,048         2042-2045       42,558         Total future minimum lease payments       511,143         Less amount representing interest costs       (248,242)	2027-2031	139,482
2042-2045 42,558  Total future minimum lease payments 511,143  Less amount representing interest costs (248,242)	2032-2036	95,041
Total future minimum lease payments 511,143 Less amount representing interest costs (248,242)	2037-2041	88,048
Less amount representing interest costs (248,242)	2042-2045	 42,558
	Total future minimum lease payments	511,143
Present value of minimum lease payments \$ 262,901	Less amount representing interest costs	 (248,242)
	Present value of minimum lease payments	\$ 262,901

Notes to Basic Financial Statements

June 30, 2021

Leased land, buildings, and equipment under capital leases included in capital assets as of June 30, 2021, include the following (in thousands):

Land Buildings Equipment	\$  7,960 398,660 5,226
Subtotal	411,846
Less accumulated amortization	 (139,497)
Total	\$ 272,349

Amortization applicable to capital leases and included within depreciation expense of capital assets amounted to approximately \$13.4 million in 2021.

## (h) Total Pension Liability

The amount reported as total pension liability in the government-wide financial statements of approximately \$42.2 billion of which approximately \$1.9 billion is due within one year as of June 30, 2021, represents the Primary Government's proportionate share of the ERS calculation of the total pension liability measured, plus the sum of the full TRS and JRS measure of its total pension liability (see Note 16).

#### (i) Total Other Postemployment Benefit Liability

The amount reported as total other postemployment benefit liability in the government-wide financial statements of approximately \$1.2 billion as of June 30, 2021, represents the Primary Government's proportionate share of the ERS calculation of the total other postemployment benefit liability, plus the sum of the full TRS and JRS measure of its total other postemployment benefit liability (see Note 17).

#### (j) Compensated Absences

Long-term liabilities include approximately \$558.4 million and \$16.7 million of accrued compensated absences recorded as Governmental and Business-type Activities, respectively, as of June 30, 2021.

# (k) Obligation for Unpaid Lottery Prizes

The amount reported as unpaid lottery prizes represents the lottery prizes payable of the Lottery of Puerto Rico (commonly known as Traditional Lottery) and the Additional Lottery System (commonly known as Lotto) jointly known as the Lotteries as of June 30, 2021. The minimum annual payments related to unpaid awards of both lotteries were as follows (in thousands):

	 Principal	Interest	Total
Year ending June 30:			
2022	\$ 114,304	6,959	121,263
2023	7,528	6,199	13,727
2024	6,595	5,532	12,127
2025	5,774	4,758	10,532
2026	5,075	4,107	9,182
2027-2031	15,548	11,135	26,683
2032-2036	3,645	2,663	6,308
2037-2041	227	181	408
2042-2046	196	212	408
2047-2048	 71	93	164
Total	\$ 158,963	41,839	200,802

Notes to Basic Financial Statements

June 30, 2021

The minimum annual payments related to unpaid awards of Lotto include an unclaimed prizes liability (not lapsed) of approximately \$6.1 million as of June 30, 2021, which is reported as prizes payable – current portion.

The liability for unpaid lottery prizes is reported in Business-type Activities of the accompanying statement of net position and statement of net position of the proprietary funds.

# (I) Voluntary Termination Benefits Payable

On July 2, 2010, the Commonwealth enacted Act No. 70 to establish a program that provides early retirement benefits or economic incentives for voluntary employment termination to eligible employees, as defined. Act No. 70-2010 applies to agencies and component units whose budgets are funded in whole or in part by the General Fund.

Act No. 70-2010 established that early retirement benefits (early retirement program) will be provided to eligible employees that have completed between 15 to 29 years of credited services in the Retirement System and will consist of bi-weekly benefits ranging from 37.5% to 50% of each employee's salary, as defined. Pursuant to Act No. 70-2010, the Commonwealth, as employer, will continue making the applicable employer contributions to the Retirement System, as well as covering the annuity payments to the employees opting for early retirement, until both the years of service and age requirements for full vesting would have occurred, at which time the applicable Retirement System will continue making the annuity payments.

Economic incentives are available to eligible employees who have less than 15 years of credited service in the Retirement System (incentivized resignation program) or who have at least 30 years of credited service in the Retirement System and who have the age for retirement (incentivized retirement program). Economic incentives will consist of a lump sum payment ranging from one month to six months' salary based on employment years.

Additionally, eligible employees that choose to participate in the early retirement program or in the incentivized resignation program are eligible to receive health plan coverage for up to 12 months in a health plan selected by management of the Commonwealth.

Act No. 70 allows certain component units of the Commonwealth that operate with their own resources to implement a similar program that provides benefits for early retirement or economic incentives for voluntary employment termination to eligible employees, as defined. The benefits and the requirements are the same as provided by Act No. 70, except as follows: in the early retirement benefit program, the component unit will make the employee and employer contributions to the Retirement System and pay the corresponding pension until the employee complies with the requirements of age and 30 years of credited service in the Retirement System; and in the incentivized retirement program, the component unit will make the employee and the employer contributions to the Retirement System for a five-year period.

On December 8, 2015, Act 211 was signed, called the "Voluntary Pre-Retirement Program" (the "Program"). It was created to establish a program that identifies eligible employees, who can be separated voluntarily and incentivized from their employment before they meet the requirements to retire.

The purpose of this program is to offer incentives for personnel who have been contributing to the Retirement System (the "System") before April 1, 1990, under the Act No. 447-1951 or who began to contribute at a later date, and have made all the corresponding payments before April 1, 1990, without having received a refund of their contributions and who at least have 20 years of service registered.

To ensure that this program does not affect the services to the citizenship or the operation of the agencies, only career employees who occupy positions which do not provide direct services, that are not

Notes to Basic Financial Statements

June 30, 2021

essential for the operation of the agency or whose positions could be occupied by transfers within and between agencies may participate in the program. Essential service positions are those positions whose functions are specialized, essential, or indispensable to the effective operation of the agency, so that it can serve the public purpose for which it was created as a governmental body.

As of June 30, 2021, unpaid long-term benefits granted in Act No. 70-2010 and Act. No. 211-2015 were discounted at interest rates that ranged from 0.05% to 2.73% at the Primary Government level and from 0.25% to 2.58% at the component units level.

# (m) Other Long-Term Liabilities

The remaining long-term liabilities of Governmental Activities as of June 30, 2021, include (in thousands):

Liability for legal claims and judgments		
(note 15)	\$	1,308,534
Liability to U.S. Army Corps of		
Engineers (note 9)		189,208
PET Claim		578,000
GDB federal funds to be restored by the		
Commonwealth of Puerto Rico		90,769
Accrued Employees' Christmas bonus		54,502
Liability for federal cost disallowances		
(note 15)		53,520
Other	_	28,763
Total	\$_	2,303,296

As described in Note 9, the Commonwealth has a debt obligation with the U.S. Army Corps of Engineers in relation to its estimated allocated share of the construction costs associated with the Cerrillos Dam and Reservoir Project. Late in April 2011, the Commonwealth received a final debt agreement from the U.S. Army Corps of Engineers establishing a repayment schedule for its allocated share of the construction costs associated with the Cerrillos Dam and Reservoir Project, amounting to \$214 million, excluding those costs for items built for recreational purposes. On October 10, 2012, the U.S. Army Corps of Engineers placed such debt into the U.S. Treasury Department Offset Program (th.3e Offset Program) until May 2013 (the month in which the Offset Program was stopped). On March 21, 2014, the U.S. Army Corps of Engineers granted certain concessions on this obligation of the Commonwealth by forgiving the balance already due and payable in the amount of \$35.4 million and approving a new payment plan proposed by the Secretary of the DOT for the remaining debt obligation. This new payment plan reduced the interest rate from 6.063% to 1.50% and waived all cumulative penalty interest and fees, which reduced the annual payment from approximately \$12.9 million to approximately \$7.1 million for the remaining term of the debt. The new payment plan consists of 33 annual payments of \$7.1 million, including interest, from June 7, 2014, until June 7, 2046. These concessions qualified as a troubled debt restructuring, where the total future cash payments specified by the new terms exceeded the carrying value of the old debt, including the accrued balance matured and payable of \$35.4 million. Under such circumstances, the effects of the new terms are accounted for prospectively without modifying the carrying amount of the debt in the statement of net position.

Notes to Basic Financial Statements
June 30, 2021

The unpaid allocated share of the construction costs associated with the Cerrillos Project amounted to approximately \$146.6 million as of June 30, 2021. Debt service requirements on this debt obligation as of June 30, 2021, were as follows (in thousands):

	_	Principal	Interest	Total
Year(s) ending June 30:				
2022	\$	4,877	2,199	7,076
2023		4,951	2,126	7,077
2024		5,025	2,052	7,077
2025		5,100	1,977	7,077
2026		5,177	1,900	7,077
2027-2031		27,071	8,312	35,383
2032-2036		29,164	6,220	35,384
2037–2041		31,417	3,966	35,383
2042–2046		33,846	1,539	35,385
Total	\$	146,628	30,291	176,919

In addition, the Commonwealth has a debt obligation of approximately \$23.1 million with the U.S. Army Corps of Engineers in relation to its estimated allocated share of the construction costs associated with the recreational part of the Cerrillos Dam and Reservoir Project, including accrued interest of approximately \$19.4 million, as of June 30, 2021. The final debt agreement with the U.S. Army Corps of Engineers for the recreational part of the Cerrillos Dam and Reservoir Project has not been finalized, and therefore, terms and conditions could differ from those estimated. The related debt is expected to be payable in annual installment payments over a 35-year period. However, the debt has been presented as a long-term liability payable after one year in the accompanying statement of net position since the commencement date of repayment has not yet been determined.

The assets of the PET consist of the claim of GDB against the Commonwealth, asserted in the Commonwealth's Title III case and transferred to the PET, with an original potential value to be recovered of \$926.9 million. However, the value of the PET Claim was capped at approximately \$578 million, on account of several federal funds on deposits at GDB, in the amount of approximately \$349 million, to be restored by the Commonwealth pursuant to the terms of the Commonwealth's certified fiscal plan.

Prior to the approval and Closing Date of the Qualifying Modification, the Official Committee of Unsecured Creditors (UCC) had objected to the GDB Restructuring Act and the Qualifying Modification through several proceedings brought at the Title III U.S. District Court against the defendants (the Commonwealth, the Bank, FAFAA and the Oversight Board). On October 5, 2018, the UCC and the defendants signed a stipulation agreement resolving the aforementioned objections, which settlement was incorporated within the deed of constitution of trust that created the PET. The UCC stipulations provided for the cap of \$578 million on the PET Claim.

The Commonwealth recorded a contingent liability for the custodial credit risk loss on deposits held at GDB related to federal funds amounting to approximately \$90.8 million as of June 30, 2021.

The remaining other long-term liabilities within Business-type Activities on June 30, 2021, are composed of an accrued capital related liabilities and a self-insurance reserve for approximately \$4.7 million, corresponding to PRMeSA.

Notes to Basic Financial Statements
June 30, 2021

#### Discretely Presented Component Units

Appropriations bonds, bonds, and notes payable are those liabilities that are paid out of the discretely presented component units' own resources. These obligations do not constitute a liability or debt of the Primary Government.

### (a) Commonwealth Appropriation Bonds

Commonwealth appropriation bonds payable outstanding as of June 30, 2021, were as follows (in thousands):

Component unit	Interest rates	Maturity through		Balance at lune 30, 2020	Additions	Reductions	Balance at June 30, 2021	Amounts Due within one year
Major component units:								
PRASA	3.10% - 6.50%	2032	\$	415,169	_	334	414,835	54,008
GDB	6.00%	2032	_	3,343	4		3,347	552
Sub-total				418,512	4	334	418,182	54,560
Nonmajor component units	3.10% - 6.50%	2032	_	101,116	58		101,174	18,760
Total			\$	519,628	62	334	519,356	73,320

Debt service requirements on the Commonwealth's appropriation bonds payable with fixed maturities as of June 30, 2021, were as follows (in thousands):

	 Principal	Interest	Total
Year(s) ending June 30:			
2022	\$ 73,320	212,209	285,529
2023	5,382	25,570	30,952
2024	10,227	25,170	35,397
2025	13,172	24,487	37,659
2026	19,565	23,811	43,376
2027-2031	359,312	50,002	409,314
2032	 33,951	1,867	35,818
	514,929 \$	363,117	878,046
Premium	4,478		
Discount	 (51)		
Total	\$ 519,356		

The above schedule has been presented in accordance with original terms of the bonds payable and do not reflect the effects of the Commonwealth Plan of Adjustment. As discussed in Note 3, all laws enacted prior to June 30, 2016, to the extent they provide for transfers or other appropriations, including transfers from the Commonwealth or one of its instrumentalities to any agency or instrumentality, whether to enable such agency or instrumentality to pay or satisfy indebtedness or for any other purpose, are deemed preempted by the Commonwealth Plan of Adjustment and the Commonwealth Plan of Digation to transfer additional amounts pursuant to those laws. In addition, the Commonwealth Plan of Adjustment classifies all appropriation claims in class 63 of the Commonwealth Plan of Adjustment and discharges any and all claims related to budgetary appropriations.

Notes to Basic Financial Statements
June 30, 2021

#### (b) Revenue Bonds

Revenue bonds outstanding as of June 30, 2021, were as follows (in thousands):

Component unit	Interest rates	Maturity through		Balance at June 30, 2020	Additions	Reductions	Balance at June 30, 2021	Due within one year
Major component units:								
GDB	2.96%-6.56%	2031	\$	35,560	_	3,446	32,114	10,924
PREPA	3.40%-10.00%	2043		8,330,731	111,535	116,959	8,325,307	1,994,728
PRHTA	2.25%-6.50%	2046		4,283,845	1,417	23,141	4,262,121	615,384
PRASA	2.00%-6.15%	2050		3,426,807	1,486,079	1,489,379	3,423,507	95,388
UPR	5.00%-5.63%	2036	_	409,142		29,835	379,307	29,780
Sub-total				16,486,085	1,599,031	1,662,760	16,422,356	2,746,204
Nonmajor component units	3.00%-7.50%,	2041						
	Variable		_	3,004,567	289	79,108	2,925,748	467,346
Total			\$_	19,490,652	1,599,320	1,741,868	19,348,104	3,213,550

PREPA, a major discretely presented component unit, and PRIDCO, a nonmajor discretely presented component unit, have bonds that may have acceleration provisions contained in the Trust Agreements. Due to the fact that PREPA is currently a debtor in a Title III proceeding under PROMESA any action that would be taken to accelerate the bonds is subject to the automatic stay in that proceeding. Therefore, the acceleration provision is not relevant despite the fact that an event of default arguably exists under the Trust Agreement. As for PRIDCO, the Trustee has not sent a default notice or declared the defaulted principal on all bonds outstanding due and payable immediately subject to the applicable acceleration provisions.

Debt service requirements on discretely presented component units' revenue bonds with fixed maturities as of June 30, 2021, were as follows (in thousands):

	_	Principal	Interest	Total
Years ending June 30:				
2022	\$	3,213,550	3,425,695	6,639,245
2023		666,753	728,066	1,394,819
2024		650,394	695,459	1,345,853
2025		684,221	661,631	1,345,852
2026		700,275	629,794	1,330,069
2027-2031		3,584,560	2,665,971	6,250,531
2032-2036		3,323,455	1,776,433	5,099,888
20372041		2,981,865	887,420	3,869,285
2042-2046		2,925,287	219,542	3,144,829
2047-2050	_	242,859	12,996	255,855
Total		18,973,219 \$	11,703,007	30,676,226
Unaccreeted interest		(104)		
Premium		382,198		
Discount	_	(7,209)		
	\$ <u>_</u>	19,348,104		

Notes to Basic Financial Statements
June 30, 2021

The above schedule has been presented in accordance with original terms of the revenue bonds and do not reflect the effects, if any, that may result from cases under PROMESA Title III or any other debt restructuring proceeding. Accordingly, the effects of PROMESA Title III, as the case may be, or any other debt restructuring proceeding may impact the carrying amounts, interest rates and the repayment terms. See Note 3 for additional information.

Changes in deferred outflows of resources related to losses on the refunding of some of the bonds referred to in the table above follow (in thousands):

		Balance at		Balance at
Component unit	J	une 30, 2020	Reductions	June 30, 2021
Major component units:				
PRHTA	\$	68,604	68,604	_
PREPA		23,241	4,427	18,814
PRASA		12,369	(13,367)	25,736
UPR		1,174	223	951
GDB		1,507	246	1,261
Nonmajor component units		1,582	267	1,315
Total	\$	108,477	60,400	48,077

The table that follows presents debt service payments on PREPA's variable rate bonds and the net payments on associated hedging derivative instruments as of June 30, 2021. Such variable rate bonds are included within bonds payable in the discretely presented component units column. Although interest rates on variable rate debt and the current reference rate of hedging derivative instruments change over time, the calculations included in the table below are based on the assumption that the variable rate and the current reference rate of the hedging derivative instrument as of June 30, 2021, will remain the same for their term (in thousands).

	 Variable-Ra	ate Bonds	Hedging derivative instruments,	
	 Principal	Interest	net	Total
Year(s) ending June 30:				
2022	\$ _	1,562	8,755	10,317
2023	_	1,562	8,755	10,317
2024	_	1,562	8,755	10,317
2025	_	1,562	8,755	10,317
2026	_	1,562	8,755	10,317
2027-2029	 252,875	4,686	26,266	283,827
Total	\$ 252,875	12,496	70,041	335,412

PRHTA a discretely presented component units have defeased certain revenue bonds by placing the proceeds of new bonds in irrevocable trusts to provide for all future debt service payments on the old debts. Accordingly, the trust accounts' assets and liabilities for the defeased bonds are not included in the statement of net position. As of June 30, 2021 approximately \$25 million are considered defeased.

Notes to Basic Financial Statements
June 30, 2021

# (c) Notes Payable to Financial Institutions

The outstanding balance of notes payable to financial institutions as of June 30, 2021, is as follows (in thousands):

Component unit	Interest rates	Maturity through		Balance at une 30, 2020	Additions	Reductions	Balance at June 30, 2021	Due within one year
Major component units:								
GDB	6.95%-7%	2042	\$	69,014	_	3,322	65,692	952
PREPA	2.00-8.32%	2033		723,721	1,445	660	724,506	696,652
UPR	0.00%-5.95%	2023		425	371	252	544	198
PRASA	2.00%	2060	_	401,476		1,980	399,496	2,021
Sub-total				1,194,636	1,816	6,214	1,190,238	699,823
Nonmajor component units	0.00%-7.50%,	2047						
	Variable			107,354	6,453	20,957	92,850	50,041
Total			\$_	1,301,990	8,269	27,171	1,283,088	749,864

Debt service requirements on discretely presented component units' notes payable with fixed maturities as of June 30, 2021, were as follows (in thousands):

	_	Principal	Interest	Total
Year(s) ending June 30:				
2022		749,864	292,747	1,042,611
2023		21,563	12,809	34,372
2024		10,443	12,126	22,569
2025		7,582	11,781	19,363
2026		7,970	11,567	19,537
2027-2031		53,755	53,809	107,564
2032-2036		69,386	45,864	115,250
2037-2041		96,393	35,611	132,004
2042-2046		66,009	25,210	91,219
2047-2051		68,221	16,997	85,218
Thereafter		131,902	12,183	144,085
Total	\$ _	1,283,088	530,704	1,813,792

The above schedule has been presented in accordance with original terms of the notes payable and do not reflect the effects, if any, that may result from the PROMESA Title III proceedings or any other debt restructuring proceedings; however, the table above includes the GDB Qualifying Modification proceedings. Accordingly, the effects of the PROMESA Title III or any other debt restructuring proceeding may affect the carrying amounts, interest rates and the repayment terms. See Note 3 for additional information.

Notes to Basic Financial Statements

June 30, 2021

# (12) Guaranteed and Appropriation Debt

# (a) Guaranteed Debt

Each of the guaranteed and appropriation debt described in this section do not take into account the impact of the Commonwealth Plan of Adjustment on the priority or timing of payments that may be owed to any creditors of the Commonwealth, its instrumentalities, or its public corporations, which substantially impacted the guaranteed and appropriation debt. For further information on the Commonwealth Plan of Adjustment, refer to Note 3 and the final versions of the Commonwealth Plan of Adjustment, Findings of Fact, and Confirmation Order, which are available at https://cases.ra.kroll.com/puertorico/Home-DocketInfo.

The Commonwealth may provide guarantees for the repayment of certain borrowings of component units to carry out designated projects. The guarantees are backed by the full faith and credit of the Commonwealth. The guarantees are accounted for following the guidance provided by GASB Statement No. 70, *Accounting and Financial Reporting for Nonexchange Financial Guarantees*. GASB Statement No. 70 requires that nonexchange financial guarantees be recorded when qualitative factors and historical data, if any, indicate that it is more likely than not that the Commonwealth will be required to make a payment on the guarantee. The amount of the liability to be recognized should be the discounted present value of the best estimate of the future outflows expected to be incurred as a result of the guarantee. No guaranteed obligations are recorded by the Commonwealth on nonexchange financial guarantees covering obligations related to its blended component units to prevent their duplication.

The table below represents amounts guaranteed by the Commonwealth and the related amount that has been recorded in the basic financial statements as of June 30, 2021 (in thousands):

	_	Outstanding balance	Recorded commonwealth guaranteed obligation
Blended component units:		_	
PBA	\$	4,000,894	N/A
PA		225,534	N/A
PRIFA	_	78,145	N/A
Total	\$ _	4,304,573	

**PBA** – A blended component unit, uses the payments of rentals of certain government facilities like departments, agencies, instrumentalities, and municipalities of the Commonwealth under various lease agreements executed pursuant to the enabling Act that created it (Act No. 56-1958, as amended) for the payment of principal and interest on its own debt. Act No. 56-1958 also provides that the DOT will make advances to PBA for any unpaid portion of rent payable to PBA by any departments, agencies, instrumentalities, or municipalities of the Commonwealth under a lease agreement with PBA. Such advances are recorded as reductions of rent receivables since the responsibility of reimbursement belongs to the corresponding agency or instrumentality according to the enabling Act.

The debt of PBA is supported by a guarantee of the Commonwealth that if revenues or income of PBA are not sufficient for the payment of principal and interest when they come due, the DOT will withdraw from any available funds amounts as may be necessary to cover the deficiency. The debt of PBA is

Notes to Basic Financial Statements
June 30, 2021

further supported by a Commonwealth guarantee. Act No. 56-1958 is silent as to whether there are arrangements established for recovering payments from PBA if the guarantee is exercised; however, there is no intention from the Commonwealth to request a recovery of any such eventual payments.

Beginning on July 1, 2016, a portion of PBA debt service due on that date and scheduled for service in subsequent periods through the date of these basic financial statements was not paid, including interest payments. Some of the interest that was in fact paid after July 1, 2016, reflected amounts received from applicable subsidy programs.

As discussed in Note 3, the debt of PBA listed above was restructured under the Commonwealth Plan of Adjustment and is no longer outstanding.

**PA** – At various times during fiscal years ending in 2005 and 2006, the PA, a blended component unit of the Commonwealth, entered into bond purchase agreements with the GDB, whereby the GDB agreed to disburse to the PA from time to time certain bond principal advances up to a maximum aggregate principal amount of \$70 million (Port of the Americas Authority 2005 Series A Bond), \$40 million (Port of the Americas Authority 2005 Series B Bond), and \$140 million (Port of the Americas Authority 2005 Series C Bond). These bonds are guaranteed by the Commonwealth by Act No. 409-2004, which authorized the issuance of these financing arrangements and are accounted for by the Commonwealth as a liability under bond purchase agreement with GDB. The proceeds of the bonds were used to finance the cost of development and construction of the PA facilities.

As discussed in Note 3, these bonds were restructured under the Commonwealth Plan of Adjustment and are no longer outstanding.

PRIFA – On March 16, 2015, PRIFA, a blended component unit of the Commonwealth, issued \$245.9 million of Dedicated Tax Fund Revenue Bond Anticipation Notes (the PRIFA BANs or Series 2015A BANs), the proceeds of which were used to refinance certain outstanding PRHTA bond anticipation notes and pay related expenses. The PRIFA BANs are payable from, and are supported by, a Trust Estate comprising certain assets and revenues of PRIFA, which include: (i) a \$6.25/barrel Petroleum Products Tax on non-diesel products; (ii) any funds received by PRIFA pursuant to the terms of a financial assistance agreement between PRIFA and PRHTA; and (iii) any additional revenues pledged to PRIFA in accordance with the Trust Agreement. The PRIFA BANs are guaranteed by the Commonwealth. The PRIFA BANs agreement, and the underlying Trust Agreement are silent as to whether there are arrangements established for recovering payments from PRIFA if the guarantee were to be claimed; however, there is no intention from the Commonwealth to request a recovery of any such eventual payments. As of the date of these basic financial statements, no payments have been made honoring the aforementioned guarantee.

As discussed in Note 3, the PRIFA BANs were restructured under the Commonwealth Plan of Adjustment and are no longer outstanding.

Notes to Basic Financial Statements
June 30, 2021

#### (b) Debt Supported by Commonwealth Appropriations

As of June 30, 2021, the outstanding principal balances of debt payable by Commonwealth appropriations and sales and use taxes (PFC bonds and notes payable, as described in Note 11(c), and notes payable to GDB and others, as described in Note 11(d)), which are included in the stand-alone basic financial statements of the following discretely presented component units, were as follows (in thousands):

			Notes payable	
	_	PFC bonds and notes	to other component units	Total
Major Component Units:				
PRASA	\$	411,229	_	411,229
GDB	_	3,398	<u> </u>	3,398
Sub-total		414,627	_	414,627
Nonmajor Component Units	_	100,302	176,207	276,509
Total	\$_	514,929	176,207	691,136

#### (c) Other Guarantees

Mortgage Loan Insurance – The PRHFA, a blended component unit of GDB, provides mortgage credit insurance to low and moderate-income families through its mortgage loan insurance program. The Commonwealth guarantees up to \$75 million of the principal insured by the mortgage loan insurance program. As of June 30, 2021, the mortgage loan insurance program covered loans aggregating to approximately \$473 million. PRHFA recorded a liability of approximately \$5 million as of June 30, 2021 and determined on the basis of the discounted present value of the best estimate of the future outflows expected to be incurred as a result of the loan insurance guarantee. The regulations adopted by the PRHFA require the establishment of adequate reserves to guarantee the solvency of the Mortgage Loan Insurance Fund. As of June 30, 2021, the PRHFA had an unrestricted net position for such purposes of approximately \$176 million. Currently, the Commonwealth has not been called to make any direct payments pursuant to these guarantees and there are no triggering events indicating that it is more likely than not that it will be required to make payments on these guarantees.

#### (13) Conduit Debt Obligations and No Commitment Debt

From time to time, certain of the Commonwealth's component units issue revenue bonds to provide financial assistance to private sector entities for the acquisition and construction of transportation, environmental, industrial, tourism, educational, and commercial facilities, deemed to be in the public interest and that are expected to provide benefits to the citizens of Puerto Rico. These bonds are supported by the property financed and are payable solely from payments received on the underlying mortgage loans. Upon repayment of the bonds, ownership of the acquired facilities is retained by the private sector entity served by the bond issuance. Neither the Commonwealth nor any of its political subdivisions or its component unit thereof is obligated in any manner for the repayment of these bonds. Accordingly, the bonds are not reported as long-term liabilities in the stand-alone audited basic financial statements of the issuing entities. As of June 30, 2021, conduit debt obligations consisted of the following bonds issued by several Commonwealth's discretely presented component units (in thousands):

Notes to Basic Financial Statements
June 30, 2021

Issuing entity		Issued since inception to date	Amount outstanding
Major component units: GDB PRHTA	\$ _	249,155 270,000	220,315 89,540
Sub-total		519,155	309,855
Nonmajor component units	<u>-</u>	1,176,858	387,077
Total	\$_	1,696,013	696,932

#### (a) GDB

In October 2020, the PRHFA issued approximately \$249.2 million of Capital Fund Modernization Program Refunding Bonds Series 2020 (Series 2020). The proceeds from the issuance were lent to PHA, which were used to redeem previous bond issuances, and pay certain costs of the Series 2020 issuance. The Series 2020 are limited obligations of the PRHFA, payable primarily by a pledge and assignment of federal housing assistance payments made available by HUD to PHA. The series 2020 has an outstanding balance of approximately \$220.3 million as of June 30, 2021.

# (b) PRHTA

In March 1992, the PRHTA issued Special Facility Revenue Bonds, 1992 Series A, B, and C for approximately \$117 million for the construction of a toll bridge. The proceeds from the sale of these bonds were transferred by the PRHTA to a private entity, Autopistas de Puerto Rico & Compañía, S.E. (Autopistas), pursuant to a signed concession agreement for the design, construction, operation, and maintenance of the bridge. On October 30, 2003, the PRHTA issued Special Facility Revenue Refunding Bonds, 2004 Series A, amounting to approximately \$153 million for the purpose of refunding PRHTA's Special Facility Revenue Bonds, 1992 Series A, B, and C, which were issued to fund the construction of the bridge, and to pay the cost of issuance of the bonds. The proceeds from the sale of the bonds were transferred by the PRHTA to Autopistas pursuant to a new loan agreement by and between Autopistas and the PRHTA. The bonds should be paid from the proceeds received by Autopistas from the operation of the bridge.

Under certain circumstances, the concession agreement may be terminated and the PRHTA is then obligated to assume Autopista's entire obligation to pay principal of, and interest on, the bonds outstanding, which pursuant to the signed agreement, will be paid from the net revenue of the use and operation of the bridge. The PRHTA does not currently expect the concession agreement to terminate. The outstanding bonds (including accrued interest) as of June 30, 2021, amounted to approximately \$89.5 million.

Notes to Basic Financial Statements
June 30, 2021

#### (14) Risk Management

Primary Government

The risk management policies of the Primary Government are addressed on Note 1(w).

Discretely Presented Component Units

The following describes the risk management programs separately administered by certain discretely presented component units, including all the major discretely presented component units and certain nonmajor discretely presented component units carrying self-funded risk reserves:

#### (a) GDB

As previously noted, GDB ceased operations as of March 23, 2018, and completed a debt restructuring pursuant to the GDB Qualifying Modification under Title VI of PROMESA, which became effective on November 29, 2018. For additional information regarding GDB's Qualifying Modification under Title VI of PROMESA, refer to Note 3.

To minimize the risk of loss, GDB purchases insurance coverage for public liability, hazard, automobile, crime, and bonding as well as workmen's compensation insurance for employees. The selection of the insurer has to be approved by the Public Insurance Office of the Department of the Treasury of the Commonwealth. Insurance coverage was updated annually to account for changes in operating risk. For the last three years, insurance settlements have not exceeded the amount of coverage.

# (b) PRHTA

PRHTA carries commercial insurance to cover casualty, theft, claims and other losses. The current insurance policies have not been cancelled or terminated. PRHTA has not settled any claims in excess of its insurance coverage for fiscal year 2021.

# (c) PREPA

PREPA purchases commercial insurance covering all risk property (including catastrophic risks), business interruption and extra expense (excluding transmission and distribution lines), boiler and machinery, general liability, aviation, and financial lines programs. In addition, PREPA is self-insured in regard to damages related to its transmission and distribution lines.

PREPA has a cost-plus health insurance program covering substantially all employees. PREPA contracted an administrator for the processing, approval, and payment of claims plus an administrative fee. The accrual for employees' health plan includes the liability for claims processed and an estimate for claims incurred but not reported.

Changes in the balances of the health insurance program (self-insurance risks) during fiscal year 2021 were as follows (in thousands):

Claims payable – July 1	\$ 2,230
Incurred claims	30,963
Claim payments	 (30,733)
Claims payable – June 30	\$ 2,460

These claims payable is presented as a component of accounts payable and accrued liabilities in the accompanying combining statement of net position – discretely presented component units.

Notes to Basic Financial Statements

June 30, 2021

#### (d) PRASA

PRASA has acquired commercial insurance to mitigate its exposure to certain losses involving real and personal property (including windstorm, flood, and earthquake damages) and comprehensive general and automobile claims. PRASA also has an Owner Controlled Insurance Program under which commercial general liability, excess general liability, builder's risk, and contractors' pollution liability coverage are procured or provided on a project "wrap up" basis for contractors and subcontractors of any tier, who have been properly enrolled, while performing operations at the applicable project site. Each commercial insurance policy maintained by PRASA contains specific policy limits and deductibles. Settled claims resulting from these risks have not exceeded commercial insurance coverage for fiscal year 2021.

# (e) UPR

UPR is exposed to various risks of loss related to torts; theft of, damage to, and destruction of assets; errors and omissions; injuries to employees; and natural disasters.

UPR was insured through January 1993 under claims-made insurance policies with respect to medical malpractice risks for \$250,000 per occurrence up to an annual aggregate of \$500,000. UPR has been a self-insured for such risks since that date. Under Law Number 98 of August 24, 1994, the responsibility of UPR is limited to a maximum amount of \$75,000 per person, or \$150,000 if it involves actions for damages to more than one person or where a single injured party is entitled to several causes of action. Self-insured risk liabilities are reported when it is probable that a loss has occurred, and the amount of the loss can be reasonably estimated. Liabilities include an amount for claims that have been incurred but not reported. The process used in computing claims liabilities does not necessarily result in an exact amount, because actual claims liabilities depend upon such complex factors as inflation, changes in legal doctrines, and damage awards. Claims liabilities are reevaluated periodically to take into consideration recently settled claims, the frequency of claims, and other economic and social factors.

Changes in the claims liability amount for medical malpractice in fiscal year 2021 were as follows (in thousands):

Claims payable – July 1	\$ 6,550
Incurred claims and changes in	
estimates	(86)
Payments for claims and adjustments	
expenses	 (189)
Claims payable – June 30	\$ 6,275

In addition, UPR is a defendant in several lawsuits other than medical malpractice arising out of the normal course of business. Management has recorded an accrual of approximately \$292 thousands as of June 30, 2021, to cover claims and lawsuits that may be assessed against UPR. UPR continues to carry commercial insurance for these risks of loss.

These claims payable are presented as a component of accounts payable and accrued liabilities in the accompanying combining statement of net position – discretely presented component units.

Notes to Basic Financial Statements

June 30, 2021

#### (f) SIFC

SIFC provides workers' compensation insurance to public and private employees. This insurance covers workers against injuries, disability, or death caused by work or employment related accidents, or by illness suffered as a consequence of their employment. SIFC establishes liabilities for incurred but unpaid benefits and benefit adjustment expenses based on the ultimate cost of settling the benefits. The liability includes estimates for cases reported that have not been adjudged and cases incurred but not reported. The following table provides a reconciliation of the beginning and ending liability for incurred but unpaid benefits and benefit adjustment expenses for the fiscal year 2021 (in thousands):

Liability for incurred but unpaid benefits and benefit adjustment expenses at		
July 1	\$	733,287
Total incurred benefits		234,046
Total benefit payments		(253,862)
Liability for incurred but unpaid benefits and benefit adjustment expenses at	•	740.474
June 30	\$	713,471

The liability for incurred but unpaid benefits and benefit adjustment expenses is based on historical claims experience data, assumptions, and projections as to future events, including claims frequency, severity, persistency, and inflationary trends determined by an independent actuarial study. This liability has been discounted at 3.38% in 2021. SIFC's management believes that discounting such liability results in a better matching of costs and revenue since compensation benefits have a long payment cycle. The assumptions used in estimating and establishing the liability are reviewed annually based on current circumstances and trends.

SIFC's management believes that the liability for incurred but unpaid benefits and benefit adjustment expenses, actuarially determined as of June 30, 2021, is a reasonable estimate of the ultimate net cost of settling benefits and benefit expenses incurred. Because actual benefit costs depend upon such factors as duration of worker disability, medical cost trends, occupational disease, inflation, and other social and economic factors, the process used in computing the ultimate cost of settling benefits and expenses for administering benefits is necessarily based on estimates. The amount ultimately paid may be above or below such estimates. Adjustments resulting from changes in estimates of these liabilities are charged or credited to operations in the period in which they occur.

The liability for incurred but unpaid benefits and benefit adjustment expenses is reported as liability for insurance benefits in the accompanying combining statement of net position – discretely presented component units.

# (15) Commitments and Contingencies

#### **Primary Government**

Legal Contingencies

# (a) Litigation Prior to Commencement of Title III Cases Related to Governmental Operations

The Commonwealth is a defendant in numerous legal proceedings pertaining to matters incidental to the performance of routine governmental operations. Under Act No. 104-1955, as amended, persons are authorized to sue the Commonwealth only for causes of actions set forth in said Act to a maximum amount of \$75,000 or \$150,000 if it involves actions for damages to more than one person or where a

Notes to Basic Financial Statements
June 30, 2021

single injured party is entitled to several causes of action. Under certain circumstances, as provided in Act No. 9-1975, as amended, the Commonwealth may provide its officers and employees with legal representation, as well as assume the payment of any judgment that may be entered against them. There is no limitation on the payment of such judgments. To the extent claims arose prior to the commencement of the Commonwealth's Title III case, their status and priority may be affected by the Title III case.

With respect to pending and threatened litigation involving the Commonwealth's Governmental Activities, the Commonwealth reported approximately \$1.3 billion as an amount to cover for awarded and anticipated unfavorable judgments as of June 30, 2021. This amount was included as other long-term liabilities in the accompanying statement of net position, and represents the amount estimated as a probable liability or a liability with a fixed or expected due date that will require future available financial resources for this payment. Management believes that the ultimate liability in excess of amounts provided, if any, would not be significant.

The amounts recorded as legal contingencies by the Commonwealth do not reflect the dollar value the Commonwealth may have to pay on account of any claim. Any payments made on account of such claims will reflect the impact of the Commonwealth's case under Title III of PROMESA, and the effect such filing has on the priority and allowability of such claim, and the recoveries to be provided to holders of such claims under the Commonwealth Plan of Adjustment. For further information regarding Title III of PROMESA and the Commonwealth Plan of Adjustment, refer to Note 3.

Of the total liability for legal claims and judgments recognized in the Governmental Activities, approximately \$140.7 million is considered payable within one year, based on the payments made subsequent to June 30, 2021.

The Commonwealth is a defendant in a class action presented by parents of special education students in the areas of education and healthcare. In October 2006, the State Court of Appeals decided in favor of the parents' request to include damage claims pursuant to the same class action case although not as a remedy in the class action per se. The court now may award damages to the members of the class action and to do so it may look at the claims by dividing them into groups or consider each case individually. This will require that the parents prove the damages suffered on an individual basis. On June 26, 2016, the court ordered the publication of a public edict that would describe in detail the process to be followed to submit claims for damages suffered. Such edict was published and opened a claims period effective August 14, 2016 through October 31, 2016. The Commonwealth plans to vigorously defend each individual case. The Commonwealth has accrued approximately \$650 million for this legal contingency as of June 30, 2021.

On December 21, 2012, the federal government, through the U.S. Department of Justice (USDOJ), filed a lawsuit in order to demand from the Commonwealth and its PRPOB, compliance with the action and remediation plan submitted on September 8, 2011, by the Civil Rights Division of the USDOJ pursuant to an investigation which revealed a pattern of civil rights violations by the PRPOB. According to this investigation and resulting report, the pattern or practice of illegal activity is the product of an ongoing failure by the Commonwealth and its PRPOB to provide officers with the necessary guidance, training, and tools to engage in constitutional and effective law enforcement. The federal government was seeking declaratory and equitable relief to eliminate this unlawful pattern by asking the Commonwealth and its PRPOB to adopt and implement policies and procedures in the areas of recruitment, hiring, promotions, policies, training, supervision, investigation, discipline, and to prevent the police officers from depriving persons of rights, privileges, or immunities secured and protected by the Constitution or laws of the United States. Although the claim does not include damages, the action and remediation plan proposed would require an investment of approximately \$600 million, which is expected to be incurred over a period

Notes to Basic Financial Statements
June 30, 2021

of 10 years, starting with fiscal year 2015. The Secretary of Justice of the Commonwealth is still negotiating the final determinations of the measures to be implemented by the PRPOB in terms of final costs and timeframe. On July 17, 2013, a final definitive agreement was reached between the USDOJ and the Commonwealth. Under the settlement agreement, the court dismissed the claim, but retained jurisdiction to ensure compliance with the agreement, through the appointment of a Technical Compliance Advisor. No provision for any liability is required at this time under this remediation plan. Expenditures and related liabilities will be recognized as costs are incurred during the execution of the remediation plan, which began in fiscal year 2015.

The Commonwealth receives financial assistance from the federal government in the form of grants and entitlements. Receipt of grants is generally conditioned upon compliance with terms and conditions of the grant agreements and applicable federal laws and regulations, including the expenditure of resources for eligible purposes. Substantially, all grants are subject to audit under the Uniform Administrative Requirements, Cost Principles, and Audit Requirements for Federal Awards, Final Rule (Uniform Guidance), usually referred to as OMB "Super Circular" all of which are performed at the individual department or agency level. Disallowance as a result of these audits may become liabilities of the Commonwealth. As of June 30, 2021, based on an evaluation of pending federal disallowances, the Commonwealth has recorded approximately \$53.5 million as other long-term liabilities in the accompanying statement of net position. Expenditures that are still subject to audit could be disallowed, but management believes any such future disallowances would not be material to the basic financial statements.

On March 11, 2020 the World Health Organization declared the Coronavirus disease caused by a novel coronavirus (COVID-19) as a global pandemic. As a result of the economic distressed caused by the COVID-19 pandemic on March 27, 2020 the CARES Act was signed into law to provide stimulus to individuals, business, and hospitals. As a result of the enactment the Commonwealth received approximately \$10.9 billion; \$2.2 billion of the Corona Relief Fund (CRF), and \$8.7 billion for the Economic Impact Payment (EIP) to be distributed by the Commonwealth to eligible United States citizens residents of Puerto Rico. As of June 30, 2021 the Commonwealth spent approximately \$1.3 billion of the CRF and distributed approximately \$8.4 billion of EIP among its residents. Amounts received and unspent or undistributed have been presented as grant advances in the Balance Sheet and Statement of Net Position.

# (b) Civil Actions Filed by Several Bondholder Groups and Other Creditors Against the Commonwealth Prior to the Commencement of the Title III Cases.

Several groups of bondholders, monoline insurers, and indenture trustees filed claims contesting the constitutionality of the Moratorium Act, among other things. These lawsuits were stayed from June 30, 2016, through May 1, 2017, under the Title IV stay and re-stayed upon commencement of the Title III cases. As a result of the Commonwealth Effective Date (as discussed in Note 3), these cases have been resolved and dismissed.

#### (c) Key Civil Actions Filed Against the Commonwealth After the Commencement of the Title III Cases

A significant number of adversary proceedings have been initiated against the Commonwealth, COFINA, PRHTA, ERS, PREPA, and PBA after the commencement of their Title III Cases seeking judicial determinations regarding the scope of various creditor security interests in the Title III debtors' assets, among other relief that could impact creditor priorities in a Title III plan of adjustment. As a result of the Commonwealth Effective Date, PRHTA Effective Date and COFINA Effective Date (as discussed in Note 3), substantially all of those cases have been resolved and dismissed.

Notes to Basic Financial Statements
June 30, 2021

#### Commitments and Other Contingencies

On November 23, 1998, a global settlement agreement (the Global Agreement) was entered into by and between certain tobacco companies and certain states, territories, and other jurisdictions of the United States of America, including the Commonwealth. The Global Agreement calls for annual payments through the year 2025, which will vary due to inflationary and volume adjustments. Estimated payments to be received under the Global Agreement through the year ending June 30, 2025, amount to approximately \$884 million. After 2025, the tobacco companies will continue making contributions in perpetuity. Pursuant to Act No. 173-1999, which created the Children's Trust (a blended component unit), the Commonwealth conditionally allocated and transferred to the Children's Trust the contributions that the Commonwealth is entitled to receive under the Global Agreement. Payments received under the Global Agreement and recognized as revenue during the year ended June 30, 2021, amounted to approximately \$80.4 million. All of the revenue to be received under the Global Agreement and investment earnings on certain accounts under bond indentures is pledged as collateral for the Tobacco Settlement Asset Backed Bonds, Series 2002, 2005, and 2008. As of June 30, 2021, the approximate amount of the pledge is \$1.5 billion, representing the approximate remaining principal and interest of the aforementioned bond issuances, which are committed through May 15, 2057. Accordingly, until May 15, 2057, such revenue is not available for other purposes.

The healthcare industry, under which PRMeSA operates, is subject to numerous laws and regulations, which include, among other things, matters such as government healthcare participation requirements, various licenses and accreditations, reimbursements for patient services, and Medicare and Medicaid fraud and abuse. Government action has increased with respect to investigations and/or allegations concerning possible violations of fraud and abuse and false claims statutes and/or regulations by healthcare providers. Providers that are found to have violated these laws and regulations may be subjected to fines or penalties. While management of PRMeSA believes its policies, procedures, and practices comply with governmental regulations, no assurance can be given that PRMeSA will not be subject to governmental inquires or actions.

As of June 30, 2021, the Primary Government, including one of its blended component unit, maintained various unspent construction and assistance commitments amounting to approximately \$152.5 million.

The Commonwealth is also committed under numerous noncancelable long-term operating lease agreements, which expire through 2030, covering land, office facilities, and equipment. Rental expenditure within the governmental funds for the year ended June 30, 2021, under such operating leases was approximately \$116.2 million.

The future minimum lease payments for these leases were as follows (in thousands):

Year(s) ending June 30:	
2022	\$ 73,648
2023	64,053
2024	51,278
2025	35,638
2026	14,891
2027–2031	 12,295
Total future minimum	
lease payments	\$ 251,803

Notes to Basic Financial Statements

June 30, 2021

#### **Environmental Commitments and Contingencies**

The Commonwealth accounts for pollution remediation obligations in accordance with GASB Statement No. 49, *Accounting and Financial Reporting for Pollution Remediation Obligations*. This Statement addresses accounting and financial reporting standards for pollution (including contamination) remediation obligations, which are obligations to address the current or potential detrimental effects of existing pollution by participating in pollution remediation activities such as site assessments and cleanups. The scope excludes pollution prevention or control obligations with respect to current operations, and future pollution remediation activities that are required upon retirement of an asset, such as landfill closure and post closure care.

Once any of five specified obligating events occurs, a government is required to estimate the components of expected pollution remediation outlays and determine whether outlays for those components should be accrued as a liability or, if appropriate, capitalized when goods and services are acquired. Obligating events include the following:

- The government is compelled to take pollution remediation action because of an imminent endangerment.
- The government violates a pollution prevention related permit or license.
- The government is named, or evidence indicates that it will be named, by a regulator as a responsible party or potentially responsible party (PRP) for remediation, or as a government responsible for sharing costs.
- The government is named, or evidence indicates that it will be named, in a lawsuit to compel participation in pollution remediation.
- The government commences or legally obligates itself to commence pollution remediation.

#### Liability for Unemployment, Disability and Health Insurance

The Commonwealth provides unemployment compensation, occupational disability, and drivers' insurance coverage to public and private employees through various insurance programs administered by the DLHR. These insurance programs cover workers against unemployment, temporary disability, or death because of work or employment related accidents or because of illness suffered as a consequence of their employment.

Also, the Commonwealth, through PRHIA (a blended component unit), is responsible for implementing, administering, and negotiating a health insurance system, through contracts with insurance underwriters, to provide quality medical and hospital care to the Commonwealth residents regardless of their financial condition and capacity to pay. PRHIA pays a monthly premium to such insurance underwriters based on a contracted premium and the number of members subscribed in the health plan. Funds to pay for such premiums are requested from the Commonwealth, net of funds available for such purposes from all other sources.

Under the provisions of Act No. 105-2002, which amends Act No. 72-1993, PRHIA was authorized to negotiate directly with health providers under a pilot program. PRHIA has, since then, entered into different direct contracts to cover the insured population of different regions and municipalities. Since November 1, 2006, through September 1, 2010, PRHIA directly contracted providers that served approximately 190,000 lives from the metro north region. As of June 30, 2011, PRHIA has direct contracting projects with the municipalities of Vieques and Guaynabo, and effective October 1, 2011, the projects were expanded to cover the west, the metro north, the north, San Juan, the northeast, and the virtual regions under a new arrangement with a new insurance underwriter as third-party administrator. In addition, PRHIA implemented certain cost containment strategies to control costs, such as establishing

Notes to Basic Financial Statements
June 30, 2021

a co-payment that applies for the unjustified use of emergency rooms, detection and control of prescription drug overuse, implementation of a disease management program for respiratory conditions, modification of provider fees, and better coordination of benefits for members of the population that have other medical insurance.

PRHIA establishes a liability to cover the estimated amount to be paid to providers based on experience and accumulated statistical data. The estimates of medical claims incurred but not reported and other medical expense payments is developed using actuarial methods and assumptions based upon payment patterns, inflation of medical costs, historical developments, and other relevant factors.

The liability for benefits claims is reported as a liability for unemployment, disability, and health insurance in the Business-type Activities of the accompanying statement of net position and in the statement of net position of the proprietary funds. The liability as of June 30, 2021, amounts to approximately \$469.2 million.

### **Discretely Presented Component Units**

In the normal course of their operations, various discretely presented component units are also subject to guarantees and other actions brought by third parties seeking damages or entering into commitments. Such actions are disclosed in the separately issued reports of the major discretely presented component units. With respect to commitments related to guarantees, these commitments and guarantees are summarized below:

#### (a) GDB

Other Risks Related to Mortgage Loans Servicing and Insurance Activities:

The PRHFA acts as servicer for a number of mortgage loans owned by other investors. The servicing is generally subcontracted to a third party. As of June 30, 2021, the principal balance of the mortgage loans serviced for others is approximately as follows (in thousands):

Entiy	 Amount
Puerto Rico Community Development Fund I Office for the Administration of the Assets of the Urban Renovation and Housing Corporation or its successor without guaranteed	\$ 29,500
mortgage loan payments	 7
Total	\$ 29,507

GDB and certain of its component units are defendants in several lawsuits arising out of the normal course of business. Management, based on advice of legal counsel, is of the opinion that the ultimate liability, if any, resulting from these pending proceedings will not have a material adverse effect on the financial position and results of operations of GDB or its component units.

Litigation Related to the Qualifying Modification

Cooperativa de Ahorro y Credito Abraham Rosa v. Commonwealth of Puerto Rico, Case No. 18-00028-LTS. This complaint was filed on March 22, 2018, by several state-chartered credit unions against GDB, the Public Corporation for the Supervision and Insurance of Cooperatives (COSSEC), FAFAA, the Oversight Board, the Commonwealth, the public corporations that are in Title III proceedings, and other defendants. The plaintiffs allege that the defendants maliciously and under false pretenses offered and sold to the plaintiff's unsound bonds issued by the Commonwealth and its instrumentalities, including

Notes to Basic Financial Statements
June 30, 2021

GDB. They allege that this sale resulted in an undue concentration of bonds in the cooperative's portfolios and created a systemic risk for the plaintiffs. Additionally, they allege that GDB, as fiscal agent to the Commonwealth, exerted significant influence on COSSEC, the public corporation in charge of regulating the Commonwealth's credit unions, which resulted in the bonds being offered and sold to the plaintiffs in violation of statutory, fiduciary, and regulatory duties, causing them material losses. The plaintiffs request a determination that the plaintiffs' claims against all debtors in Title III proceedings are exempted from discharge in such proceedings, and the imposition of monetary damages and compensation for losses suffered for breach of contract, violations to securities laws, negligence, breach of fiduciary duties, fraud, misrepresentations, and unjust enrichment. The Issuer and its Trustees, in their official capacity, waived service of process on July 31, 2018, agreeing to answer the complaint or otherwise plead on or before October 1, 2018. On October 1, 2018, GDB filed a motion to dismiss this complaint. On December 27, 2021, the Title III Court issued a memorandum opinion granting the motion to dismiss.

On January 12, 2022, Plaintiffs filed a notice of appeal. No decision has been rendered in this case.

# (b) PRHTA

PRHTA is a defendant or codefendant in various lawsuits for alleged damages in cases principally related to construction projects. The contactors are required, under the terms of the construction agreements, to carry adequate public liability insurance and to hold harmless PRHTA from lawsuits brought on account of damages relating to the construction of the projects. As of June 30, 2021, PRHTA, based on legal advice, has recorded a liability of approximately \$66.2 million for probable losses on those claims not fully covered by insurance. Outstanding legal liability is composed of \$19.7 million of legal cases related to construction projects and \$46.5 million related to expropriation and related costs. However, due to the estimation process, the amount accrued may change in the near term. Most of these losses may be treated as unsecured claims in the PRHTA Title III case. Other claims against PRHTA are principally related to the non-payment of PRHTA bonds and other long-term obligated that are fully recorded in the financial statements of PRHTA, including accrued interest. These liabilities have been resolved and dismissed pursuant to the PRHTA Plan of Adjustment; accordingly, no further accrual is necessary.

# (c) PREPA

PREPA is a defendant in various lawsuits arising in the normal course of its business, including employment, contract, construction, and miscellaneous environmental claims. In the opinion of PREPA and its General Counsel, the ultimate disposition of such existing proceedings is either covered by insurance or will not have a material adverse effect on the financial position or operations of PREPA. However, management, based on discussion and opinions from legal counsels, has accrued a liability to cover litigation claims and contingencies that are approximately \$267.4 million as of June 30, 2021.

# (d) PRASA

PRASA is a defendant in various lawsuits arising in the normal course of its business, including employment, contract, construction, and miscellaneous environmental claims. In the opinion of PRASA and its General Counsel, the ultimate disposition of such existing proceedings is either covered by insurance or will not have a material adverse effect on the financial position or operations of PRASA. However, management, based on discussion and opinions from legal counsels, has accrued a liability to cover litigation claims and contingencies that are approximately \$87.4 million as of June 30, 2021.

#### (e) UPR

UPR participates in a number of federal financial assistance programs. These programs are subject to audits in accordance with the provisions of the Office of Management and Budget (OMB) Uniform

Notes to Basic Financial Statements
June 30, 2021

Administrative Requirements, Cost Principles, and Audit Requirements for Federal Awards ("Uniform Guidance") or to compliance audits by grantor agencies. The amount, if any, of expenditures which may be disallowed by the granting agencies cannot be determined at this time. Management believes the impact, beyond any amount accrued as of June 30, 2021, will not be material to the University's financial statements.

Since inception, Servicios Médicos Universitarios, Inc. (The Hospital), based on the opinion of its legal counsel, is considered an instrumentality of the Commonwealth. Under Law Number 98 of August 24, 1994, the responsibility of the Hospital for claim losses is limited to a maximum amount of \$75,000 per person, or \$150,000 if it involves actions for damages to more than one person or where a single injured party is entitled to several causes of action. Based on the review of these facts and circumstances, the Hospital's management has recorded a provision for claims losses of \$943,064 for the fiscal year ended June 30, 2021 and has recorded an accrual of approximately \$2.7 million as of June 30, 2021, to cover claims and lawsuits that may be assessed against the Hospital.

Medical malpractice claims have been asserted against the Hospital and are currently at various stages of litigation. It is the opinion of the Hospital's legal counsel and the Hospital's management that recorded accruals are adequate to provide for potential losses resulting from pending or threatened litigation, as well as claims from unknown incidents that may be asserted arising from services provided to patients.

Environmental Commitments and Contingencies

The following discretely presented component units' operations are the ones carrying and involved in specific activities that are subject to state and federal environmental regulations:

# (a) PREPA

The facilities and operations of PREPA are subject to regulation under numerous Federal and Commonwealth environmental laws, including the Clean Air Act, Clean Water Act, Oil Pollution Act (OPAV), Resource Conservation Recovery Act (RCRA), Comprehensive Environmental Response, Compensation and Liability Act (CERCLA) and Underground Storage Tanks, among others. PREPA monitors its compliance with laws and regulations and reviews its remediation obligations on an ongoing basis. In February 1993, the Environmental Protection Agency (EPA) conducted a multimedia inspection of PREPA's facilities and identified several alleged instances of noncompliance. PREPA and the EPA negotiated and signed a consent decree (the Consent Decree), to resolve the issues regarding the deficiencies observed during the inspection and to ensure future compliance with all applicable laws and regulations. The Consent Decree requires that PREPA improve and implement compliance programs and operations to ensure compliance with environmental laws and regulations.

In 2004, the United States District Court for the District of Puerto Rico approved a modification to the Consent Decree in which PREPA reduced the sulfur content in the No. 6 fuel oil used in certain generating units of its Costa Sur, Aguirre, Palo Seco and San Juan Power Plants. Additionally, PREPA has completed a nitrogen oxide emissions reduction program and modified the optimal operating ranges for all its units under the Consent Decree.

PREPA believes it is in substantial compliance with the Consent Decree programs. On July 22, 2014, representatives from PREPA, EPA and United States Department of Justice (DOJ) met to discuss the termination of some of the Programs. As a result, the EPA and the DOJ requested PREPA to submit information regarding PREPA's compliance with the Programs for their review and evaluation. On September 25, 2014, PREPA's representatives met again with EPA and DOJ representatives and submitted the information requested, along with a letter where PREPA formally requested the EPA to review and approve the termination of those programs/provisions of the Consent Decree and its Modification of 2004 presented, as well as begin the process toward jointly filing in the Court a stipulation

Notes to Basic Financial Statements
June 30, 2021

for Partial Termination of such programs. As of the date hereof, a draft of the partial termination agreement is being reviewed by EPA and DOJ. Once the document is final it must go through a public process for its final approval.

In 2002, PREPA received a Special Notice Concerning Remedial Investigation/Feasibility Study for Soil at the Vega Baja Solid Waste Disposal Superfund Site. The EPA has identified PREPA and six other entities as "potentially responsible parties," as defined in the CERCLA.

On April 25, 2013, the Consent Decree civil action (No. 12-1988 (ADC)) was filed in the U.S. Court for the District of Puerto Rico. An Environmental Escrow Agreement (EEA) was entered into by and among the GDB, as the escrow agent, the Puerto Rico Land Authority ("PRLA"), the Puerto Rico Housing Department (PRHD), and PREPA and the EPA. The EEA was created to serve as financial assurance for the performance of the obligation under the Consent Decree. On June 24, 2013, PREPA deposited \$400 thousand into GDB escrow account as provided in the Consent Decree. Accounts and payments in GDB are retained due to the restructuring process. The escrow account is now deposited in a commercial bank. If the escrow account balance is reduced below \$250 thousand, PREPA, PRLA, and PRHD must establish and maintain a performance guarantee for the benefit of EPA equal to the difference of the escrow account balance and \$250 thousand. Public agencies may elect to satisfy this performance guarantee requirement either individually, by providing separate performance guarantees which total the amount required to be maintained as set forth above, or collectively.

PREPA, on behalf of PRLA and PRHD, has requested disbursements charged against this account and payments have been processed. All payments required to be charged against this account are to cover projects required by the Consent Decree. If payments are not fulfilled, services can be suspended by the contractors resulting in the application of fines for noncompliance as agreed by the parties.

This Consent Decree can be terminated upon motion by any party, provided that all public defendants have satisfied their obligations of payments of certain "Response Cost and Stipulated Penalties." Termination of the Consent Decree shall not affect certain "Covenants Not to Sue" including all reservations pertaining to those covenants and shall not affect any continuing obligation of PREPA, PRLA and the PRDH (all referred in the Consent Decree as the Settling Defendants).

Currently, the appointment of a Supervisory Contractor is in progress. The inspection and reporting work required in the Agreement is being carried out by a project coordinator appointed by PREPA, in coordination with the representatives appointed by the PRLA and the PRDH. In September 2020, the EPA started a re-evaluation of the Preliminary Operation and Maintenance Plan (the Plan) implemented, as required by the AOC. As part of this review, the EPA contractor, inspected a number of properties that were not remedied because the lead concentration detected in the field was below 450 ppm. The information collected will be evaluated by the EPA and changes to the Plan or new remediation actions could be ordered by the EPA. PREPA may be required to pay additional costs incurred by the EPA.

PREPA continues to develop and implement a comprehensive program to improve environmental compliance media. This program has been and continues to be updated to conform to new regulatory requirements.

#### (b) PRASA

Prior to December 2006, the Water System had been subject to approximately 180 administrative orders arising from enforcement actions by PRDOH for violations of the SDWA and to three administrative consent agreements with PRDOH addressing monitoring and turbidity violations. On December 2006, PRASA entered into, a comprehensive settlement agreement with PRDOH resolving litigation brought against PRASA seeking enforcement of the administrative orders of PRDOH under the SDWA and the violations by PRASA of two of the prior consent agreements (the 2006 Drinking Water Settlement

Notes to Basic Financial Statements
June 30, 2021

Agreement). The 2006 Drinking Water Settlement Agreement which was filed on December 15, 2006, with the Court of First Instance, Superior Court of San Juan in Civil Action KPE 2006-0858, was approved on March 15, 2007, and subsequently amended on June 16, 2008, and continues in effect. The 2006 Drinking Water Settlement Agreement replaces and supersedes all prior PRDOH administrative orders and consent agreements.

The 2006 Drinking Water Settlement Agreement provides for remedial and compliance actions by PRASA in its water treatment plants in accordance with agreed-upon schedules and for the payment of stipulated penalties for non-compliance. It obligates PRASA to carry out approximately 210 long-term remedial measures over a 15-year period along with many other shorter-term remedial actions that will involve both capital expenditures and expenditures for operating, maintenance and training programs and evaluations and studies centered on ensuring that the quality of drinking water provided by PRASA to its customers meets all federal and Commonwealth regulatory standards. Additionally, PRASA paid a \$1 million civil penalty to the Commonwealth and is required to pay stipulated penalties for violations of the agreement. Certain stipulated penalties paid by PRASA may be returned to PRASA under certain circumstances to be used to finance any action directed at achieving or maintaining compliance with PRASA's obligations under the 2006 Drinking Water Settlement Agreement and under local and federal laws applicable to the Water System. PRASA submits quarterly progress reports to the PRDOH to inform on its compliance with the terms of the 2006 Drinking Water Settlement Agreement and self-assesses any applicable stipulated penalties.

The 2006 Drinking Water Settlement Agreement requires the implementation of remedial measures of the water treatment systems classified as short, mid, and long-term remedial measures. As of June 30, 2019, PRASA had completed all short-term and mid-term remedial measures related to the water treatment plants, made up of 540 short-term and 115 mid-term remedial measures.

The long-term remedial measures are divided into three terms: Term 1 measures were to be completed by December 31, 2011, Term 2 measures were to be completed by December 31, 2016, and Term 3 measures are to be completed by December 31, 2021. All long-term remedial measures under Term 1 have been completed. Term 2 measures have a total of 18 projects, of which 13 have already been completed. Regarding the remaining five remedial measures, PRASA and PRDOH filed a joint motion to move three projects to Term 3 category and to have the other two eliminated, which motion was granted by the court. Term 3 measures initially comprised a total of 13 projects, converted to 16 with the inclusion of the three projects moved from Term 2. Of these 16 projects, eight have been completed. The time frame for the completion of the remaining eight projects is December 31, 2021, but PRASA expects to negotiate with PRDOH an amendment to the 2006 Drinking Water Settlement Agreement to provide for revised project completion time frames consistent with agreements reached with EPA under the 2015 EPA Consent Decree, which revised time frames will provide for more flexibility to complete these projects based on a project prioritization system approved by EPA.

Before the 2017 hurricanes, PRASA had been in substantial compliance with the capital improvement project deadlines of the 2006 Drinking Water Settlement Agreement. After these hurricanes, PRASA submitted a notification to PRDOH invoking the force majeure provisions of the 2006 Drinking Water Act Settlement Agreement and indicated the possibility of some delays in projects and program due dates.

During the past year, PRASA has been required to pay stipulated penalties under the 2006 Drinking Water Settlement Agreement related to compliance issues in respect of primary standards (and mostly related to DBPs), which amounted to approximately \$31,000. PRASA has also been required to pay stipulated penalties because of certain missing or late deliverables, remedial measures, and mitigation measures.

Notes to Basic Financial Statements

June 30, 2021

As of the date this financial statement was issued, as mentioned above, PRASA has substantially complied with the capital improvement project deadlines under the 2006 Drinking Water Settlement Agreement. PRASA anticipates, however, that it may have difficulties meeting future deadlines unless the PRDOH approves the prioritization system under that Settlement Agreement.

#### Construction Commitments

As of June 30, 2021, the following discretely presented component units maintained various unspent construction agreements as follows (in thousands):

		_	Amount
Major:			
PREPA		\$	769,300
PRHTA			248,600
UPR			17,400
	Sub-total	_	1,035,300
Nonmajor		_	46,200
		\$	1,081,500

Service Concession Arrangements (SCA)

# (c) PRHTA

On September 22, 2011, PRHTA entered into the Toll Road Service Concession Agreement with Autopistas Metropolitanas de Puerto Rico, LLC (Metropistas), in which PRHTA granted to Metropistas the right to operate PR-5 and PR-22 highways (the Toll Roads) for a period of 40 years. During the 40-year term, Metropistas will have the right to charge and collect the tolls imposed on the Toll Roads.

PRHTA received an upfront concession fee payment of \$1,136 million, of which approximately \$873.1 million was used to redeem or defease bonds issued and outstanding associated with the Toll Roads.

PRHTA recorded a deferred inflow of resources from the Toll Road Service Concession Agreement of \$1.136 million that is being amortized and recognized as revenue over the 40 years term of the agreement. The Toll Roads (capital assets) will continue to be reported in the statement of net position as a separate item as highways and bridge under service concession agreements. As of June 30, 2021, the total aggregate amount of the Toll Roads capital assets was approximately \$141.9 million, net of /accumulated depreciation. Toll Roads depreciation was suspended on September 22, 2011, until the expiration of the Toll Road Service Concession Agreement because the agreement requires Metropistas to return the Toll Roads to PRHTA in their original or an enhanced condition.

On April 19, 2016, PRHTA entered into an amendment of the Toll Road Service Concession Agreement to extend the original term for 10 additional years and to create five bidirectional tolling points on the Toll Roads. PRHTA received an upfront concession fee payment of \$100 million, which was used to pay \$18.2 million of PRHTA current debt and \$79.8 million was transferred to the Commonwealth in fiscal year 2016. Also, in June 2017, PRHTA received an additional \$15 million payment concurrently with the commencement of the bidirectional system described above.

During the fiscal year ended June 30, 2021, PRHTA did not capitalize improvements made by Metropistas to the Toll Roads.

Notes to Basic Financial Statements
June 30, 2021

Toll Roads and Bridge Concessions under the Service Concession Agreements, as of June 30, 2021, consisted of (in thousands):

Toll roads concession	\$ 310,363
Toll roads concession improvements	51,173
Bridge concession	 109,500
Total	471,036
Less accumulated depreciation	 (274,837)
Total	\$ 196,199

#### (16) Retirement Plans

The Commonwealth retirement systems includes ERS, JRS, and the TRS (collectively referred to as the Retirement Systems). ERS is a multi-employer, JRS and TRS are single-employer defined benefit pension plans administered by the Retirement System Board.

Membership as of July 1, 2019

	ERS	TRS	JRS	Total
Inactive employees currently receiving benefits payments	123,784	45,941	444	170,169
Inactive employees entitled to but not yet				
receiving benefits payments	-	1,656	51	1,707
Active employees	96,001	25,396	344	121,741
Total	219,785	72,993	839	293,617

The Commonwealth accounts for the pension liability based on actuarial valuations measured as of the beginning of the year (June 30, 2020). The Commonwealth retirement plans are not administered as trusts and follow the guidance in GASB Statement No. 73 since there are no assets accumulated in trusts meeting the following criteria established by GASB Statement No. 68:

- Contributions from employers and nonemployer contributing entities to the pension plan and earnings on those contributions are irrevocable.
- Pension plan assets are dedicated to providing pensions to plan members in accordance with the benefit terms.
- Pension plan assets are legally protected from the creditors of employers, nonemployer contributing entities, and the pension plan administrator. Defined benefit pension plan assets also are legally protected from creditors of the plan members.

On January 18, 2022, the Title III Court entered an order confirming the Commonwealth Plan of Adjustment. The Commonwealth Plan of Adjustment preserves all accrued pension benefits for current retirees at ERS, TRS, and JRS. However, upon the Effective Date of the Commonwealth Plan of Adjustment, pension benefits at TRS and JRS were frozen and cost-of-living adjustments eliminated, among other things. For further information on the Commonwealth Plan of Adjustment's impact on pension benefits, refer to the final versions of the Commonwealth Plan of Adjustment, Findings of Fact, and Confirmation Order, which are available at https://cases.ra.kroll.com/puertorico/Home-DocketInfo.

Notes to Basic Financial Statements
June 30, 2021

#### (a) ERS

Plan Description – Prior to Act No. 106-2017, ERS administered different benefit structures pursuant to Act No. 447-1951, as amended, including a cost-sharing, multi-employer, defined benefit program, a defined contribution program (System 2000 program) and a contributory hybrid program. Benefit provisions vary depending on member's date of hire. Substantially all full-time employees of the Commonwealth and its instrumentalities (the Commonwealth, municipalities, and public corporations) were covered by the ERS. These benefits were paid by the ERS until June 30, 2018. Through Act No. 106-2017, the Commonwealth transformed the retirement systems into a single pay-as-you-go system (whereby future benefit payments are guaranteed by the Commonwealth's General Fund) and created the Retirement System Board as the new Retirement Systems governing body.

Certain provisions are different for the three groups of members who entered ERS prior to July 1, 2013, as described below:

- Members of Act No. 447-1951 are generally those members hired before April 1, 1990 (contributory, defined benefit program).
- Members of Act No. 1-1990 are generally those members hired on or after April 1, 1990, and on or before December 31, 1999 (together with Act No. 447 participants, the Defined Benefit Program).
- Members of Act No. 305-1999 (Act No. 305-1999 or System 2000) are generally those members hired on or after January 1, 2000, and on or before June 30, 2013 (the System 2000 Program). All regular employees hired for the first time on or after July 1, 2013, and former employees who participated in the defined benefit program and the System 2000 program, and were rehired on or after July 1, 2013, became members of the Contributory Hybrid Program as a condition to their employment. In addition, participant employees of previous programs as of June 30, 2013, became part of the Contributory Hybrid Program on July 1, 2013. In addition, , Act No. 3-2013 froze all retirement benefits accrued through June 30, 2013 under the defined benefit program and thereafter, all future benefits accrued under the defined contribution formula used for the System 2000 program participants. Pursuant to a settlement incorporated into the Commonwealth Plan of Adjustment, on the Effective Date of the Commonwealth Plan of Adjustment, all participants in the System 2000 Program received a one-time payment in the amount of their contributions (plus accrued interest) as of the Commonwealth's petition date in their defined contribution accounts established under Act No. 106-2017. Upon the payment of these refunds, all claims related to the System 2000 Program were discharged.

The following summary of ERS plan provisions is intended to describe the essential features of the plan. All eligibility requirements and benefit amounts should be determined in strict accordance with the applicable laws and regulations.

#### (i) Service Retirements

(a) Eligibility for Act No. 447-1951 Members: Act No. 447-1951 members who were eligible to retire as of June 30, 2013, would continue to be eligible to retire at any time. Prior to July 1, 2013, Act No. 447-1951 members could retire upon (1) attainment of age 55 with 25 years of credited service; (2) attainment of age 58 with 10 years of credited service; (3) any age with 30 years of credited service; (4) for Public Officers in High Risk Positions (the PRPOB and Commonwealth Firefighter Corps, the Municipal Police and Firefighter Corps and the Custody Office Corps), attainment of age 55 with 25 years of credited service; and (5) for Mayors of municipalities, attainment of age 50 with 8 years of credited service as a Mayor. In addition, Act No. 447-1951

Notes to Basic Financial Statements
June 30, 2021

members who would attain 30 years of credited service by December 31, 2013, would be eligible to retire at any time.

Act No. 447-1951 members who were not eligible to retire as of June 30, 2013, and did not attain 30 years of credited service by December 31, 2013, are eligible to retire upon attainment of the retirement eligibility age shown in the table below with 10 years of credited service.

	Attained age		
Date of birth	as of June 30, 2013	Retirement eligibility age	
July 1, 1957 or later	55 or less	61	
July 1, 1956 to June 30, 1957	56	60	
Before July 1, 1956	57 and up	59	

In addition to the requirements in the table above, Act No. 447-1951 Public Officers in High-Risk Positions who were not eligible to retire as of June 30, 2013, and did not attain 30 years of credited service by December 31, 2013, are eligible to retire directly from active service upon the attainment of age 55 with 30 years of credited service.

- (b) Eligibility for Act No. 1-1990 Members: Act No. 1-1990 members who were eligible to retire as of June 30, 2013, continue to be eligible to retire at any time. Prior to July 1, 2013, Act No. 1-1990 members could retire upon (1) attainment of age 55 with 25 years of credited service; (2) attainment of age 65 with 10 years of credited service; (3) for public officers in high-risk positions, any age with 30 years of credited service; and (4) for Mayors, attainment of age 50 with 8 years of credited service as a Mayor.
  - Act No. 1-1990 members who were not eligible to retire as of June 30, 2013, are eligible to retire upon attainment of age 65 with 10 years of credited service. In addition, Act No. 1-1990 public officers in high-risk positions who were not eligible to retire as of June 30, 2013, are eligible to retire directly from active service upon the attainment of age 55 with 30 years of credited service.
- (c) Eligibility for System 2000 Members: System 2000 members who were eligible to retire as of June 30, 2013, continue to be eligible to retire at any time. Prior to July 1, 2013, System 2000 members could retire upon attainment of age 55 for public officers in high-risk positions and attainment of age 60 otherwise.

System 2000 members who were not eligible to retire as of June 30, 2013, are eligible to retire upon attainment of age 55 for public officers in high-risk positions and upon attainment of the retirement eligibility age shown in the table below otherwise.

	Attained age		
Date of birth	as of June 30, 2013	Retirement eligibility age	
July 1, 1957 or later	55 or less	65	
July 1, 1956 to June 30, 1957	56	64	
July 1, 1955 to June 30, 1956	57	63	
July 1, 1954 to June 30, 1955	58	62	
Before July 1, 1954	59 and up	61	

Notes to Basic Financial Statements
June 30, 2021

(d) Eligibility for Members Hired after June 30, 2013: Attainment of age 58 if a public officer in a high-risk position and attainment of age 67 otherwise.

### (ii) Service Retirement Annuity Benefits

An annuity payable for the lifetime of the member equal to the annuitized value of the balance in the hybrid contribution account at the time of retirement, plus, for Act No. 447-1951 and Act No. 1-1990 members, the accrued benefit determined as of June 30, 2013. If the balance in the hybrid contribution account was \$10,000 or less, it would have been paid as a lump sum instead of as an annuity. For System 2000 participants this service retirement benefit is not available.

(a) Accrued Benefit as of June 30, 2013, for Act No. 447-1951 Members: The accrued benefit as of June 30, 2013, was determined based on the average compensation, as defined, for Act No. 447-1951 members, the years of credited service, and the attained age of the member all as of June 30, 2013. For Mayors, the highest compensation, as defined, for Act No. 447-1951 members, determined as of June 30, 2013.

If the Act No. 447-1951 member had at least 30 years of credited service as of June 30, 2013, the accrued benefit equals 65% of average compensation if the member was under age 55 as of June 30, 2013, or 75% of average compensation if the member was at least age 55 as of June 30, 2013. For participants selecting the Coordination Plan, the benefit was recalculated at the Social Security Retirement Age (SSRA), as defined, as 1.5% of average compensation up to \$6,600 multiplied by years of credited service, up to 30 years, plus 65% (75% if member was at least age 55 as of June 30, 2013) of average compensation in excess of \$6,600.

If the Act No. 447-1951 member had less than 30 years of credited service as of June 30, 2013, and attained 30 years of credited service by December 31, 2013, the accrued benefit equaled 55% of average compensation if the member was under age 55 as of June 30, 2013, or 60% of average compensation if the member was at least age 55 as of June 30, 2013. For participants selecting the Coordination Plan, the benefit was recalculated at SSRA as 1.5% of average compensation up to \$6,600 multiplied by years of credited service, up to 30 years, plus 55% (60% if member was at least age 55 as of June 30, 2013) of average compensation in excess of \$6,600. Member contributions received from Act No. 447-1951 members eligible for this transitory benefit during the period beginning July 1, 2013, and ending upon the attainment of 30 years of credited service were considered pre- July 1, 2013, contributions; the contributions to the hybrid contribution account begin after the member attains 30 years of credited service.

If the Act No. 447-1951 member had less than 30 years of credited service as of December 31, 2013, the accrued benefit equaled 1.5% of average compensation multiplied by years of credited service up to 20 years, plus 2% of average compensation multiplied by years of credited service in excess of 20 years. Maximum benefit is 75% of average compensation. Except for the PRPOB policemen and Commonwealth Firefighters, the benefit was actuarially reduced for each year payment commences prior to age 58. For participants selecting the Coordination Plan, the basic benefit is recalculated at SSRA as 1% of average compensation up to \$6,600 multiplied by years of credited service up to 20 years, plus 1.5% of average compensation up to \$6,600 multiplied by years of credited service in excess of 20 years, plus 1.5% of average compensation in excess of \$6,600 multiplied by years of credited service up to 20 years, plus 2.0% of average compensation in excess of \$6,600 multiplied by years of credited service in excess of 20 years. Except for police and firefighters, the benefit was actuarially reduced for each year payment commences prior to age 58.

Notes to Basic Financial Statements
June 30, 2021

For Act No. 447-1951, Mayors with at least 8 years of credited service as a Mayor, the accrued benefit was not to be less than 5% of highest compensation, as defined, as a Mayor for each year of credited service as a Mayor up to 10 years, plus 1.5% of highest compensation as Mayor for each year of non-Mayoral credited service up to 20 years, plus 2.0% of highest compensation as Mayor for each year of non-Mayoral credited service in excess of 20 years. Non-Mayoral credited service included service earned as a Mayor in excess of 10 years. Maximum benefit was 90% of highest compensation as a Mayor.

(b) Accrued Benefit as of June 30, 2013, for Act No. 1-1990 Members: The accrued benefit as of June 30, 2013, is determined based on the average compensation for Act No. 1-1990 members, the years of credited service, and the attained age of the member all as of June 30, 2013. For Act No. 1-1990 Mayors, the highest compensation as a Mayor was determined as of June 30, 2013.

If the Act No. 1-1990 member is a police officer or firefighter member that had at least 30 years of credited service as of June 30, 2013, the accrued benefit equaled 65% of average compensation if the member was under age 55 as of June 30, 2013, or 75% of average compensation if the member was at least age 55 as of June 30, 2013.

For all other Act No. 1-1990 members, the accrued benefit equaled 1.5% of average compensation multiplied by years of credited service. The benefit was actuarially reduced for each year payment commences prior to age 65.

For Act No. 1-1990 Mayors with at least 8 years of credited service as a Mayor, the accrued benefit was not to be less than 5% of highest compensation as a Mayor for each year of credited service as a Mayor up to 10 years, plus 1.5% of highest compensation as Mayor for each year of non-Mayoral credited service up to 20 years, plus 2.0% of highest compensation as Mayor for each year of non-Mayoral credited service in excess of 20 years. Non-Mayoral credited service included service earned as a Mayor in excess of 10 years. Maximum benefit is 90% of highest compensation as a Mayor.

#### (iii) Compulsory Retirement

All Act No. 447-1951 and Act No. 1-1990 Public Officers in High-Risk Positions were required to retire upon attainment of age 58 and 30 years of credited service. A two-year- extension may be requested by the member from the Superintendent of the PRPOB, the Chief of the Firefighter Corps, or supervising authority as applicable.

# (iv) Termination Benefits

#### (a) Lump Sum Withdrawal

*Eligibility:* A Member was eligible upon termination of service prior to 5 years of service or if the balance in the hybrid contribution account is \$10,000 or less.

Benefit: The benefit equaled a lump sum payment of the balance in the hybrid contribution account as of the date of the permanent separation of service.

# (b) Deferred Retirement

Eligibility: A Member was eligible upon termination of service with 5 or more years of service (10 years of credited service for Act No. 447-1951 and Act No. 1-1990 members) prior to the applicable retirement eligibility, provided the member had not taken a lump sum withdrawal of the accumulated contributions from the hybrid contribution account.

Notes to Basic Financial Statements

June 30, 2021

Benefit: An annuity payable for the lifetime of the member commencing at the applicable retirement eligibility age equal to the annuitized value of the balance in the hybrid contribution account at the time of retirement, plus, for Act No. 447-1951 and Act No. 1-1990 members, the accrued benefit determined as of June 30, 2013.

# (v) Death Benefits

(a) Pre-retirement Death Benefit

Eligibility: Any current nonretired member was eligible.

Benefit: A refund of the hybrid contribution account, plus the accumulated contributions for Act No. 447-1951 and Act No. 1-1990 members.

(b) High Risk Death Benefit under Act No. 127-1958

*Eligibility:* Police, firefighters, and other employees in specified high-risk positions who die in the line of work due to reasons specified in Act No. 127-1958, as amended.

Spouse's Benefit: 50% of the participant's compensation at date of death, payable as an annuity until death or remarriage.

Children's Benefit: 50% of the participant's compensation at date of death, payable as an annuity, and allocated pro rata among eligible children. The annuity was payable for life for a disabled child, until age 18 for a nondisabled child not pursuing studies, and until age 25 for a nondisabled child who is pursuing studies.

Benefit if No Spouse or Children: The parents of the member should each receive 50% of the participant's compensation at date of death, payable as an annuity for life.

Post death Increases: Effective July 1, 1996, and subsequently every three-years, the above death benefits are increased by 3% provided that the beneficiary(ies) had been receiving payments for at least three-years.

The cost of these benefits was paid by the Commonwealth.

(c) Postretirement Death Benefit for Members Who Retired prior to July 1, 2013

Eligibility: Any retiree or disabled member receiving a monthly benefit who had not elected a reversionary annuity and whose benefits commenced prior to July 1, 2013.

Benefit: The benefit is as follows (Act No. 105, as amended by Act No. 4):

- i. For those married or with dependent children at the time of death, the annual income to a widow, or widower or dependent children is equal to 60% (50% if in the Coordination Plan 30%, prior to January 1, 2004) of the retirement benefit payable for life for a surviving spouse and/or disabled children and payable until age 18 (age 25 if pursuing studies) for nondisabled children. If in the Coordination Plan, the benefit to the surviving spouse does not begin until the spouse's attainment of age 60 and the surviving spouse must have been married to the member for at least 10 years to be eligible for this benefit. The increase in the percentage from 30% to 50% if in the Coordination Plan is paid by the Commonwealth for former government employees or by the public enterprise or municipality for their former employees. See Act No. 105 of 1969, as amended by Act No. 158 of 2003.
- ii. The benefit, when there is no relation as stated above, is equal to the remaining balance of accumulated contributions at the time of retirement after the deduction of lifetime

Notes to Basic Financial Statements

June 30, 2021

annual income paid and is payable to a beneficiary or to the Member's estate. In no case may the benefit be less than \$1,000. Either the Commonwealth for former government employees or the public enterprise or municipality for their former employees pays the difference, up to \$250, between (1) the accumulated contributions less the lifetime annual income paid and (2) \$1,000. ERS pays for the rest. See Article 2-113 of Act No. 447-1951, as amended by Act No. 524-2004.

(d) Postretirement Death Benefit for Members Who Retired after June 30, 2013

Eligibility: Any retiree or disabled member who began receiving a monthly benefit after June 30, 2013.

Benefit: If the member elected at the time of retirement to transfer a portion of the annuity to a beneficiary by selecting an actuarially equivalent optional form of payment, the applicable survivor benefit.

For all members, the excess, if any, of the hybrid contribution account, plus the accumulated contributions for Act No. 447-1951 and Act No. 1-1990 members, at the time of retirement over the total annuity payments paid to the member and any beneficiary per the terms of the optional form of payment must be payable to a beneficiary or the member's estate.

(e) Beneficiaries receiving occupational death benefits as of June 30, 2013, continue to be eligible to receive such benefits.

#### (vi) Disability Benefits

(a) Disability

Eligibility: All members are eligible upon the occurrence of disability.

Benefit: The balance of the hybrid contribution account payable as lump sum distribution, an immediate annuity, or a deferred annuity at the election of the participant. Act No. 447-1951 and Act No. 1-1990 members remain eligible to receive the accrued benefit as of June 30, 2013, commencing at the applicable retirement eligibility age.

(b) High Risk Disability under Act No. 127-1958

*Eligibility:* Police, firefighters, and other employees in specified high-risk positions who are disabled in the line of work due to reasons specified in Act No. 127-1958 (as amended).

Benefit: 80% (100% for Act No. 447-1951 members) of compensation as of date of disability, payable as an annuity. If the member died while still disabled, this annuity benefit continued to his beneficiaries. Beneficiaries include the surviving spouse and/or disabled children (for life), nondisabled children until age 18 (age 25 if pursuing studies), and the parents if no other beneficiaries. Effective July 1, 1996, and subsequently every three-years, the disability benefit was increased by 3% provided that the member (or beneficiary) had been receiving payments for at least three-years (Act No. 127-1958, as amended). The cost of these benefits was paid by the Commonwealth.

(c) Members who qualified for occupational or nonoccupational disability benefits as of June 30, 2013, continue to be eligible to receive such benefits.

Notes to Basic Financial Statements

June 30, 2021

#### (vii) Special Benefits

#### (a) Minimum Benefits

- i. Past Ad hoc Increases: The Legislature, from time to time, increased pensions for certain retirees as described in Act No. 124-1973 and Act No. 23-1983.
- ii. Minimum Benefit for Members Who Retired before July 1, 2013 (Act No. 156-2003, Act No. 35-2007, and Act No. 3-2013): The minimum monthly lifetime income for members who retired or become disabled before July 1, 2013, is \$500 per month effective July 1, 2013 (\$400 per month effective July 1, 2007, and \$300 per month up to June 30, 2007).
- iii. Coordination Plan Minimum Benefit: A minimum monthly benefit was payable upon attainment of SSRA such that the benefit, when added to the Social Security Benefit, was not less than the benefit payable prior to SSRA.
- (b) Cost of Living Adjustments (COLA) to Pension Benefits: The Legislature, from time to time, increased pensions by 3% for retired and disabled members. Beneficiaries were not entitled to COLAs granted after the retiree's death. The first increase was granted by Act No. 10-1992. Subsequent 3% increases have been granted every third year since 1992, with the latest 3% increase established on April 24, 2007, and effective July 1, 2007 (retroactive to January 1, 2007) for retired and disabled members that were receiving a monthly benefit on or before January 1, 2004 (Act No. 35-2007). In addition, effective July 1, 2008, any retired or disabled member that was receiving a monthly annuity on or before January 1, 2004, less than \$1,250 per month received an increase of up to 3% without exceeding the limit of \$1,250 per month (Act No. 35-2007).

Under the Commonwealth Plan of Adjustment, all COLAs have been eliminated from and after the Effective Date (i.e., on or after March 15, 2022). For further information on the Commonwealth Plan of Adjustment's impact on pension benefits, refer to the final version of the Commonwealth Plan of Adjustment, which is available at https://cases.ra.kroll.com/puertorico/Home-DocketInfo.

#### (c) Special "Bonus" Benefits

- (i) Christmas Bonus (Act No. 144-2005, as Amended by Act No. 3-2013): An annual bonus of \$200 for each retiree, beneficiary, and disabled member has historically been paid in December provided the member retired prior to July 1, 2013.
- (ii) Medication Bonus (Act No. 155-2003, as Amended by Act No. 3-2013): An annual bonus of \$100 for each retiree, beneficiary, and disabled member to cover health costs paid in July provided the member retired prior to July 1, 2013. Evidence of coverage is not required. The amount is prorated if there are multiple beneficiaries.

Before July 1, 2017, the Commonwealth made contributions to the ERS for the special benefits granted by special laws. The funding of the special benefits was provided to the ERS through legislative appropriations each January 1 and July 1. Special benefits to eligible Act 447-1951 participants are being paid by each employer as they become due since July 1, 2017.

# (viii) Early Retirement Programs

On July 2, 2010, the Commonwealth enacted Act No. 70 establishing a program that provides benefits for early retirement or economic incentives for voluntary employment termination to eligible employees, as defined. Act No. 70-2010 also established that early retirement benefits will be provided to eligible employees that have completed between 15 and 29 years of creditable services

Notes to Basic Financial Statements
June 30, 2021

and will consist of monthly benefits ranging from 37.5% to 50% of each employees' monthly salary. Benefits under this program will be paid by the General Fund of the Commonwealth (the General Fund) and by the public corporations, covering their respective employees until the plan member reaches the later of age 55 for members under Act No. 447-1951 or age 65 for members under Act No. 1-1990, or the date the plan member would have completed 30 years of service had the member continued employment. In addition, the public corporations will also be required to continue making the required employee and employer contributions to ERS. The General Fund will be required to continue making its required employer contributions. ERS will be responsible for benefit payments afterward.

On December 8, 2015, the Commonwealth enacted the Voluntary Early Retirement Law, Act No. 211 of 2015 (Act No. 211-2015), establishing a voluntary program to provide pre-retirement benefits to eligible employees, as defined. Act 106-2017 repealed Act No. 211-2015, while creating an incentives, opportunities, and retraining program for public workers.

#### (b) JRS

Plan Description – JRS was a pension trust fund created by the Legislature under Act No 12-1954, as amended, to provide pension and other benefits to retirees judges of the Judiciary Branch of the Commonwealth of Puerto Rico. During this time, the Trust administered a single-employer defined-benefit pension plan and a hybrid defined contribution plan for its participants.

JRS consisted of two benefit structures pursuant to Act No. 12-1954, as amended by Act No. 162-2013. Benefit provisions vary depending on member's date of hire as follows:

- Judges hired on or before June 30, 2014, with certain distinctions for judges hired December 24, 2013, to June 30, 2014 (the defined benefit plan).
- Judges hired July 1, 2014, or later (contributory, hybrid program).

All judges of the Judiciary Branch of the Commonwealth are members of JRS. Members include all persons holding a position as Judge of the Puerto Rico Supreme Court, Judge of the Court of Appeals, Superior and Municipal Judges of the Court of First Instance in the Commonwealth.

The benefits provided to members of JRS are statutorily established by the Commonwealth and may be amended only by the Legislature with the Governor's approval.

The following summary of the JRS's pension plan provisions is intended to describe the essential features of the plan before the enactment of Act 106-2017. Please note that all eligibility requirements and benefit amounts shall be determined in strict accordance with applicable law and regulations, which were not changed or amended with the enactment of Act 106-2017. In addition, the Commonwealth Plan of Adjustment freezes pension benefits and eliminate all COLAs from and after of the Effective Date in accordance with the terms and provisions of the Commonwealth Plan of Adjustment. For further information on the Commonwealth Plan of Adjustment's impact on pension benefits, refer to the final Commonwealth Plan Adjustment, is of the of which available https://cases.primeclerk.com/puertorico/Home-DocketInfo.

# Pension Plan Provisions Applicable to Judges Hired on or before June 30, 2014 (Pre-Act No. 162-2013 Members)

(1) Service Retirement Annuity Benefits

An annuity payable for the lifetime of the member equal to the applicable benefit detailed below.

Notes to Basic Financial Statements
June 30, 2021

#### (a) Normal Retirement

Basic Eligibility: Age 60 with 10 years of credited service.

*Basic Benefit:* 25% of highest salary, as defined, plus 5% of highest salary, as defined, for each year of credited service in excess of 10 years, subject to a maximum of 75% of highest salary if hired before December 24, 2013, and 60% of highest salary if hired between December 24, 2013, and June 30, 2014.

Eligibility for Judges who serve without a Fixed Tenure: 10 years of credited service. This enhanced eligibility is not available to judges who are appointed after June 28, 2007, to an unlimited term.

Benefit for Judges who serve without a Fixed Tenure: 25% of the salary corresponding to the office during the retirement period, plus 5% of such salary for each year of credited service in excess of 10 years, subject to a maximum of 100% of such salary. If the judge has served in a position without a fixed tenure for a total of at least 8 years, the 25% increases to 50% in the preceding formula. This enhanced benefit is not available to judges who are appointed after June 28, 2007, to an unlimited term.

Optional Eligibility: Age and credited service as shown in the table below, provided at least 8 years of credited service were earned in office as a judge.

Years of credited services
30
20
21
22
23
24
25
26
27

Optional Benefit: 75% of highest salary if hired before December 24, 2013, and 60% of highest salary if hired between December 24, 2013, and June 30, 2014.

Enhanced Eligibility: Any judge who has served without a fixed tenure for at least 3 years and has at least 25 years of credited service. This enhanced benefit is not available to judges who are appointed after June 28, 2007, to an unlimited term.

Enhanced Benefit: 75% of the salary earned at the time of retirement.

Compulsory Retirement: All judges must retire by age 70. If the judge has less than 10 years of credited service, the judge can elect a refund of accumulated contributions, or a proportional part of the basic benefit based on completed years and months of credited service.

# (b) Early Retirement

Basic Eligibility: 20 years of credited service before age 60.

# Notes to Basic Financial Statements June 30, 2021

*Basic Benefit:* The basic benefit payable under Normal Retirement, reduced on an actuarial equivalent basis for each month that early retirement date precedes age 60. However, no actuarial reduction is applied for judges who serve without a fixed tenure.

Optional Eligibility: 20 years of credited service, provided at least 8 years of credited service were earned in office as a judge.

Optional Benefit: 75% of highest salary if hired before December 24, 2013, and 60% of highest salary if hired between December 24, 2013, and June 30, 2014, reduced on an actuarial equivalent basis for each month that early retirement date precedes the age specified in the table under Optional Eligibility under Normal Retirement for the applicable years of credited service.

#### (2) Termination Benefits

#### (a) Lump Sum Withdrawal

Eligibility: A member is eligible upon termination of service.

Benefit: The benefit equals a refund of accumulated contributions.

#### (b) Deferred Retirement

*Eligibility:* A member is eligible upon termination of service prior to age 60 and after 10 years of credited service, provided the member has not taken a lump sum withdrawal.

Benefit: The benefit, commencing at age 60, is equal to the benefit payable upon Normal Retirement.

#### (3) Death Benefits

#### (a) Occupational Death Benefit

*Eligibility*: The beneficiaries of any active participant who dies from an employment related cause under the Workmen's Accident Compensation Act.

Spouse's Benefit: 50% of the participant's salary at date of death, payable as an annuity until death or remarriage.

Children's Benefit: \$10 (\$20 if full orphan) for each child payable monthly until child reaches age 18 or completion of studies, if later. The maximum family benefit is 75% of the participant's salary at date of death.

Benefit if No Spouse or Children: Refund of accumulated contributions, plus an amount equal to one year of compensation, as defined, in effect at the time of death.

#### (b) Pre-retirement Death Benefit

*Eligibility:* Any current non-retired member is eligible, provided they are not eligible for the Occupational Death Benefit.

#### Benefit:

- (i) While in active service, the benefit equals a refund of accumulated contributions; plus, an amount equal to one year of compensation in effect at the time of death.
- (ii) While not in active service, the benefit equals a refund of accumulated contributions.

#### (c) Special Pre-retirement Death Benefit

Eligibility: An active participant who was eligible to retire at the date of death with a surviving spouse or dependent children.

# Notes to Basic Financial Statements June 30, 2021

Benefit: The post-retirement death benefits described below assuming the active participant retired the day before the date of death.

#### (d) Post-retirement Death Benefit

Eligibility: Any retiree or disabled member receiving a monthly benefit.

#### Benefit:

- (i) For those married or with dependent children at the time of death, an annual income equal to 60% of the retirement benefit at time of death, payable for life for a surviving spouse and/or disabled children, and payable until age 18 or completion of studies, if later, for non-disabled children.
- (ii) The benefit, when there is no relation as stated above, is equal to the remaining balance of accumulated contributions at the time of retirement after the deduction of lifetime annual income paid and is payable to a beneficiary or to the Member's estate. In no case may the benefit be less than \$1,000.

# (4) Disability Benefits

#### (a) Non-occupational Disability

*Eligibility*: All members are eligible for non-occupational disability upon 10 years of credited service and the occurrence of disability.

Benefit: 30% of average compensation, plus 1% of average compensation for each year of credited service in excess of 10 years, payable as an annuity; subject to a maximum of 50% of average compensation.

#### (b) Occupational Disability

*Eligibility*: All members disabled while in the course and as a consequence of their work, as certified by two physicians appointed by the Plan Administrator, and provided the member is receiving compensation from the Workmen's Accident Compensation Act.

Benefit: 50% of salary at date of disability, payable as an annuity, reduced by any payments received from the State Insurance Fund Corporation under the Workmen's Accident Compensation Act.

#### (5) Special Benefits

(a) Cost-of-Living Adjustments (COLA) to Pension Benefits: Effective January 1, 2001, commencing January 1, 2002, and subsequently every three years thereafter, the annual benefit is increased by 3% for retirees and disabled members provided that the member had been receiving payments for at least three years.

These COLAs are paid by the Commonwealth. In addition, an ad hoc 3% COLA was granted effective January 1, 1999, and is paid by JRS. Under the Commonwealth Plan of Adjustment, these COLAs were eliminated from and after the Effective Date. For further information on the Commonwealth Plan of Adjustment's impact on pension benefits, refer to the final version of the Commonwealth Plan of Adjustment, which is available at https://cases.primeclerk.com/puertorico/Home-DocketInfo.

#### (b) Special "Bonus" Benefits

(i) Christmas Bonus (Act No. 144-2005): An annual bonus of \$600 for each retiree, beneficiary, and disabled member paid in December provided the judge was hired before December 24, 2013.

Notes to Basic Financial Statements
June 30, 2021

- (ii) Summer Bonus (Act No. 37-2001): An annual bonus of \$100 for each retiree, beneficiary, and disabled member paid in July provided the judge was hired before December 24, 2013.
- (iii) *Medication Bonus (Act No. 155-2003):* An annual bonus of \$100 for each retiree, beneficiary, and disabled member to cover health costs paid in July provided the judge was hired before December 24, 2013. Evidence of coverage is not required. The amount is prorated if there are multiple beneficiaries.

Judges hired on December 24, 2013, and thereafter are not eligible for these special "bonus" benefits.

Before July 1, 2017, the Commonwealth made contributions to the JRS for the special benefits granted by special laws. The funding of the special benefits was provided to the JRS through legislative appropriations each January 1 and July 1. Special benefits to eligible Act 12-1954 participants are being paid by the Commonwealth as they become due since July 1, 2017.

# Pension Plan Provisions Applicable to Judges Hired on or after July 1, 2014 (Act No. 162-2013 Members)

Prior to August 23, 2017, members hired on or after July 1, 2014, were covered by a contributory, hybrid plan with defined benefit and defined contribution components as follows:

(1) Service Retirement Annuity Benefits

An annuity payable for the lifetime of the member equal to the applicable benefit detailed below.

(a) Normal Retirement

Eligibility: Age 65 with 12 years of credited service.

*Basic Benefit*: 1.5% of average compensation, as defined, for each year of credited service, plus the annualized value of the balance in the hybrid program contribution account at the time of retirement. The benefit is payable for the member's lifetime.

Compulsory Retirement: All judges must retire by age 70. If the judge has less than 12 years of credited service, the judge will receive a refund of the hybrid program contribution account.

(b) Early Retirement

Basic Eligibility: Age 55 with 12 years of credited service before age 65.

Basic Benefit: 1.5% of average compensation, as defined, for each year of credited service, reduced by 1/180 for each for the first 60 months and by 1/360 for each of the next 60 months by which the early retirement date precedes age 65, plus the annualized value of the balance in the hybrid program contribution account at time of retirement.

# (2) Termination Benefits

(a) Lump Sum Withdrawal

*Eligibility*: A member is eligible upon termination of service with less than 12 years of credited service. *Benefit:* The benefit equals a refund of the hybrid program contribution account.

(b) Deferred Retirement

*Eligibility:* A member is eligible upon termination of service prior to age 65 and after 12 years of credited service, provided the member has not taken a lump sum withdrawal.

# Notes to Basic Financial Statements June 30, 2021

Benefit: The benefit, commencing at age 65, is equal to the benefit payable upon Normal Retirement. The benefit may commence as early as age 55, subject to the reductions described under early retirement.

# (3) Death Benefits

#### (a) Pre-retirement Death Benefit

Eligibility: Any current non-retired member is eligible.

Benefit: The benefit equals a refund of the hybrid program contribution account.

#### (b) Post-retirement Death Benefit

Eligibility: Any retiree or disabled member.

Benefit: If a member elected at the time of retirement to transfer a portion of the annuity to a beneficiary by selecting an actuarially equivalent optional form of payment, the applicable survivor benefits.

For all members, the excess, if any, of the hybrid program contribution account at the time of retirement over the total hybrid program annuity payments paid to the member and any beneficiary per the terms of the optional form of payment is payable to a beneficiary or the member's estate.

#### (4) Disability Benefits

*Eligibility*: All members are eligible upon 5 years of credited service and the occurrence of disability prior to age 65.

Benefit: 1.5% of average compensation, as defined, for each year of credited service plus the annuitized value of the balance in the hybrid program contribution account at the time of disability, payable as an annuity; subject to a maximum of 33% of average compensation, as defined.

#### (5) Special Benefits

(a) Cost-of-Living Adjustments (COLA) to Pension Benefits

Commencing on January 1, 2017, and subsequently every three years thereafter, the annual benefit is increased by 3% for retirees and disabled members provided that the member had been receiving payments for at least three years.

These COLAs are paid by the Commonwealth. Under the Commonwealth Plan of Adjustment, these COLAs were eliminated from and after the Effective Date. For further information on the Commonwealth Plan of Adjustment's impact on pension benefits, refer to the final version of the Commonwealth Plan of Adjustment, which is available at https://cases.primeclerk.com/puertorico/Home-DocketInfo.

# (c) TRS

*Plan Description* – TRS administered two benefit structures pursuant to Act No. 160-2013 (which amended Act 91-2004), as modified by the April 11, 2014, decision of the Puerto Rico Supreme Court. Benefit provisions vary depending on a member's date of hire as follows:

- Members hired on or before July 31, 2014, with certain distinctions for members who retired August 1, 2014, or later (the Defined Benefits Plan).
- Members hired August 1, 2014, or later (the Contributory Hybrid Program).

Notes to Basic Financial Statements
June 30, 2021

All active teachers of the Department of Education and the employees of TRS became plan members of TRS at their date of employment. Licensed teachers working in private schools or other educational organizations had the option to become members of TRS so long as the required employer and employee contributions were satisfied.

The benefits provided to members of TRS were statutorily established by the Commonwealth and could be amended only through legislation.

The following of the TRS's pension plan provisions is intended to describe the essential features of the plan before the enactment of Act 106-2017. Please note that all eligibility requirements and benefit amounts shall be determined in strict accordance with applicable law and regulations, which were not changed or amended with the enactment of Act 106-2017.

As part of the plan description information, the most important aspects of Act No. 160-2013, as modified by the April 11, 2014 decision of the Puerto Rico Supreme Court, are as follows: (i) active participants as of July 31, 2014 continued to participate in the Defined Benefit Program; (ii) starting August 1, 2014, the Defined Benefit Program was closed to future participants, who enrolled and contributed to the Contributory Hybrid Program; (iii) the retirement age for new employees hired on or after August 1, 2014 was increased to age 62; (iv) the employee contributions for new employees hired on or after August 1, 2014 was increased to 10% from August 1, 2014 to June 30, 2017, 13.12% from July 1, 2017 to June 30, 2020, and 14.02% from July 2020 and thereafter; (v) Special benefits payable to active participants that retired on or before July 31, 2014 was reduced, and (vi) special benefits postemployment were eliminated for future retirees.

In addition, the Commonwealth Plan of Adjustment implemented a pension benefit freeze as of the Effective Date for any additional pension benefits for service on or after May 4, 2017 (excluding teachers hired on or after August 1, 2014, who will not be subject to any freeze or benefit reduction) in accordance with the terms and provisions of the Commonwealth Plan of Adjustment. For further information on the Commonwealth Plan of Adjustment's impact on pension benefits, refer to the final version of the Commonwealth Plan of Adjustment, which is available at https://cases.primeclerk.com/puertorico/Home-DocketInfo.

#### **Defined Benefit Pension Program**

Effective July 1, 2017, TRS implemented Act 106-2017, under which the Commonwealth's General Fund makes direct pension payments to the pensioners and then gets reimbursed for those payments by the applicable employers. As of July 1, 2017, the TRS stopped making pension payments to retirees. Since July 1, 2017, the TRS continues to help manage the administrative matters of the pension benefits that are being paid by the Commonwealth. The aforementioned benefits under the Defined Benefit Program and Contributory Hybrid Program had been paid by the TRS until June 30, 2017. The following section describes the Defined Benefit Program that continues in effect after the implementation of Act 106-2017 for certain beneficiaries who have not opted into the New Defined Contribution Plan.

The members of the TRS hired on or before July 31, 2014, are eligible for the benefits described below under the Defined Benefit Program:

## (1) Retirement Annuity

Plan members are eligible for monthly benefit payments determined by the application of stipulated benefit ratios to the member's average compensation. Average compensation is computed based on the highest 36 months of compensation recognized by TRS. The monthly annuity for which a member is eligible is limited to a minimum of \$400 per month and a maximum of 75% of the average compensation.

Notes to Basic Financial Statements

June 30, 2021

Members are eligible for retirement annuity benefits upon complying with the following:

	Years of creditable	Retirement annuity
Age	services	compensation
55	30 or more	75% of average compensation
50	30 or more	75% of average compensation(1)
Under 50	30 or more	65% of average compensation
50	At least 25, but less than 30	1.8% of average compensation times years of service
47, but less than 50	At least 25, but less than 30	95% of 1.8% of average compensation times years of service
60 or more	At least 10, but less than 25	1.8% of average compensation times years of service

<sup>(1)</sup> Refer to subsection (g) under Early Retirement Program.

# (2) Deferred Retirement Annuity

A participating employee who terminated service before age 60, after having accumulated a minimum of 10 years of creditable service, qualified for a deferred retirement annuity payable beginning at age 60. A participating employee who completed 25 or more years of creditable service and is under the age of 47 at termination qualified for a deferred retirement annuity payable beginning at age 47. The vested rights described above were provided if his or her contributions to TRS are left within TRS until the attainment of the respective retirement age.

#### (3) Occupational Disability Annuity

A participating employee, who as a direct result of the performance of his or her occupation became disabled, was eligible for an annuity of 1.8% of average compensation based on the highest 60 months or the number of months of creditable service, if less than 5 years, recognized by TRS, times years of creditable service, but not less than \$400 per month.

# (4) Nonoccupational Disability Annuity

A participating employee disabled for causes not related to his or her occupation, and with at least five years of credited service, is eligible for an annuity of 1.8% of average compensation based on the highest 60 months recognized by the TRS, times years of service; but not less than \$400 per month.

#### (5) Death Benefits

Pre-retirement – The beneficiaries receive the member contributions made plus 2% interest accumulated as of the date of death (after reducing debts with TRS). Additionally, for beneficiaries of members who died on or before July 31, 2014, they will receive an amount equal to the annual compensation of the member at the time of death.

Post-retirement – For members who retire on or before July 31, 2014: The surviving spouse receives 50% of the member's pension and the other 50% is shared among the members' children (if any) and only if such children are under 22 years of age or disabled (until disability ceases). If there is no surviving spouse or qualifying children, the beneficiaries receive the excess, if any, of the accumulated contributions at the time of retirement over the total annuity benefits received before death. The benefit includes the full pension for the month in which the pensioner died plus an additional fifteen-day pay

Notes to Basic Financial Statements
June 30, 2021

period payable to the member's eligible beneficiaries, but in no case, may the benefit be less than \$1,000 per month (prior to discounting any debts with TRS).

Post-retirement – For members who retire on or after August 1, 2014: If the member elected at the time of retirement to transfer a portion of the annuity to a beneficiary by selecting an actuarially equivalent option form of payment, the applicable survivor benefit will be granted. Otherwise, the excess, if any, of the accumulated contributions at the time of retirement over the total annuity benefits received before death is payable to the beneficiaries or to the member's estate.

# (6) Refunds

A participating employee who ceases his or her employment with the Commonwealth on or before July 31, 2014, without the right to a retirement annuity has the right to a refund of the employee contributions paid to TRS, plus any interest earned thereon.

# (7) Early Retirement Program

On January 27, 2000, Act No. 44 was approved, which provided that effective March 9, 2000, members were eligible for early retirement upon attaining the age of 50 and 28 years of service in the first year of implementation and age 50 and 25 years of service in subsequent years. Those who selected early retirement under these conditions receive monthly benefits equal to 75% of their average compensation, which was computed based on the highest 36 months of compensation recognized by TRS. Effective July 31, 2001, the option for early retirement was closed. On January 27, 2001, Act No. 45 was approved, that established 50 years as the minimum age requirement to obtain a pension benefit equal to 75% of average compensation with 30 years of service. In these cases, the retiree pays the participating employee contribution until attaining 55 years of age. Act No. 160-2013 imposed the same obligation on the employer.

#### Special Benefits (previous Act 106-2017)

The following section represents the special benefits program that TRS administered prior to July 1, 2017.

Act No. 160-2013 provides for a reduction in the special laws for pensioners as of July 31, 2014, and the elimination of special laws for future pensioners who retire on or after August 1, 2014. Special benefits include the following:

#### (1) Christmas Bonus

An annual bonus of \$600 for each retiree and disabled member paid each December. TRS paid \$150 per retiree and disabled member and the remaining bonus was paid by the Commonwealth. After August 1, 2014, for active participants that were retired on or before July 31, 2014, the bonus was \$200 and paid by the Commonwealth.

#### (2) Medication Bonus

An annual bonus of \$100 for each retiree, beneficiary, and disabled member paid each July to cover health costs; evidence of coverage was not required. This benefit was paid by the Commonwealth. Act No. 160-2013 kept this benefit for active participants that were retired on or before July 31, 2014.

#### (3) Death Benefit

Act No. 272 of March 29, 2004, increased the death benefit from \$500 to \$1,000. This \$500 increase was paid by the Commonwealth. As per Act No. 160-2013, this benefit only applied to pensioners as of July 31, 2014, that eventually died.

Notes to Basic Financial Statements
June 30, 2021

Before July 1, 2017, the Commonwealth made contributions to the TRS for the special benefits granted by special laws. The funding of the special benefits was provided to the TRS through legislative appropriations each January 1 and July 1. Special benefits to eligible Act 91-2004 participants are being paid by the Commonwealth as they become due since July 1, 2017.

# (d) New Defined Contribution Plan

The Commonwealth, through Act No. 106-2017, created a "New Defined Contribution Plan" that consisted of a trust fund, not subject to the provisions of Act No. 219-2012, known as "*The Trusts Act*", that will maintain an individual account for each participant of the Retirement Systems that becomes a participant of the plan.

The following employees will participate in the New Defined Contribution Plan:

- All active participants of the Retirement Systems as of July 1, 2017; except for members of TRS and JRS that will keep vesting benefits under the provisions of Act No. 91-2004, as amended and Act No. 12-1954, as amended.
- New hires entering the public service workforce after July,1 2017
- Any business or public corporation with employees not participating in the Retirement Systems
  as of July 1, 2017, can, through an approved resolution by its board of directors or governing
  body, join the New Defined Contribution Plan. The Retirement Systems Board is responsible of
  establishing the eligibility requirements and procedures to be followed to join the New Defined
  Contribution Plan.

Enrollment in the New Defined Contribution Plan is optional for the Governor, secretaries and chiefs of agencies and public corporations; assistants and advisors of the Governor; members of commissions and boards appointed by the Governor; members of the Legislature; and employees and officials of the Legislature, the Office of Legislative Services, the Superintendence of the Capitol Building and the Office of the Comptroller of Puerto Rico. Also, enrollment will be optional for employees of departments, divisions, bureaus, offices, dependencies, public corporations, and instrumentalities of the Commonwealth of Puerto Rico working and living outside the territorial limits of Puerto Rico.

#### (i) Contributions

Contributions by members consists, as a minimum, of an 8.5% of their compensation directly deposited by the DOT in the individual member accounts under the New Defined Contribution Plan created pursuant to Act No. 106-2017. Also, as of that date, System's participants shall make no individual contributions or payments to the accumulated pension benefits payment account or additional contributions to ERS. However, Act 71-2019 states that in the case of members of the Puerto Rico Police Bureau, the mandatory contribution is 2.3% of their compensation. In the case of those members of the Puerto Rico Police Bureau, which have less than 10 years to qualify for retirement as established by Act No. 447-1951, the reduction in the percentage of contribution from the 8.5% level will apply voluntarily.

## (e) Total Pension Liability

The Commonwealth's total pension liability as of June 30, 2021, was measured as of June 30, 2020, and was determined by an actuarial valuation as of July 1, 2019, that was updated to roll forward the total pension liability to June 30, 2020, assuming no gains or losses.

Notes to Basic Financial Statements

June 30, 2021

#### (i) Actuarial Methods and Assumptions

The total pension liabilities in the June 30, 2020, actuarial valuations were determined using the following actuarial methods and assumptions, applied to all periods included in the measurement:

	ERS	JRS	TRS
Actuarial cost method Actuarial assumptions:	Entry age normal	Entry age normal	Entry age normal
Inflation Projected salary increases	Not applicable	Not applicable	Not applicable
per annum	3.0% per annum. No compensation increases are assumed until July 1, 2021 as a result of Act No. 3-2017, four-year extension of Act No. 66-2014, and the current general economy	3.0% per annum. No compensation increases are assumed until July 1, 2021 as a result of Act No. 3-2017, four-year extension of Act No. 66-2014, and the current general economy	2.5% per annum general wage inflation plus service-based merit increases. No compensation increases are assumed until July 1, 2021 as a result of Act No. 66-2014 and the current general economy.
Cost-of-living adjustments	None assumed.	None assumed.	None assumed.

The mortality tables used in the June 30, 2020; actuarial valuations were as follows:

 Pre-Retirement Mortality: For ERS general employees not covered under Act No. 127-1958, the PubG-2010 employee rates, adjusted by 100% for males and 110% for females, projected using MP-2020 on a generational basis. For ERS members covered under Act No. 127-1958, PubS-2010 employees rates for males and females, projected using MP-2020 on a generational basis. As generational tables, they reflect mortality improvements both before and after the measurement date.

For TRS members, the Pub G2010(A) employee rates, adjusted by 104% and 90% for males and females, projected using MP-2020 on a generational basis. As generational tables, they reflect mortality improvements both before and after the measurement date.

For JRS members, PubG-2010(A) employee rates, projected using MP-2020 on a generational basis. As generational tables, they reflect mortality improvements both before and after the measurement date.

For ERS, 100% of deaths while in active service are assumed to be occupational only for members covered under Act No. 127-1958. For JRS, among deaths while in active service, 50% are assumed to be occupational and 50% are assumed to be nonoccupational.

Post-Retirement Healthy Mortality: For ERS, the PubG-2010 healthy retiree rates, adjusted by 100% for males and 110% for females, projected using MP-2020 on a generational basis. As a generational table, it reflects mortality improvements both before and after the measurement date.

For TRS, the PubG-2010(A) healthy retiree rates, adjusted by 104% and 90% for males and females, projected using MP-2020 on a generational basis. As a generational table, it reflects mortality improvements both before and after the measurement date.

For JRS, the PubG-2010(A) healthy rates, adjusted by 100% for males and 90% for females, projected using MP-2020 on a generational basis. As a generational table, it reflects mortality improvements both before and after the measurement date.

Post-Retirement Disabled Mortality: For ERS, the PubG-2010 disable retiree rates, adjusted by 80% for males and 100% for females, projected using MP-2020 on a generational basis. As a generational table, it reflects mortality improvements before and after the measurement date.

Notes to Basic Financial Statements
June 30, 2021

For TRS, the PubG2010 disable retiree rates, setback 5 years, projected using MP-2020 on a generational basis. As a generational table, it reflects mortality improvements both before and after the measurement date. Based on a study of plan's experience from 2013 to 2018 and updated expectations regarding future mortality improvements.

For JRS, the pubG-2010 disable retiree rates, set back 5 years, projected using MP-2020 on a generational basis. As a generational table, it reflects mortality improvements before and after the measurement date.

#### (ii) Discount Rate

The discount rate for June 30, 2020, was 2.21%. This represents the municipal bond return rate as chosen by the Commonwealth. The source is the Bond Buyer GO 20-Bond Municipal Bond Index, which includes tax-exempt general obligation municipal bonds with an average rating of AA/Aa or higher.

#### (iii) Changes in Total Pension Liability

Changes in the Commonwealth's total pension liability of ERS, TRS, and JRS, as of June 30, 2021 (using a June 30, 2020, measurement date) were as follows (in thousands):

	7	ERS Fotal Pension liability as restated	TRS Total Pension liability	JRS Total Pension liability	Total Pension liability as restated
Balance at July 1, 2019	\$	24,810,011	16,801,530	594,936	42,206,477
Changes for the year:					
Service cost		73,605	202,116	22,700	298,421
Interest on total pension					
liability		846,545	580,092	21,131	1,447,768
Effect of plan changes		(99,725)	_	_	(99,725)
Efect of economic/demographics					
gains or losses		72,132	203,512	(6,700)	268,944
Changes in assumptions		3,636,204	3,376,117	116,119	7,128,440
Benefit payments	_	(1,321,794)	(866,614)	(28,022)	(2,216,430)
Net changes	_	3,206,967	3,495,223	125,228	6,827,418
Balance at June 30, 2020	\$	28,016,978	20,296,753	720,164	49,033,895

# (iv) Sensitivity of Total Pension Liability to Changes in Discount Rate

The following presents the liability as of June 30, 2020, calculated using the discount rate of 2.21%, as well as what the total pension liability would be if it was calculated using a discount rate that is 1-percentage point lower (1.21%) or 1-percentage point higher (3.21%) than current rate (in thousands):

Notes to Basic Financial Statements
June 30, 2021

	 At 1% decrease (1.21%)	At current discount rate (2.21%)	At 1% increase (3.21%)
ERS	\$ 32,137,797	28,016,978	24,693,928
TRS	23,370,991	20,296,753	17,795,666
JRS	832,118	720,164	629,975

# (v) Changes in Assumptions

Actuarial assumptions are revised periodically to more closely reflect both actual and anticipated future experience. Due to the change in the census collection date to the beginning of the fiscal year, rather than the end of the fiscal year, demographic gain/loss during the year is limited to the difference between actual and expected experience, which arise from differences in termination and retirement activity and mortality versus expectations.

The discount rate decreased from 3.50% as of June 30, 2019 to 2.21% as of June 30, 2020.

The projected mortality improvement scale was updated from Scale MP-2019 to Scale MP-2020.

# (f) Pension Expense and Deferred Outflows of Resources and Deferred Inflows of Resources from Pension Activities

Pension expense and total pension liability recognized by the Commonwealth for the year ended June 30, 2021, related to the Retirement Systems were as follows (in thousands):

			Discretely presented								
	Government	Governmental activities Business			compone	Total					
	Liability	Expense	Liability			Expense	Liability	Expense			
ERS	20,591,310	1,001,822	627,272	29,860	6,798,396	362,918	28,016,978	1,394,600			
TRS	20,296,753	1,755,838	-	-	-	-	20,296,753	1,755,838			
JRS	720,164	58,572					720,164	58,572			
	41,608,227	2,816,232	627,272	29,860	6,798,396	362,918	49,033,895	3,209,010			

Deferred outflows and deferred inflows of resources from pension activities by source reported by the Commonwealth in the statement of net position as of June 30, 2021, for each of the Retirement Systems were as follows (in thousands):

							Discretely	/ presented
			Governmental activities		Business-type activities		component units	
Retirement			Deferred outflows	Deferred inflows	Deferred outflows	Deferred inflows	Deferred outflows	Deferred inflows of resources
system	Source		of resources	of resources	of resources	of resources	of resources	of resources
ERS	Differences between expected and actual experience in measuring							
	total pension liability	\$	42,473	463,529	1,294	14,120	13,559	153,149
	Changes in assumptions		2,585,036	353,464	78,748	10,768	847,496	116,782
	Changes in proportion		35,471	103,781	1,184	5,760	122,861	48,389
	Benefits payments made							
	subsequent to the measurement							
	date		957,887		29,225		313,103	
	Total ERS		3,620,867	920,774	110,451	30,648	1,297,019	318,320

Notes to Basic Financial Statements
June 30, 2021

							presented	
			ital activities		pe activities		ent units	
		Deferred	Deferred	Deferred	Deferred	Deferred	Deferred	
Retirement		outflows	inflows	outflows	inflows	outflows	inflows	
system	Source	of resources	of resources	of resources	of resources	of resources	of resources	
TRS	Differences between expected and							
	actual experience in measuring							
	total pension liability	292,739	_	_	_	_	_	
	Changes in assumptions	2,949,997	223,605	_	_	_	_	
	Benefits payments made							
	subsequent to the measurement							
	date	914,383	_	_	_	_	_	
	Total TRS	4,157,119	223,605					
JRS	Differences between expected and							
	actual experience in measuring							
	total pension liability	_	21,580	_	_	_	_	
	Changes in assumptions	99,376	5,697	_	_	_	_	
	Benefits payments made							
	subsequent to the measurement							
	date	28,196	_	_	_	_	_	
	Total JRS	127,572	27,277			_		
Total	Differences between expected and							
	actual experience	335,212	485,109	1,294	14,120	13,559	153,149	
	Changes in assumptions	5,634,409	582,766	78,748	10,768	847,496	116,782	
	Changes in proportion and differences							
	between actual contributions and							
	proportionate share	35,471	103,781	1,184	5,760	122,861	48,389	
	Benefits payments made							
	subsequent to the measurement							
	date	1,900,466		29,225		313,103		
	Total	\$ 7,905,558	1,171,656	110,451	30,648	1,297,019	318,320	

Deferred outflows of resources related to pensions resulting from the payment of benefits subsequent to the measurement date were approximately \$1.3 billion, \$914.4 million, and \$28.2 million as of June 30, 2021, for the corresponding proportionate share of ERS, for TRS and for JRS, respectively, and will be recognized as a reduction of the total pension liability in the year ended June 30, 2022. Other amounts reported as deferred outflows/inflows of resources from pension activities are schedule to be recognized in pension expense as follow (in thousands):

EDC

TDC

		_	EKS	<u> </u>	JKS
Year ended June 30:		_	_		
2022		\$	572,387	973,629	14,740
2023			572,387	973,629	30,004
2024			572,387	1,071,873	27,355
2025			741,219	-	-
		_			
	Total	\$ _	2,458,380	3,019,131	72,099

- (g) Net Pension Liability Information for Discretely Presented Component Units
  - (i) Plan Description and Membership

#### **University of Puerto Rico Retirement System**

The University of Puerto Rico Retirement System (UPR Retirement System) is a single-employer, defined benefit pension plan that covers all employees of UPR with the exception of hourly, temporary, part-time, contract, and substitute employees, and visiting professors. It is qualified and exempt from Puerto Rico and United States income taxes. The UPR Retirement System is not subject to the requirements of the Employees Retirement Income Security Act of 1974 (ERISA). The UPR Retirement System issues a publicly available financial report that includes additional financial information, other required disclosures and required supplementary information for the plan. That

Notes to Basic Financial Statements
June 30, 2021

report may be obtained by writing to the University of Puerto Rico Retirement System at P.O. Box 21769, San Juan, Puerto Rico 00931-1769.

#### **Puerto Rico Electric Power Authority Retirement System**

The Puerto Rico Electric Power Authority Retirement System (PREPA Retirement System) is a single-employer, defined benefit pension plan that covers all permanent full-time employees of PREPA administered by Employees' Retirement System of the Puerto Rico Electric Power Authority. It is qualified and exempt from Puerto Rico and United States income taxes. The PREPA Retirement System is not subject to the requirements of the Employees Retirement Income Security Act of 1974 (ERISA). The PREPA Retirement System issues a publicly available financial report that includes additional financial information, other required disclosures and required supplementary information for the plan. That report may be obtained by writing to the Retirement System of the Puerto Rico Electric Power Authority, PO Box 13978, San Juan, Puerto Rico 00908-3978.

#### (17) Other Postemployment Benefits

As further described in Note 1(r), the Commonwealth provides postemployment healthcare benefits through the following defined benefit plans:

- Other Postemployment Benefit Plan of the Commonwealth of Puerto Rico for Retired Participants of the Employees' Retirement Plan (ERS-OPEB)
- Other Postemployment Benefit Plan of the Commonwealth of Puerto Rico for Retired Participants of the Judiciary's Retirement Plan (JRS-OPEB)
- Other Postemployment Benefit Plan of the Commonwealth of Puerto Rico for Retired Participants of the Teachers' Retirement Plan (TRS-OPEB)

#### (a) Plans Descriptions

ERS-OPEB, TRS-OPEB, and JRS-OPEB are unfunded single employer defined benefit other postemployment (OPEB) plans sponsored by the Commonwealth that are administered on a pay-as-you-go basis. Accordingly, there are no assets accumulated in a qualifying trust for these OPEB plans (collectively referred to as the "OPEB Plans") that meet the criteria in paragraph 4 of GASB Statement No. 75, *Accounting and Financial Reporting for the Postemployment Benefits Other Than Pensions*. The OPEB Plans were created under Act No. 95-1963. Healthcare benefits are provided through insurance companies whose premiums are paid by the retiree with the Commonwealth providing a matching share. ERS-OPEB covers substantially all full-time employees of (1) the Primary Government and (2) those component units of the Commonwealth not having their own postemployment benefit plans. JRS-OPEB covers all judges of the Judiciary Branch of the Commonwealth. TRS-OPEB covers all active teachers of the DOE and employees of the TRS Administration.

For ERS-OPEB and TRS-OPEB, Commonwealth employees became plan members upon their date of employment. Plan members were eligible for benefits upon reaching the applicable pension benefits retirement age. Act No. 3-2013 eliminated this healthcare benefit to ERS-OPEB members retired after June 30, 2013. Act No. 160-2013 eliminated this healthcare benefit to TRS-OPEB members retired after July 31, 2014.

For JRS-OPEB, judges of the Judiciary Branch of the Commonwealth become plan members upon their date of employment. Plan members are eligible for benefits upon reaching the age of 60 with 10 years of service.

Notes to Basic Financial Statements
June 30, 2021

Funding Policy – The contribution requirement of the OPEB Plans is established by Act No. 95-1963. The OPEB benefit consists of a maximum of \$100 per month per retiree or disabled member. Each of the OPEB Plans is financed by the Commonwealth and its public corporations on a pay-as-you-go basis. The funding of the OPEB benefits are provided through legislative appropriations each July 1. The legislative appropriations are considered estimates of the payments to be made for the healthcare benefits throughout the year. There is no contribution requirement for plan members during active employment.

# (b) Membership as of July 1, 2019

	ERS	TRS	JRS	Total
Inactive employees currently receiving benefits payments	94,590	34,945	391	129,926
Inactive employees entitled to but not yet				
receiving benefits payments	-	-	30	30
Active employees			344	344
Total	94,590	34,945	765	130,300

#### (c) Actuarial Methods and Assumptions

The total OPEB liability as of June 30, 2021, was determined by the actuarial valuation as of July 1, 2019, which was updated to roll forward the total OPEB liability to June 30, 2020.

The actuarial valuation used the following actuarial assumptions applied to all periods in the measurement period:

#### **ERS-OPEB**

Measurement Date June 30, 2020
Actuarial cost method Entry age normal
Discount rate 2.21%

Mortality Assumption

Pre-retirement Mortality: For general employees not covered under Act 127-1958, the PubG-2010 employees rate, adjusted by 100% for males and 110% for females, projected using MP-2020 on generational basis. For members covered under Act 127-1958 the PubS-2010 employee rates for males and females using MP-2020 on a generational basis. As generational tables, they reflect mortality improvements both before and after measurement date.

Post-retirement Healthy Mortality: The PubG-2010 healthy retiree rates, adjusted by 100% for males and 110% for females, projected using MP-2020 on a generational basis. As a generational table, it reflects mortality improvements both before and after the measurement date. This assumption is also used for beneficiaries prior to the member's death.

Notes to Basic Financial Statements
June 30, 2021

Post-retirement Disabled Mortality: The PubG-2010 disable retiree rates, adjusted by 80% for males and 100% for female, projected using MP-2010 on a generational basis. As a generational table, it reflects mortality improvements both before and after the measurement date.

#### **JRS-OPEB and TRS-OPEB**

Measurement Date Actuarial cost method Discount rate Mortality Assumption June 30, 2020 Entry age normal 2.21%

Pre-retirement Mortality: PubG-2010(A) employee rates, projected using MP-2020 on a generational basis. As a generational table, it reflects mortality improvements both before and after the measurement date.

Post-retirement Healthy Mortality: The PubG-2010(A) healthy retiree, adjusted by 100% for males and 90% for females, projected using MP-2020 on a generational basis. As a general table, it reflects mortality improvements both before and after the measurement date.

Post-retirement Disabled Mortality: The PubG-2010 disable retiree rates, set back 5 years, projected using MP-2020. As generational table, it reflects mortality improvements both before and after the measurement date.

The discount rate for June 30, 2020, was 2.21%. This represents the municipal bond return rate as chosen by the Commonwealth. The source is the Bond Buyer GO 20-Bond Municipal Bond Index.

Notes to Basic Financial Statements
June 30, 2021

# (d) Changes in Total OPEB Liability of OPEB Plans

Changes in the Commonwealth's total OPEB liability of ERS-OPEB, TRS-OPEB, JRS-OPEB, and Other-OPEB plans as of June 30, 2021 (using a June 30, 2020, measurement date) were as follows (in thousands):

		ERS Total OPEB liability as restated	TRS Total OPEB liability	JRS Total OPEB liability	Other Total OPEB liability	Total OPEB liability as restated
Balance at July 1, 2019, as restated	\$	831,101	434,171	6,488	707,004	1,978,764
Changes for the year:						
Service cost		_	_	257	9,791	10,048
Interest on total OPEB liability		27,859	14,616	230	18,941	61,646
Difference between expected and actual experience		_	_	_	(29,219)	(29,219)
Efect of economic/demographics					(==,=:=)	(==,=:=)
gains or losses		(5,820)	(359)	(21)	871	(5,329)
Changes in assumptions		88,195	62,812	1,177	7,586	159,770
Benefit payments	_	(68,078)	(33,405)	(343)	(21,939)	(123,765)
Net changes	_	42,156	43,664	1,300	(13,969)	73,151
Balance at June 30, 2020	\$	873,257	477,835	7,788	693,035	2,051,915

# (e) Retiree Healthcare OPEB Liability, OPEB Expense, and Deferred Outflow of Resources and Deferred Inflows of Resources

As of June 30, 2021, the OPEB liability and expense for the year ended June 30, 2021, amounted to (in thousands):

					Discretely	cretely presented			
	Government	al activities	Business-type		compone	ent units	Total		
<u>Liability</u> <u>Expense</u>		Expense	Liability	Expense	Liability	Expense	Liability	Expense	
ERS-OPEB	714,536	89,473	19,054	2,313	139,667	18,861	873,257	110,647	
TRS-OPEB	477,835	77,070	-	-	-	-	477,835	77,070	
JRS-OPEB	7,788	413	-	-	-	-	7,788	413	
Other-OPEB	14,734	1,406			678,301	16,620	693,035	18,026	
	1,214,893	168,362	19,054	2,313	817,968	35,481	2,051,915	206,156	

Because all participants of ERS-OPEB are inactive, there are no deferred outflows or inflows of resources as changes in actuarial assumptions, economic or demographic gains and losses, and changes in proportionate share are recognized immediately during the measurement year.

Notes to Basic Financial Statements
June 30, 2021

As of June 30, 2021, OPEB Plans reported deferred outflows of resources and the deferred inflows of resources related to OPEB from the following sources (in thousands):

		Governmen	tal activities	Business-ty	pe activities	Discretely presented component units	
ОРЕВ	Source	Deferred outflows resources	Deferred inflows of resources	Deferred outflows of resources	Deferred inflows of resources	Deferred outflows of resources	Deferred inflows of resources
ERS	Benefits payments made	 					
	subsequent to the measurement						
	date	\$ 53,486	_	1,457	_	10,645	_
	Total ERS	 53,486		1,457		10,645	
TRS	Benefits payments made						
	subsequent to the measurement						
	date	32,180	_	_	_	_	_
	Total TRS	32,180					_
JRS	Differences between expected and					<u> </u>	
	actual experience in measuring						
	total OPEB liability	_	235	_	_	_	_
	Changes in assumptions	1,000	56	_	_	_	_
	Benefits payments made						
	subsequent to the measurement						
	date	341	-	_	_	_	_
	Total JRS	1,341	291				_
Other	Differences between expected and	 	·				
	actual experience in measuring						
	total OPEB liability	792	5,719	_	_	5,385	29,818
	Changes in assumptions	2,430	628	_	_	28,335	8,541
	Benefits payments made						
	subsequent to the measurement						
	date	 				17,906	
	Total JRS	 3,222	6,347			51,626	38,359
Total	Differences between expected and						
	actual experience	792	5,954	_	_	5,385	29,818
	Changes in assumptions	3,430	684	_	_	28,335	8,541
	Benefits payments made						
	subsequent to the measurement						
	date	 86,007		1,457		28,551	
	Total	\$ 90,229	6,638	1,457		62,271	38,359

Deferred outflows of resources related to OPEB resulting from the payment of benefits subsequent to the measurement date were approximately \$65.6 million, \$32.2 million, \$341 thousand, and \$17.9 million, as of June 30, 2021 for the ERS-OPEB, for TRS-OPEB, for JRS-OPEB, and Other-OPEB, respectively, and will be recognized as a reduction of the total other postemployment benefits liability in the year ended June 30, 2022. Other amounts currently reported by JRS-OPEB and Other-OPEB as deferred outflows of resources and deferred inflows of resources related to other postemployment benefits are schedule to be recognized in OPEB expense as follows (in thousands):

		_	JRS-OPEB	Other-OPEB
Year ended June 30:		_	_	
2022		\$	104	(1,632)
2023			316	(2,969)
2024			289	(751)
2025			-	1,423
2026			-	(310)
Thereafter*		_	<u> </u>	(3,525)
	Total	\$ _	709	(7,764)

Notes to Basic Financial Statements

June 30, 2021

#### (f) Sensitivity of the Total OPEB Liability to Changes in the Discount Rate

The following presents the OPEB liability as of June 30, 2020, calculated using the discount rate of 2.21%, as well as what the OPEB liability would be if it was calculated using a discount rate that is 1-percentage point lower (1.21%) or 1-percentage point higher (3.21%) than current rate (in thousands):

	 At 1% decrease (1.21%)	At current discount rate (2.21%)	At 1% increase (3.21%)	
ERS-OPEB	\$ 962,757	873,257	797,633	
TRS-OPEB	530,076	477,835	433,868	
JRS-OPEB	8,850	7,788	6,918	

The following presents the Other-OPEB liability as of June 30, 2020, calculated using a discount rate rage of 2.16% to 2.66%, as well as what the Other-OPEB liability would be if it was calculated using a discount rate that is 1-percentage point lower (1.16% - 2.66%) or 1-percentage point higher (3.16% - 3.66%) than current rate (in thousands):

	_	At 1% decrease (1.16% - 1.66% )	At current discount rate (2.16% - 2.66%)	At 1% increase (3.16% - 3.66%)	
PBA	\$	17,246	14,734	12,670	
PREPA		410,899	361,516	321,189	
PRASA		85,755	75,060	66,175	
PRHTA		2,710	2,451	2,214	
UPR		271,574	239,274	212,541	

# (g) Total Other Postemployment Benefits Liability for Blended and Discretely Presented Component Units Other-OPEB

#### (i) Plan Description and Membership

# **Public Buildings Authority**

PBA provides retirement healthcare benefits covered by a collective bargain agreement and is considered a single-employer plan. The benefits consist of a maximum monthly payment (annuity) to cover medical expenses. Participants groups covered are (i) employees under a Collective Labor Agreement with the "Union Independiente de Empleados de la Autoridad de Edificios Públicos" (UIEAEP), and (ii) PBA's management employees.

#### Puerto Rico Electric Power Authority Other Postemployment Benefits Plan

The Puerto Rico Electric Power Authority Retired Employees Healthcare Plan is a single-employer defined benefit healthcare plan where no assets are accumulated in a trust that meets the criteria in paragraph 4 of GASB Statement No. 75, "Accounting and Financial Reporting for Postemployment Benefits Other Than Pensions" and which is administered by PREPA. Benefit provisions under the OPEB Plan are established and may be amended by PREPA's Governing Board.

Notes to Basic Financial Statements
June 30, 2021

#### Puerto Rico Aqueduct and Sewer Authority Other Postemployment Benefits Plan

PRASA provides retirement healthcare benefits under the Healthcare Benefit Plan to Retirees pursuant to collective bargain agreements. The Plan is administered by PRASA. The benefit consists of a fixed maximum monthly payment (annuity) to cover medical expenses. Based on the Plan's features and functionality, and for the purpose of the actuarial valuation, it has been identified as a single-employer defined benefit healthcare plan. Participants groups covered are employees under the Collective Labor Agreement with "Unión Independiente Auténtica" ("UIA"), employees under the Collective Labor Agreement with "Hermandad Independiente de Empleados Profesionales de la Autoridad de Acueductos y Alcantarillados" ("HIEPAAA") and employees under the Managers' Regulation, all of which are PRASA's employees. All employees with more than twenty (20) years of rendered service within PRASA are eligible for the healthcare benefit upon retirement age. Act No.3 of April 4, 2013, an amendment to Act No. 447, established a new retirement age.

# **University of Puerto Rico Retirement System**

UPR provides postemployment benefits other than pension for its retired employees. Substantially all of the employees may become eligible for these benefits if they are eligible to retire under the University of Puerto Rico Retirement System (30 years of service, age 58 with 10 years of service or age 55 with 25 years of service). Employees are also eligible on disability with 10 years of service. The cost of providing such benefits is recognized when paid. The UPR Retirement System issues a publicly available financial report that includes additional financial information, other required disclosures and required supplementary information for the plan. That report may be obtained by writing to the University of Puerto Rico Retirement System at P.O. Box 21769, San Juan, Puerto Rico 00931-1769.

# **Puerto Rico Highways and Transportation Authority**

PRHTA provides retirement healthcare benefits under the OPEB Program to eligible retirees, its spouses, and dependents, for a period of one year after retirement for union employees and for the reminder calendar year for management employees as a single employer defined benefit. The OPEB Plan can be amended by action of the PRHTA subject to applicable collective bargaining and employment agreements. The Plan does not issue a stand-alone financial report because there are no assets legally segregated for the sole purpose of paying benefits under the OPEB plan.

# (ii) Recognition of Total Other Postemployment Liability Amounts

For those discretely presented component units that administer Other-OPEB plans, the following consists of the Total Other Postemployment Benefits Liability and Other Postemployment Benefits Expense recognized in their audited basic financial statements within the discretely presented component units (in thousands):

		Total OPEB liability	OPEB expense	
Blended component units:	_			
PBA	\$	14,734	1,406	
Major component units:				
PREPA		361,516	4,000	
PRASA		75,061	(306)	
PRHTA		2,450	56	
UPR	_	239,274	12,870	
	\$_	693,035	18,026	

Notes to Basic Financial Statements
June 30, 2021

The following consists of the deferred outflows and deferred inflows of resources from other postemployment benefits activities by source reported as of June 30, 2021, by those discretely presented component units referred to above (in thousands):

Other OPEB plans	Source		Deferred outflows of resources	Deferred inflows of resources
РВА	Differences between expected and actual experience in			
	measuring the total pension liability Changes in assumptions	\$	792 2,430	5,719 628
	Total GDB	-	3,222	6,347
PREPA	Benefits payments made subsequent to the measurement date		6,073	_
	Differences between expected and actual experience in measuring the total OPEB liability Changes in assumptions	_	— 8,799	18,813
	Total PREPA	_	14,872	18,813
PRASA	Differences between expected and actual experience in measuring the total OPEB liability Changes in assumptions	. <u>-</u>	5,383 6,435	7,412 8,541
	Total PRASA	_	11,818	15,953
PRHTA	Differences between expected and actual experience in measuring the total OPEB liability Changes in assumptions	. <u>-</u>	2 125	622 —
	Total PRHTA	_	127	622
UPR	Benefits payments made subsequent to the measurement date  Differences between expected and actual experience in		11,833	_
	measuring the total pension liability Changes in assumptions	_	 12,976	2,971
	Total UPR	-	24,809	2,971
Total	Benefits payments made subsequent to the measurement date		17,906	_
	Differences between expected and actual experience in measuring the total OPEB liability Changes in assumptions	<u>-</u>	6,177 30,765	35,537 9,169
	Total	\$	54,848	44,706

# (18) Debt Service Deposit Agreements

On May 26, 2005, the Commonwealth, PFC, and GDB (together the Commonwealth Entities) and Lehman Brothers Special Financing Inc. (Lehman) entered into Debt Service Deposit Agreements (DSD Agreements) effective on July 1, 2005. The objective of the DSD Agreement was for the Commonwealth Entities to secure an upfront payment in exchange for granting Lehman the rights to earnings generated from eight of its debt service funds. On September 25, 2008, as a result of Lehman commencing a case in the United States Bankruptcy Court for the Southern District of New York under Chapter 11 of Title 11 of the United States Code, Lehman selected Hexagon Securities LLC to act as the Qualified Dealer under the DSD Agreements and delivered Qualified Securities (as defined in the DSD Agreements) as permitted under the DSD Agreement. Seven of the funds are associated with the Commonwealth PFC bonds, presented in the accompanying basic financial statements as Commonwealth appropriation bonds, and one fund is associated

Notes to Basic Financial Statements
June 30, 2021

with the Commonwealth's general obligation bonds. On May 26, 2005, the Commonwealth Entities received the upfront payment of approximately \$82.7 million, representing the present value of the projected earnings income adjusted for credit timing risks as well as an appropriate amount of compensation for Lehman.

With the upfront payment, the Commonwealth Entities delivered to Lehman the required and scheduled debt service deposits and Lehman delivered qualified government debentures, which will mature before the next debt service payment date at an amount approximating such next debt service payment. Lehman will attempt to earn sufficient funds on the debt service deposit amounts, less its cost for the qualified government debentures, to make back the \$82.7 million over time. At the same time, the Commonwealth Entities will be managing their borrowings and investments by increasing the predictability of its cash flows from earnings on its investments and not for purposes of speculation. The Commonwealth Entities acknowledge that, in exchange for the upfront payment received, they are foregoing their rights to receive investment earnings on the deposit amounts referred to above in the future and that, by accepting the upfront payment, the Commonwealth Entities have minimized the risks resulting from fluctuations in interest rates during the term of the DSD Agreements but also have foregone the possibility of receiving greater returns on such amounts from such fluctuations.

Under the DSD Agreements, the Commonwealth Entities will be exposed to the payment to Lehman of a Termination Amount, as defined in the DSD Agreements, principally upon the occurrence of redemption or a defeasance of the related bonds on or prior to the last scheduled deposit date. The amount of the Termination Amount will vary depending on various market conditions, as defined in the DSD Agreements. Under certain market conditions, the Termination Amount owed to Lehman by the Commonwealth may exceed the amount of the original upfront payment received.

The \$82.7 million upfront payment received by the Commonwealth Entities was recognized as other revenue for budgetary purposes in 2005; however, under U.S. GAAP, such upfront payment was deferred and is being recognized proportionally over the future periods the Commonwealth Entities would have otherwise earned such interest earnings. The unamortized balance amounted to approximately \$5.1 million and is a component of unearned revenue at June 30, 2021. During fiscal year 2021, approximately \$1.5 million was amortized into other revenue in the Governmental Activities of the accompanying statement of activities.

# (19) Fund Balance (Deficit)

Below is the detail included in the fund balance (deficit) classifications for the governmental funds as of June 30, 2021 (in thousands):

	_	General	Debt service	Employees' Retirement System of the Governmet of the Commonwealth of Puerto Rico	COFINA Special revenue	COFINA Debt service	Nonmajor governmental	Total governmental
Spendable:								
Restricted for:								
General government	\$	3,511	_	465,448	_	_	_	468,959
Public housing and								
welfare		112,906	_	_	_	_	_	112,906
Health		_	_	_	_	_	27,563	27,563
Education		_	_	_	_	_	265,064	265,064
Public safety		_	_	_	_	_	35,100	35,100
Capital projects		_	_	_	_	_	128,314	128,314
Debt service	_	<u> </u>				150,045	107,491	257,536
Subtotal		116,417		465,448		150,045	563,532	1,295,442

Notes to Basic Financial Statements
June 30, 2021

	General	Debt service	Employees' Retirement System of the Governmet of the Commonwealth of Puerto Rico	COFINA Special revenue	COFINA Debt service	Nonmajor governmental	Total governmental
Committed to: Public housing and							
welfare	_	_	_	_	_	10,089	10,089
Capital projects						2,271	2,271
Subtotal						12,360	12,360
Assigned to:  General government  Public housing and	_	_	_	_	_	74,055	74,055
welfare	5,295	_	_	_	_	_	5,295
Capital Project	_	_	_	_	_	98,124	98,124
Debt service				16,297			16,297
Subtotal	5,295	_	_	16,297	_	172,179	193,771
Unassigned	10,814,026	(4,747,435)				(1,997,251)	4,069,340
Total fund balance (deficit)	\$10,935,738_	(4,747,435)	465,448	16,297	150,045	(1,249,180)	5,570,913

The following table presents individual information of deficit fund balance and net position of nonmajor governmental and proprietary funds (in thousands):

Nonmajor governmental	Fund balance	Nonmajor proprietary	Net position
PA Special Revenue Fund SCPT Special Revenue Fund	\$ (5,736) (18,849)	Lotteries Drivers' Insurance	\$ (27,590) (1,298)
PBA Debt Service Fund	(1,232,897)	Total	\$ (28,888)
PRIFA Debt Service Fund	(699,097)		
PRMSA Debt Service Fund	(41,037)		
Total	\$ <u>(1,997,616)</u>		

# (20) Subsequent Events

Subsequent events were evaluated through June 7, 2023, to determine if any such events should either be recognized or disclosed in the 2021 basic financial statements. The subsequent events disclosed below are principally those related to debt activities, including credit rating downgrade events, other revenue and/or budget related matters and fiscal events and related legislation, both local and federal, that management believes are of public interest for disclosure.

Primary Government

# (a) Natural Disasters

#### (i) Hurricane Fiona

On September 17, 2022, Puerto Rico was directly impacted by Hurricane Fiona leaving in its path the destruction of homes, knocking out power across the entire island and flooding many streets and roads. The Governor of Puerto Rico submitted to the Government of the United Sates a request of a declaration of major disaster and the activation of funds from the Public Assistance program of FEMA.

Notes to Basic Financial Statements
June 30, 2021

# (b) Emergency Rental Assistance Program

On June 15, 2022 the Commonwealth received from the U.S. Treasury Department a letter requesting the return of approximately \$85.2 million of unobligated funds as of March 31, 2022 in accordance with the Reallocation Guidance issued by the U.S. Treasury Department.

Discretely Presented Component Units

Further specific subsequent events for major discretely presented component units follow:

# (a) PRHTA

On February 22, 2022, the Oversight Board approved a revised fiscal plan (the PRHTA Fiscal Plan) to provide a roadmap for transforming not only PRHTA, but also infrastructure across Puerto Rico to catalyze economic growth. PRHTA has four objectives aligned with this goal: (a) transit security and safety projects; (b) improvement of existing transportation infrastructure; (c) completing highway systems; and (d) traffic reduction.

On May 2, 2022, the Oversight Board filed an initial plan of adjustment for PRHTA in the Title III Court, which was amended several times, including the Fourth Amended Plan submitted on August 7, 2022. The confirmation hearing for the PRHTA Plan of Adjustment occurred on August 17, 2022 and, after further modifications submitted on September 6, 2022, the final form of the PRHTA Plan of Adjustment was confirmed on October 12, 2022 and became effective on December 6, 2022. For additional information regarding the PRHTA Plan of Adjustment, refer to the final version of the PRHTA Plan of Adjustment, the PRHTA Findings of Fact, and the PRHTA Confirmation Order, which are available at https://cases.ra.kroll.com/puertorico/Home-DocketInfo.

#### (b) PREPA

#### (i) Fiscal Plan

On June 28, 2022, the Oversight Board approved the Certified 2022 Fiscal Plan for PREPA. On January 27, 2022, Oversight Board certified the Commonwealth Fiscal Plan. Even though PREPA has its own fiscal plan, the Commonwealth Fiscal Plan includes a discussion of energy reform relevant to PREPA's transformation. The Commonwealth Fiscal Plan provides that, over the next five years, the power sector in Puerto Rico must continue its transformation and modernization to support the delivery of reliable, clean, and affordable power. The Commonwealth must continue to implement a comprehensive energy sector reform to enable a successful transformation and unlock the resulting growth from fiscal plan projects. Pursuant to the Commonwealth Fiscal Plan, the successful transformation of Puerto Rico's power sector depends on: (i) implementing regulatory reform supported by the Puerto Rico Energy Bureau, (ii) transitioning the PREPA's electricity grid operation and generation assets to private operators through private public partnerships, while moving the energy system to 100% renewables, and (ii) restructuring the PREPA's legacy debt obligations to be able to access capital markets and support the modernization of the power grid.

On December 16, 2022, the Oversight Board filed the PREPA Plan of Adjustment (as discussed in Note 3). The Oversight Board has proposed a confirmation hearing starting on July 17, 2023.

Notes to Basic Financial Statements

June 30, 2021

#### (ii) Lien Challenge

On July 1, 2019, PREPA, the Oversight Board, and FAFAA filed a complaint against the 1974 Trustee asking the Title III Court to (a)(i) declare that the 1974 Trustee's security interest in the PREPA's property is limited to funds deposited to the credit of the "Sinking Fund" and certain other funds under the 1974 Agreement; (ii) declare the 1974 Trustee has not perfected any security interest in any of PREPA's property other than cash deposited to the credit of the Sinking Fund; (iii) avoid any security interest granted to the 1974 Trustee in any of PREPA's property other than cash deposited to the credit of the Sinking Fund, preserving all avoided liens for the benefit of PREPA; (b)(i) declare that contractual covenants and remedies set forth in the 1974 Agreement are obligations of PREPA, not PREPA's property, and do not and cannot constitute collateral in which PREPA has granted a security interest to secure PREPA's bonds; (ii) declare the 1974 Trustee has not perfected any security interest in any such covenants and remedies and that PREPA's interest in such is entitled to priority over any interest of the 1974 Trustee under Puerto Rico law; (iii) avoid any security interest in such covenants and remedies, preserving all avoided liens for the benefit of PREPA; and (c) disallow all claims asserting security interests either not granted under the 1974 Agreement or that are unperfected. On July 16, 2019, the Title III Court entered an order staying this proceeding.

On September 17, 2022, the Oversight Board, on behalf of PREPA, filed a motion requesting the Court lift the stay on this proceeding and approve a proposed litigation schedule. After the matter was fully briefed, on September 29, 2022, the Court entered an order terminating the stay and entering a litigation schedule for the adversary proceeding. On October 2, 2022, the Oversight Board filed an amended complaint. The amended complaint asserts seven counts and broadly requests disallowance of the bondholders' claims to the extent it: (i) seeks to assert a security interest in property other than the revenues actually deposited to the credit of the Sinking Fund, and subordinating the trustee's security interest against that property to PREPA's interest; (ii) asserts a security interest in the covenants and remedies; and (iii) asserts an unsecured claim against PREPA. While the Amended Complaint eliminated FAFAA as a plaintiff, on October 17, 2022, the Court approved a stipulation between the Oversight Board and FAFAA to allow FAFAA to intervene as a plaintiff. The Court approved numerous stipulations allowing parties on both plaintiff and defendant side to intervene. PREPA's bondholders and monoline insurers intervened as defendants.

On October 24, 2022, both the Oversight Board and the defendants filed cross-motions for summary judgment. The cross-motions for summary judgment were fully briefed as of December 20, 2022.

On March 22, 2023, the Court ruled on the Oversight Board and the Bondholders' pending motions for summary judgment. The Court held that: (i) the Trust Agreement granted the Bondholders security interests only in moneys actually deposited to the Sinking Fund, Self-insurance Fund, Capital Improvement Fund, Reserve Maintenance Fund, and Construction Fund (as defined in the Trust Agreement); (ii) Bondholders have perfected their liens in the Sinking Fund, Self-insurance Fund, and Reserve Maintenance Fund, over which the Trustee has established control; (iii) Bondholders have no security interest in the covenants and remedies provided for by the Trust Agreement; and (iv) based on PREPA's payment and equitable relief covenants in the Trust Agreement, Bondholders have an unsecured claim to be liquidated by reference to the value of future Net Revenues (as defined in the Trust Agreement) that would, under the waterfall provisions of the Trust Agreement and applicable nonbankruptcy law, have become collateral upon being deposited in the specified funds and payable to the Bondholders over the remainder of the term of the Bonds (the "Unsecured Net Revenue Claim"). Thereafter, the Court ruled that it would conduct an estimation proceeding for

Notes to Basic Financial Statements
June 30, 2021

the Bondholders' Unsecured Net Revenue Claim. In that regard, the Court order discovery throughout May 2023, ordered that briefs be filed by May 9, 2023, and scheduled a hearing on the Unsecured Net Revenue Claim's estimation for the week of June 5, 2023.

On April 6, 2023, Bondholders filed a motion requesting certification for immediate appeal of the Court's March 22, 2023 opinion and order. The unsecured creditors' committee filed a joinder to the motion, and both the Oversight Board and FAFAA objected to the motion. This matter is pending the Court's adjudication.

# (c) PRASA

#### (i) Fiscal Plan

On May 20, 2022, the Oversight Board approved its latest 6-year fiscal plan for PRASA (the PRASA Fiscal Plan) pursuant to PROMESA and the requirements imposed by the Oversight Board. The PRASA Fiscal Plan includes a series of new initiatives, including, among others, rate increases, a Public Private Partnership project for improving commercial services, increases in government account collections, reductions in physical water losses, and new federal funding. Please refer to the PRASA Fiscal Plan published in the Oversight Board webpage.

# (ii) Capital Improvement Program Reactivation

On June 5, 2022, PRASA began a water rationing plan was implemented affecting approximately 20,000 clients served by the Canóvanas, Juncos and El Yunque water treatment plants. The drought had an impact in the municipalities of Canóvanas, Loíza, Rio Grande, Juncos and Las Piedras. As of the issuance of these basic financial statements the water rationing program was canceled for the clients residing in the municipalities of Rio Grande, Juncos and Las Piedras.

#### (iii) PRASA Restructuring Transactions

#### (a) 2021 Refunding Transaction

On August 25, 2021, PRASA issued its Series 2021A, Series 2021B, Series 2021C, and Series 2022A Revenue Refunding Bonds (the 2021-2022 Senior Bonds) in the amount of \$92.3 million, \$842.4 million, \$155.1 million, and \$565.1 million, respectively, for the purpose of refunding a portion of the outstanding bonds of PRASA. The total aggregate amount of 2021-2022 Senior Bonds issued was approximately \$1.6 billion. The proceeds of the 2021-2022 Senior Bonds were used to execute various transactions, including (i) a \$842.4 million exchange of certain of PRASA's outstanding Series 2012A bonds, (ii) a \$92.3 million tender for cash for certain of PRASA's outstanding Series 2012A bonds, (iii) a \$155.1 million current taxable refunding of all PRASA's outstanding Series 2012B bonds; (iv) a \$565.2 million forward delivery refunding of remaining Series 2012A bonds; and (v) a \$209 million premium payment. The par amount of the refunded bonds equals \$1.8 billion. Through the 2021-2022 Senior Bonds, PRASA will be able to generate \$570 million of debt service savings over the life of the 2021-2022 Senior Bonds.

# (iv) State Revolving Funds Loan

After the July 2019 successful debt modification of PRASA's outstanding loans with the State Revolving Funds (SRF), in collaboration and agreement with the EPA, PRASA regained access to funds from the SRFs. Since then, PRASA entered into various financial agreements with the SRFs as follows:

 On September 17, 2021, PRASA signed a \$46 million financial agreement for PRSDWTRLF funding for drinking water projects.

Notes to Basic Financial Statements
June 30, 2021

- On October 28, 2021 PRASA executed a financial agreement for \$32 million of PRWPCRF funding for additional wastewater projects.
- On September 22, 2022, PRASA signed a \$11.8 million financial agreement for PRSDWTRLF funding for drinking water projects.
- On January 24, 2023, a new financial agreement for PRWPCRF funding for \$24.2 million was executed.

The loan portion of these agreements provide for a 30-year amortization after completion of the relevant projects, with a 1% interest rate. The loans are designated as Senior Indebtness under PRASA's Master Agreement of Trust.

# (d) PFC Restructuring Support Agreement

On January 20, 2022, FAFAA, on behalf of PFC, entered into a Restructuring Support Agreement (the PFC RSA) with holders of a majority of those certain Series 2011A, Series 2011B, and Series 2012A Commonwealth Appropriation Bonds (the "PFC Bonds"). The PFC RSA provides for a restructuring and discharge of the PFC Bonds under a Title VI Qualifying Modification (the PFC Qualifying Modification). The PFC Qualifying Modification further provides that those promissory notes (the "Notes") that were issued to the order of PFC by certain Commonwealth instrumentalities for the repayment of the PFC Bonds will be cancelled and extinguished and such entities will be discharged from any liability arising from or related to such promissory notes.

On October 25, 2022, FAFAA, on behalf of PFC, and the Oversight Board launched solicitation of the Qualifying Modification. On October 28, 2022, the Oversight Board, as the Title VI Administrative Supervisor, commenced a Title VI proceeding in the U.S. District Court for the District of Puerto Rico. The District Court approved the Qualifying Modification during a hearing on December 14, 2022. As a result, the PFC Bonds and the Notes have been canceled and discharged.

# (e) UPR

On March 25, 2021, the Governing Board of the University approved that the University's Retirement System will be closed effectively December 31, 2021 to all non-vested participants and new employees after that date. Non-vested participants and new employees will participate in a defined contribution plan beginning January 1, 2022. Vested employees and retirees of the University's Retirement System are not impacted with this prospective change. On February 16, 2022, the Governing Board of the University moved the closing date to the University's Retirement System to October 31, 2022. Non-vested participants and new employees will participate in a defined contribution plan beginning November 1, 2022. Vested employees and retirees of the University's Retirement System are not impacted with this prospective change.

On December 28, 2021, the Retirement Board of the University of Puerto Rico Retirement System, as new trustee of the University's Retirement System Trust, issued its Certification # 7 (2021-2022) to do not allow the use of funds, nor transfers of funds from the Trust to finance the conversion plan to a defined contribution plan for non-vested participants (employees with less than 10 years of service) as approved by the University's Governing Board on March 25, 2021.

REQUIRED SUPPLEMENTARY INFORMATION	
TEGUITED GOLL ELIMENTARY INTORNATION	

Required Supplementary Information (Unaudited)

Schedule of Changes in Total Pension Liability and Related Ratios for Single-Employer Pension Plans – TRS (Amounts in thousands)

The Schedule of Changes in the Total Pension Liability for Single-Employer Pension Plans presents the changes in the liability for the System of Annuities and Pensions for Teachers (TRS) at June 30, 2021:

	_	2021*	2020*	2019*
Total pension liability:				
Service cost	\$	202,116	176,718	240,453
Interest		580,092	608,212	581,585
Effect of plan changes		_	_	(23,125)
Effect of economic/demographic gains(losses)		203,512	188,311	67,795
Effect of assumptions changes or inputs		3,376,117	696,516	(559,013)
Benefit payments		(866,614)	(807,473)	(786,093)
Net change in total pension				
liability		3,495,223	862,284	(478,398)
Total pension liability – beginning	_	16,801,530	15,939,246	16,417,644
Total pension liability – ending (a)	\$ _	20,296,753	16,801,530	15,939,246
Covered-employee payroll		783,529	771,280	933,331
Employer's total pension liability as a percentage of covered-employee payroll		2590.43%	2178.40%	1707.78%

# Notes:

Schedule is intended to show information for 10 years. However, recalculations of prior years are not required, and if prior years are not required in accordance with the current GASB standards, they should not be reported.

<sup>\*</sup>The amounts presented have a measurement date of the previous fiscal year end.

Required Supplementary Information (Unaudited)

Schedule of Changes in Total Pension Liability and Related Ratios for Single-Employer Pension Plans – JRS (Amounts in thousands)

The Schedule of Changes in the Total Pension Liability for Single-Employer Pension Plans presents the changes in the liability for the Retirement System for the Judiciary of the Commonwealth of Puerto Rico (JRS) at June 30, 2021:

		2021*	2020*	2019*
Total pension liability:				
Service cost	\$	22,700	17,866	20,652
Interest		21,131	22,266	22,292
Effect of plan changes		_	_	(408)
Effect of economic/demographic gains(losses)		(6,700)	(13,977)	(38,268)
Effect of assumptions changes or inputs		116,119	24,574	(22,787)
Benefit payments	_	(28,022)	(26,297)	(26,581)
Net change in total pension				
liability		125,228	24,432	(45,100)
Total pension liability – beginning	_	594,936	570,504	615,604
Total pension liability – ending (a)	\$ _	720,164	594,936	570,504
Covered-employee payroll		30,193	31,335	33,343
Employer's total pension liability as a percentage of covered-employee payroll		2385.20%	1898.63%	1711.02%

# Notes:

Schedule is intended to show information for 10 years. However, recalculations of prior years are not required, and if prior years are not required in accordance with the current GASB standards, they should not be reported.

<sup>\*</sup>The amounts presented have a measurement date of the previous fiscal year end.

Required Supplementary Information (Unaudited)

Schedule of Changes in Total Pension Liability and Related Ratios for Single-Employer Pension Plans – ERS (Amounts in thousands)

The Schedule of Changes in the Total Pension Liability for Single-Employer Pension Plans presents the changes in the liability for the Employees' Retirement System of the Government of the Commonwealth of Puerto Rico (ERS) at June 30, 2021:

	_	2021*	2020* as restated	2019* as restated
Total pension liability:				
Service cost	\$	73,605	65,264	72,938
Interest		846,545	922,462	933,698
Effect of plan changes		(99,725)	<del>-</del>	(1,537,286)
Effect of economic/demographic gains(losses)		72,132	(311,625)	(891,346)
Effect of assumptions changes or inputs		3,636,204	1,006,069	(966,406)
Benefit payments	_	(1,321,794)	(1,323,448)	(1,321,140)
Net change in total pension				
liability		3,206,967	358,721	(3,709,542)
Total pension liability – beginning	_	24,810,011	24,451,290	28,160,832
Total pension liability – ending (a)	\$ _	28,016,978	24,810,011	24,451,290
Covered-employee payroll		2,419,956	2,551,657	2,777,507
Employer's total pension liability as a percentage of covered-employee payroll		1158%	972%	880%

# Notes:

Schedule is intended to show information for 10 years. However, recalculations of prior years are not required, and if prior years are not required in accordance with the current GASB standards, they should not be reported.

<sup>\*</sup>The amounts presented have a measurement date of the previous fiscal year end.

Required Supplementary Information (Unaudited)

Schedule of Changes in Total Other Postemployment Benefits Liability and Related Ratios for Single-Employer Pension Plans – TRS (Amounts in thousands)

The Schedule of Changes in the Total Other Postemployment Benefits Liability for Single-Employer Pension Plans presents the changes in the liability for the System of Annuities and Pensions for Teachers (TRS) at June 30, 2022:

	_	2021*	2020*	2019*	2018*
Total other postemployment benefits liability:					
Service cost	\$	_	_	_	_
Interest		14,616	16,409	16,166	14,621
Effect of plan changes		_	_	_	_
Effect of economic/demographic gains(losses)		(359)	(1,882)	3,914	(750)
Effect of assumptions changes or inputs		62,812	12,794	(13,242)	(39,718)
Benefit payments		(33,405)	(33,984)	(34,814)	(36,493)
Net change in total other postemployment					
benefits liability		43,664	(6,663)	(27,976)	(62,340)
Total other postemployment benefit liability – beginning		434,171	440,834	468,810	531,150
Total other postemployment benefits liability – ending (a)	\$	477,835	434,171	440,834	468,810
Covered-employee payroll		N/A	N/A	N/A	N/A
Employer's other postemployments benefits liability as a percentage of covered-employee payroll		N/A	N/A	N/A	N/A

# Notes:

Schedule is intended to show information for 10 years. However, recalculations of prior years are not required, and if prior years are not required in accordance with the current GASB standards, they should not be reported.

<sup>\*</sup>The amounts presented have a measurement date of the previous fiscal year end.

Required Supplementary Information (Unaudited)

Schedule of Changes in Total Other Postemployment Benefits Liability and Related Ratios for Single-Employer Pension Plans – JRS (Amounts in thousands)

The Schedule of Changes in the Total Other Postemployment Benefits Liability for Single-Employer Pension Plans presents the changes in the liability for the Retirement System for the Judiciary of the Commonwealth of Puerto Rico (JRS) at June 30, 2021:

	_	2021*	2020*	2019*	2018*
Total other postemployment benefits liability:					
Service cost	\$	257	207	238	290
Interest		230	244	252	217
Effect of plan changes		_	_	_	_
Effect of economic/demographic gains(losses)		(21)	(128)	(622)	(48)
Effect of assumptions changes or inputs		1,177	234	(223)	(665)
Benefit payments	_	(343)	(332)	(337)	(336)
Net change in total other postemployment					
benefits liability		1,300	225	(692)	(542)
Total other postemployment benefits liability – beginning		6,488	6,263	6,955	7,497
Total other postemployment benefits liability – ending (a)	\$	7,788	6,488	6,263	6,955
Covered-employee payroll		30,193	31,335	33,343	31,829
Employer's other postemployment benefits liability as a percentage of covered-employee payroll		25.80%	20.71%	18.78%	21.85%

# Notes:

Schedule is intended to show information for 10 years. However, recalculations of prior years are not required, and if prior years are not required in accordance with the current GASB standards, they should not be reported.

<sup>\*</sup>The amounts presented have a measurement date of the previous fiscal year end.

Required Supplementary Information (Unaudited)

Schedule of Changes in Total Other Postemployment Benefits Liability and Related Ratios for Single-Employer Pension Plans – ERS (Amounts in thousands)

The Schedule of Changes in the Total Other Postemployment Benefits Liability for Single-Employer Pension Plans presents the changes in the liability for the Employees' Retirement System of the Government of the Commonwealth of Puerto Rico (ERS) at June 30, 2021:

		2020*				
		2021*	as restated	2019*	2018*	
Total other postemployment benefits liability:						
Service cost	\$			_		
Interest		27,859	31,271	33,689	31,158	
Effect of plan changes				_		
Effect of economic/demographic gains(losses)		(5,820)	4,817	(16,420)	(11,374)	
Effect of assumptions changes or inputs		88,195	22,997	(26,209)	(197,793)	
Benefit payments	_	(68,078)	(68,893)	(69,577)	(73,482)	
Net change in total other postemployment						
benefits liability		42,156	(9,808)	(78,518)	(251,491)	
Total other postemployment benefit liability – beginning		831,101	840,909	919,427	1,170,918	
Total other postemployment benefits liability – ending (a)	\$	873,257	831,101	840,909	919,427	
Covered-employee payroll		N/A	N/A	N/A	N/A	
Employer's other postemployments benefits liability as a percentage of covered-employee payroll		N/A	N/A	N/A	N/A	

#### Notes:

Schedule is intended to show information for 10 years. However, reclculations of prior years are not required, and if prior years are not required in accordance with the current GASB standards, they should not be reported.

<sup>\*</sup>The amounts presented have a measurement date of the previous fiscal year end.

Required Supplementary Information – Unaudited

Schedule of Revenue and Expenditures – Budget and Actual –

Budgetary Basis - General Fund

Year ended June 30, 2021

(In thousands)

	_	Original budget	Amended budget	Actual
Revenue:				
Income taxes	\$	4,448,122	4,818,586	5,545,007
Sales and use taxes		2,105,053	2,340,546	2,621,204
Excise taxes		2,480,752	2,983,954	3,170,913
Property taxes		4,216	2,675	2,817
Other taxes		67,261	12,721	11,216
Charges for services		66,574	61,404	98,787
Revenue from component units		20,642	8,183	18,590
Intergovernmental		214,170	213,899	367,454
Other	_	126,828	123,989	102,888
Total revenue	_	9,533,618	10,565,956	11,938,876
Expenditures – current:				
General government		1,891,460	2,216,306	1,739,663
Public safety		2,189,721	2,199,848	2,118,158
Health		1,068,237	1,070,468	1,061,613
Public housing and welfare		502,280	498,054	525,035
Education		3,242,840	3,143,914	3,129,564
Economic development		938,753	1,529,074	1,432,129
Intergovernmental	_	211,899	137,527	139,623
Total expenditures Excess (deficiency) of revenue	_	10,045,190	10,795,191	10,145,785
over expenditures	_	(511,572)	(229,235)	1,793,091
Other financing sources:				
Transfer in from Lotteries Fund		42,096	31,227	102,860
Total other financing sources	_	42,096	31,227	102,860
Excess (deficiency) of revenue and other financing s over expenditures.	ources	s (469,476)	(198,008)	1,895,951

Notes to Required Supplementary Information (Unaudited)

June 30, 2021

#### (1) Changes of Benefit Terms and Assumptions

On August 23, 2017, the Governor of the Commonwealth signed into law the Act to Guarantee the Payment to Our Pensioners and Establish New Plan Defined Contributions for Public Servants (Act No. 106-2017). Act No 106-2017 established the pay as you go mechanism effective July 1, 2017, for all the Commonwealth's pension plans. Accordingly, no assets are accumulated in a qualifying trust.

#### Changes in assumptions

In the revised June 30, 2020, actuarial valuation, there was a decrease relating to the discount rate from 3.50% in 2019 to 2.21% in 2020.

In the revised June 30, 2019, actuarial valuation, there was a decrease relating to the discount rate from 3.87% in 2018 to 3.50% in 2019.

In the revised June 30, 2018, actuarial valuation, there was an increase relating to the discount rate from 3.58% in 2017 to 3.87% in 2018.

In the revised June 30, 2017, actuarial valuation, there was an increase relating to the discount rate from 2.85% in 2017 to 3.58% in 2017.

# (2) Budgetary Control

The Governor is constitutionally required to submit to the Legislature an annual balanced budget of the Commonwealth for the ensuing fiscal year. The annual budget is prepared by the PROMB and takes into consideration the advice provided by the PRPB (annual economic growth forecasts and four-year capital improvements plan), the DOT (revenue estimates, accounting records, and the comprehensive annual financial report), FAFAA (the fiscal agent), and other governmental offices and agencies. Section 7 of Article VI of the Constitution of Puerto Rico provides that "the appropriations made for any fiscal year shall not exceed the total revenue, including available surplus, estimated for the said fiscal year, unless the imposition of taxes sufficient to cover the said appropriations is provided by law."

The annual budget, which is developed utilizing elements of program budgeting, includes an estimate of revenue and other resources for the ensuing fiscal year under: (i) laws existing at the time the budget is submitted and (ii) legislative measures proposed by the Governor and submitted with the proposed budget, as well as the Governor's recommendations as to appropriations that in his judgment are necessary, convenient, and in conformity with the four -year capital improvements plan adopted by the PRPB.

The Legislature may amend the budget submitted by the Governor but may not increase any items so as to cause a deficit without imposing taxes or identifying other sources of revenue to cover such deficit. Upon passage by the Legislature, the budget is referred to the Governor who may decrease or eliminate any line item but may not increase or insert any new line item in the budget. The Governor may also veto the budget in its entirety and return it to the Legislature with his objections. The Legislature, by two-thirds majority in each house, may override the Governor's veto. If a budget is not adopted prior to the end of the fiscal year, the annual budget for the preceding fiscal year, as approved by the Legislature and the Governor. This permits the Commonwealth to continue making payments for its operating and other expenses until the new budget is approved. The appropriated annual budget for fiscal year 2020 (including other financing sources) amounted to approximately \$7.8 billion, including several special budget appropriations to the General Fund made by the Legislature throughout the year which amounted to approximately \$2.2 billion.

The PROMB has authority to amend the budget within a department, agency, or government unit without legislative approval.

Notes to Required Supplementary Information (Unaudited)

June 30, 2021

PROMESA has significantly changed the approval process for the Commonwealth's general fund budget. After fiscal year 2017 the process to approve the budget is controlled by the Oversight Board. The Oversight Board submits to the Governor a notice delineating a schedule for the development, submission, approval, and certification of proposed budgets to be submitted by the Governor and the Legislature to the Oversight Board for its approval. The Oversight Board, at its discretion, is responsible for determining the number of fiscal years to be covered by the budget submission.

The Oversight Board is responsible for submitting revenue estimates for the period covered by the proposed budgets to the Governor and Legislature for use by the Governor in developing budgets to be submitted for review and approval to the Oversight Board. The bill outlines three means by which a proposed budget could be approved.

- Budget Submission by Governor. If the Oversight Board determines that the proposed budget is
  compliant with the applicable fiscal plan, then the bill would allow the Oversight Board to approve the
  proposed budget and submit it to the Legislature for approval. If the proposed budget is found to be
  non-compliant with the applicable fiscal plan, then the bill would allow the Oversight Board to issue a
  "notice of violation" which would include recommendations to correct the deficiencies.
- Oversight Board Budget. Should the Governor fail to submit a compliant budget then the bill would permit the Oversight Board to develop and submit to the Governor and Legislature a revised compliant budget for the territory, and only to the Governor in the case of a territorial instrumentality.
- Budget Adopted by Legislature. The bill would direct the Legislature to adopt a proposed budget for submission to the Oversight Board. If the proposed budget is found to be non-compliant with the applicable fiscal plan, then the Oversight Board may issue a "notice of violation" which includes recommendations to correct the deficiencies.
- Oversight Board Budget. Should the Legislature fail to submit a compliant budget then the bill would allow the Oversight Board to develop and submit to the Governor and Legislature a revised compliant budget for the territory.
- Certification of Budget as Compliant. Under provisions of the bill, if the Governor and Legislature
  approve a territorial budget that is compliant, or if the Governor develops a budget for the Commonwealth
  that is compliant with the applicable fiscal plan, then the Oversight Board could issue a certificate of
  compliance. If the Governor and Legislature fail to develop and approve a budget that would be
  compliant, then the Oversight Board could develop and submit a budget to the Governor and Legislature
  and such budget would be deemed approved by the Governor and the Legislature. In the case of a
  territorial instrumentality, only the Governor could submit a proposed budget for review by the Oversight
  Board.
- Budget jointly developed by the Oversight Board, the Governor, and Legislature. The bill would allow the Oversight Board, the Governor, and the Legislature to work collaboratively to develop a consensus budget for the territorial government. In the case of a territorial instrumentality, the bill would allow the Oversight Board and the Governor to work collaboratively to develop a budget.

For budgetary purposes, encumbrance accounting is used. The encumbrances (that is, purchase orders and contracts) are considered expenditures when a commitment is made. For U.S. GAAP reporting purposes, encumbrances outstanding at year-end are reported within the restricted, committed, assigned, and unassigned fund balance classifications and do not constitute expenditures or liabilities on a U.S. GAAP basis because the commitments will be honored during the subsequent year. The unencumbered balance of any appropriation of the General Fund at the end of the fiscal year lapses immediately. Appropriations, other than in the General Fund, are continuing accounts for which the Legislature has authorized that an unspent

Notes to Required Supplementary Information (Unaudited)

June 30, 2021

balance from the prior year be carried forward and made available for current spending. In addition, for budgetary purposes, revenue is recorded when cash is received.

During any fiscal year in which the resources available to the Commonwealth are insufficient to cover the appropriations approved for such year, the Governor may take administrative measures to reduce expenses and submit to both houses of the Legislature a detailed report of any adjustment necessary to balance the budget, or make recommendations to the Legislature for new taxes or authorize borrowings under provisions of existing legislation or take any other necessary action to meet the estimated deficiency. Any such proposed adjustments must give effect to the "priority norms" established by law for the disbursement of public funds in the following order of priority: (i) the payment of the interest on and amortization requirements for public debt (Commonwealth general obligations and guaranteed debt for which the Commonwealth's guarantee has been exercised); (ii) the fulfillment of obligations arising out of legally binding contracts, court decisions on eminent domain, and other unavoidable obligations to protect the name, credit, and full faith of the Commonwealth; (iii) current expenditures in the areas of health, protection of persons and property, education, welfare, and retirement systems; and (iv) all other purposes.

In addition, the Legislature may direct that certain revenue be retained and made available for spending within a specific appropriation account. Generally, expenditures may not exceed the level of spending authorized for an individual department. However, the Commonwealth is statutorily required to pay debt service, regardless of whether such amounts are appropriated. Appropriations are enacted for certain departments, agencies, and government units included in the General Fund.

For these funds, a schedule of revenue and expenditures – budget and actual budgetary basis – General Fund is included. Appropriations for capital projects are made for each bond issue and the authorization continues for the expected construction period.

The PROMB has the responsibility to ensure that budgetary spending control is maintained on an individual department basis. The PROMB may transfer part or all of any unencumbered balance within a department to another department subject to legislative approval. Budgetary control is exercised through the Puerto Rico Integrated Financial Accounting System (PRIFAS). PRIFAS ensures that encumbrances or expenditures are not processed if they exceed the department's total available spending authorization, which is considered its budget. The legal level of budgetary control is at the individual department level for General Fund expenditures, principal, and interest due for the year for the debt service fund, and by bond authorization for capital expenditures.

Notwithstanding the foregoing, the enactment of PROMESA (as discussed in Note 3) created an Oversight Board with the power to review and approve budgets for the Commonwealth and its instrumentalities. Under PROMESA, a fiscal plan for each covered entity must be certified by the Oversight Board before the Commonwealth can propose any fiscal year budgets. All budgets proposed after the enactment of PROMESA must be certified by the Oversight Board as being consistent with the applicable certified fiscal plan. For additional information on the budget certification process under PROMESA, refer to Note 3.

#### (3) Statutory (Budgetary) Accounting

The Commonwealth's budget is adopted in accordance with a statutory basis of accounting, which is not in accordance with U.S. GAAP. Revenue is generally recognized when cash is received. Income tax revenues are reduced for the amount of income tax refunds paid during the year and claimed but unpaid at year end. Short-term and long-term borrowings may be used to finance budgetary excess of expenditures over revenue. Expenditures are generally recorded when the related expenditure is incurred or encumbered. Encumbrances generally lapse the year following the end of the fiscal year when the encumbrance was established, as established by Act No. 123-2001. Unencumbered appropriations lapse at year-end. Amounts

Notes to Required Supplementary Information (Unaudited)
June 30, 2021

required for settling claims and judgments against the Commonwealth and certain other liabilities are not recognized until they are encumbered or otherwise processed for payment.

Under the statutory basis of accounting, the Commonwealth uses encumbrance accounting to record the full amount of purchase orders, contracts, and other commitments of appropriated resources as deductions from the appropriation prior to actual expenditure. In the governmental funds, encumbrance accounting is a significant aspect of budgetary control.

The schedule of revenue and expenditures – budget and actual – budgetary basis – General Fund only presents the information for the General Fund for which there is a legally adopted budget, as required by U.S. GAAP. For a reconciliation of the statement of revenue and expenditures – budget and actual – budgetary basis – General Fund with the statement of revenue, expenditures, and changes in fund balances (deficit) for the General Fund, refer to Note 5 to Required Supplemental Information. The Special Revenue Funds do not have a legally mandated budget.

# (4) Budget/U.S. GAAP Reconciliation

Because accounting principles applied for purposes of developing data on a budgetary basis differ significantly from those used to present financial statements in conformity with U.S. GAAP, a reconciliation of entity, timing, and basis differences in the excess (deficiency) of revenue and other financing sources over expenditures and other financing uses for the year ended June 30, 2021, is presented below for the General Fund (in thousands):

Excess of revenue and other financing sources under expenditures and	
other financing uses – budgetary basis	\$ 1,895,951
Entity differences–excess of revenues and other financing sources over	
expenditures and other financing uses for:	
Nonbudgeted funds	(1,923,208)
Inclusion of agencies with independent treasuries	(128,689)
Timing differences:	
Adjustment for encumbrances	312,115
Current year expenditures against prior year encumbrances	(292,844)
Basis of accounting differences:	
Revenue accrual adjustment	(325,920)
Expenditures accrual adjustments	 3,294,206
Excess of revenue and other financing sources over	
expenditures and other financing uses – U.S. GAAP basis	\$ 2,831,611

See accompanying independent auditors' report.

General Fund
Year ended June 30, 2021
(In thousands)

The General Fund is the primary operating fund of the Commonwealth. The General Fund is used to account for and report all financial resources received and used for those services traditionally provided by a government, which are not required legally or by sound financial management to be accounted for in another fund. Included are transactions for services such as general government, public safety, health, public housing and welfare, education, and economic development. Following is the supplemental schedule of expenditures – budget and actual – General Fund (budgetary basis).

# COMBINING AND INDIVIDUAL FUND FINANCIAL STATEMENTS AND SCHEDULES

# Supplemental Schedule of Expenditures by Agency – Budget and Actual Budgetary Basis – General Fund

Year ended June 30, 2021

(In thousands)

	Original budget	Amended budget	Actual
Expenditures – Current:			
General government:			
Senate of Puerto Rico	\$ 27,397	27,666	27,666
House of Representatives of Puerto Rico	35,481	35,866	35,866
Comptroller's Office	43,387	43,387	43,387
Governor's Office	17,973	17,973	15,395
Office of Management and Budget (1)	274,902	687,666	20,640
Planning Board	12,235	12,855	12,581
Department of State	15,146	15,146	15,296
Department of the Treasury (1)	1,231,907	1,084,832	1,261,331
Office of the Administration and Transformation of Human Resources	3,231	3,231	3,090
Commonwealth Elections Commission	50,849	52,499	63,725
Federal Affairs Administration	2,871	2,871	2,809
General Services Administration	15,975	15,975	16,799
Civil Rights Commission	859	859	814
Office of the Citizen's Ombudsman	3,132	3,132	3,135
Government Ethics Board	9,112	9,193	9,193
Legislative Affairs Office	7,269	7,349	7,349
Office of the Superintendent of the Capitol	8,908	9,037	9,221
Comptroller's Special Reports Joint Commission	258	260	191
Legislative Donation Commission	21,590	21,598	21,620
Corporation "Enlace" Caño Martín Peña	14,543	14,543	14,369
Puerto Rico Statistics Institute	1,704	1,711	1,711
Office for the Governmental's Integrity and Efficiency	7,492	7,166	7,124
Retirement Board of the Government of Puerto Rico	8,624	52,935	52,943
Financial Oversight and Management Board for Puerto Rico	57,625	57,625	57,625
Contributions to Political Parties	5,200	5,200	4,322
Public Buildings Authority	<del></del>	11,939	17,988
Office of Elections Comptroller	2,702	2,702	2,713
Public Service Regulatory Board	8,555	8,555	8,299
Appellative Board of the Personnel System Administration	2,533	2,533	2,472
Total general government	1,891,460	2,216,305	1,739,674
Public safety:  Puerto Rico General Court of Justice	222 209	222 200	224 060
Civil Defense	322,398	322,398	321,868
Commission of Investigation, Processing and Appeals Board	6,809 482	9,755 482	22,940 457
Department of Justice	118,633	118,710	115,014
Puerto Rico Police Bureau	1,123,101	1,122,709	1,040,026
Puerto Rico Firefighters Bureau	77,214	77,214	73,964
Special Investigations Bureau	4,412	4,788	4,565
Puerto Rico National Guard	18,905	31,022	22,251
Consumer Affairs Department	11,526	11,526	11,502
Puerto Rico Public Safety Bureau	22,048	18,726	29,534
Department of Correction and Rehabilitation	386,857	385,182	360,943
Parole Board	2,467	2,467	2,493
Forensic Sciences Institute	15,733	15,733	20,575
Special Prosecutor Panel	3,088	3,088	3,088
Bureau of Emergency Services 9-1-1	<del>-</del>		11,333
Correctional Health	51,751	51,751	52,276
Medical Emergencies Service	24,297	24,297	25,329
Total public safety	2,189,721	2,199,848	2,118,158

# Supplemental Schedule of Expenditures by Agency – Budget and Actual Budgetary Basis – General Fund

Year ended June 30, 2021

(In thousands)

Original Amended budget budget	Actual
Health:	
Department of Health \$ 578,534 532,007	461,141
Puerto Rico Medical Services Administration 38,936 56,511	90,942
Mental Health and Drug Addiction Services Administration 108,996 108,996	107,005
Puero Rico Diabetes Center 338 338	338
Cardiovascular Center Corporation of Puerto Rico and the Caribbean — 7,953	3,040
State Insurance Fund Corporation — — —	669
Puerto Rico Health Insurance Administration 330,974 354,204	330,974
University of Puerto Rico Comprehensive Cancer Center	67,504
1,068,2371,070,468	1,061,613
Public housing and welfare:	
Puerto Rico Office for Socioeconomic and Community Development 5,533 5,533	17,285
Department of Labor and Human Resources 40,803 40,803	31,479
Labor Relations Board 965 965	961
Department of Housing 40,323 40,323	75,762
Department of Recreation and Sports 35,186 35,186	34,505
Administration for the Horse Racing Sport and Industry — — — —	48
Women's Affairs Commission 2,014 2,696	2,703
Public Housing Administration 5,712 508	415
Office of the Veteran's Ombudsman 2,462 2,462	2,379
Department of Family 44,640 44,640	44,428
Family and Children Administration 183,308 183,308	176,279
Minors Support Administration 11,991 14,623	11,080
Vocational Rehabilitation Administration 24,614 24,614	24,885
Social Economic Development Administration 89,891 87,391	90,188
Office of the Disabled Persons Ombudsman 1,685 1,685	1,515
Office for Elderly Affairs 2,689 2,838	2,734
Company for the Integral Development of the Península de Cantera 577 592	592
Patient Ombudsman 1,750 1,750	1,621
Administration for the Care and Development of the Childhood 8,137 8,137	6,176
502,280498,054	525,035
Education:	
Department of Education 2,603,098 2,541,537	2,527,406
Institute of Puerto Rican Culture 16,736 16,736	13,494
Puerto Rico School of Plastics Arts 2,508 2,508	2,508
State Office for Historic Preservation 1,941 2,007	1,877
University of Puerto Rico 603,163 565,409	566,174
Musical Arts Corporation 5,123 5,123	5,123
Fine Arts Center Corporation 5,515 5,515	7,892
Puerto Rico Public Broadcasting Corporation — 323	323
Puerto Rico Conservatory of Music Corporation 4,756 4,756	4,756
3,242,8403,143,914	3,129,553

Supplemental Schedule of Expenditures by Agency – Budget and Actual Budgetary Basis – General Fund

Year ended June 30, 2021

(In thousands)

	_	Original budget	Amended budget	Actual
Economic development:				
Department of Transportation and Public Works	\$	144,036	146,635	142,674
Department of Natural and Environmental Resources		91,325	92,326	89,489
Department of Agriculture		34,264	38,622	39,297
Cooperative Enterprises Development Administration		1,649	1,649	1,215
Department of Economic Development and Commerce		13,181	48,483	48,977
Agricultural Enterprises Development Administration		69,726	69,726	69,459
Environmental Quality Board		_	_	3,808
Information and Technology Communication Office		69,700	69,200	39,792
Ponce Ports Authority		951	951	951
Puerto Rico Gaming Commission		2,240	2,240	2,643
Puerto Rico Electric Power Authority		17,279	767,279	782,430
Puerto Rico Infrastructure Financing Authority		2,945	3,925	3,925
Puero Rico Highway and Transportation Authority		281,467	59,067	600
Puerto Rico Industrial Development Company		_	16,568	16,568
Puerto Rico Industrial Comission		_	116	
Puerto Rico Housing Finance Authority		8,229	8,229	8,229
Puerto Rico Integrated Transportation Authority		44,831	45,915	45,868
Puerto Rico Land Authority		_	18,632	18,632
Permits Management Office		_	_	275
Puerto Rico Ports Authority		40,000	40,000	49,090
Puerto Rico Fiscal Agency and Financial Advisory Authority		86,256	67,737	50,471
Puerto Rico Public Partnership Authority		15,503	14,603	13,026
Culebra Conservation and Development Authority		260	260	261
Ports of Americas Authority		1,557	1,557	1,557
Local Redevelopment Authority of the Lands and Facilities of Naval Station Roosevelt Roads		13,354	13,354	892
Puerto Rico Convention Center District Authority	_		2,000	2,000
Total economic development		938,753	1,529,074	1,432,129
Intergovernmental – Municipal Services Administration		211,899	137,527	139,623
Total expenditures	\$ _	10,045,190	10,795,190	10,145,785

<sup>(1)</sup> As a department and a fiscal agent.

Nonmajor Governmental Funds Year ended June 30, 2021 (In thousands)

#### **Special Revenue Funds**

Special revenue funds are used to account for and report the proceeds of specific revenue sources that are restricted or committed to expenditure for specified purposes other than debt service or capital projects. Other resources (investment earnings and transfers from other funds, for example) also may be reported in the fund if those resources are restricted, committed, or assigned to the specified purpose of the fund.

### (1) Public Buildings Authority Special Revenue Fund

The operating fund of the Public Buildings Authority, a blended component unit, used to account for the operation, maintenance, equipment replacement, and other extraordinary operation and maintenance costs of the buildings and facilities that, when constructed, are leased to the Commonwealth's Primary Government agencies.

### (2) Puerto Rico Fiscal Agency and Finance Advisory Authority's Special Revenue Fund

The special revenue fund of the Puerto Rico Fiscal Agency and Finance Advisory Authority, a blended component unit, is used to account for the moneys received from the Commonwealth for the purpose of overseeing compliance with the certified budget and fiscal plan pursuant to the PROMESA Act of 2016; revise matters including, but not limited to, agreements, transactions, and regulations of the agencies and instrumentalities of the Commonwealth; enter into a creditors' agreement, and/or renegotiate or restructure the public debt, in whole or in part, or any other debt issued by any Government body.

### (3) Puerto Rico Infrastructure Financing Authority's Special Revenue Fund

The special revenue fund of the Puerto Rico Infrastructure Financing Authority, a blended component unit, is used to account principally for the moneys received by the Commonwealth, up to \$117 million, of certain federal excise taxes levied on rum and other articles produced in Puerto Rico and sold in the United States, which are collected by the U.S. Treasury and returned to the Commonwealth. Under Act No. 44-1988, as amended, the Commonwealth conditionally allocates to this fund the first \$117 million of these federal excise taxes reimbursed, which are subsequently transferred to the Puerto Rico Infrastructure Financing Authority's Debt Service Fund to provide for the debt service of its special tax revenue bonds.

### (4) Ponce Authority's Special Revenue Fund

The special revenue fund of Ponce Authority, a blended component unit, is used to account for its remaining legal and certain other administrative requirements resulting after the transfer of all rights and duties to Ponce Ports Authority. The main purpose of the Ponce Authority was the planning, development, and construction of a large-scale container terminal in the city of Ponce, Puerto Rico.

### (5) Special Communities Perpetual Trust's Special Revenue Fund

The special revenue fund of the Special Communities Perpetual Trust, a blended component unit, is used to account for the moneys received from the Governmental Development Bank, through a line of credit financing and cash contributions, upon inception of the Special Communities Perpetual Trust. The financial resources received by this fund are used to carry out development projects that address the infrastructure and housing needs of certain under privileged communities.

#### (6) Puerto Rico System of Annuities and Pension for Teachers

The special revenue fund of the Puerto Rico System of Annuities and Pension for Teachers, a blended component unit, is used to account for the unliquidated assets that are pending to be transferred to the Commonwealth's General Fund.

Nonmajor Governmental Funds Year ended June 30, 2021 (In thousands)

### (7) Retirement System of the Judiciary of the Commonwealth of Puerto Rico

The special revenue fund of the Retirement System of the Judiciary of the Commonwealth of Puerto Rico, a blended component unit, is used to account for the unliquidated assets that are pending to be transferred to the Commonwealth's General Fund.

### (8) The Children's Trust Special Revenue Fund

The special revenue fund of the Children's Trust, a blended component unit, is used to account for the money received by the Commonwealth from a global settlement agreement dated November 23, 1998, between certain tobacco companies and certain states, territories, and other jurisdictions of the United State of America, including the Commonwealth. The financial resources received by this fund are used to carry out projects aimed at promoting the well-being of children and youth of Puerto Rico.

### (9) University of Puerto Rico Comprehensive Cancer Center's Special Revenue Fund

The special revenue fund of the University of Puerto Rico Comprehensive Cancer Center, a blended component unit, is used to account for the moneys received from the Commonwealth and certain other grants from both the private sector and the Federal government, to execute public policy related to the prevention, orientation, investigation, and treatment of cancer in Puerto Rico.

#### **Debt Service Funds**

The debt service funds are used to account for and report financial resources that are restricted, committed, or assigned to expenditure for principal and interest, and related costs other than bonds payable from operations of proprietary fund types, pension trust funds, and discretely presented component units. Long-term debt and interest due on July 1 of the following year are accounted for as a fund liability if resources are available as of June 30 for its payment.

### (3) Public Buildings Authority Debt Service Fund

A blended component unit engaged in the construction and/or acquisition of building facilities for lease mainly to the Primary Government agencies. Its debt service fund is used to account for the financial resources that are restricted, committed, or assigned to expenditure for the payment of revenue bonds and other liabilities incurred to finance the construction of the buildings and facilities.

### (4) Puerto Rico Infrastructure Financing Authority's Debt Service Fund

The debt service fund of the Puerto Rico Infrastructure Financing Authority accounts for the financial resources that are restricted to expenditure for the payment of interest and principal on its special tax revenue bonds. These resources are received from operating transfers from the Puerto Rico Infrastructure Financing Authority Special Revenue Fund.

### (5) Puerto Rico Maritime Shipping Authority Debt Service Fund

This is the remainder of a former shipping company owned by the Commonwealth. Its debt service fund is used to account for the financial resources that are restricted for the payment of the long-term liability that resulted from the sale of its marine operations. This fund is mainly subsidized by appropriations and operating transfers from the General Fund.

Nonmajor Governmental Funds Year ended June 30, 2021 (In thousands)

### (4) The Children's Trust Debt Service Fund

The debt service fund of The Children's Trust accounts for the financial resources that are restricted, committed, or assigned to expenditure for the payment of interest and principal on long-term obligations financed with moneys to be received by the Commonwealth from the global settlement agreement signed by certain tobacco companies.

### **Capital Projects Funds**

Capital project funds are used to account for and report financial resources that are restricted, committed, or assigned to expenditure for capital outlays, including the acquisition or construction of capital facilities and other capital assets not being financed by the Public Buildings Authority's Capital Projects Fund, the Puerto Rico Infrastructure Financing Authority's Capital Project Fund, proprietary fund types, pension trust funds, and discretely presented component units.

### (1) Commonwealth of Puerto Rico Capital Project Fund

These funds present the activities of the capital improvements program of the Commonwealth, financed with the proceeds of the general obligation bonds.

### (2) Public Buildings Authority's Capital Projects Fund

The Public Buildings Authority's capital projects fund is used to account for and report financial resources that are restricted, committed, or assigned to expenditure for capital outlays, including the acquisition or construction of capital facilities and other capital assets not financed by proprietary fund types, pension trust funds, and discretely presented component units.

#### (3) Puerto Rico Infrastructure Financing Authority's Capital Projects Fund

The Puerto Rico Infrastructure Financing Authority's capital projects fund is used to account for and report financial resources that are restricted, committed, or assigned for the acquisition or construction of capital assets and capital improvements, not financed by proprietary fund types, pension trust funds, and discretely presented component units.

# Combining Balance Sheet – Nonmajor Governmental Funds

June 30, 2021

(In thousands)

						Special Revenue				
	_	Public Buildings Authority	Puerto Rico Fiscal Agency and Financial Advisory Authority	Puerto Rico Infrastructure Financing Authority	Ponce Authority	Puerto Rico Systems of Annuities and Pensions for Teachers	Retirement System of the Judiciary of the Commonwealth of Puerto Rico	Special Communities Perpetual Trust	The Children's Trust	University of Puerto Rico Comprehensive Cancer Center
Assets:										
Cash and cash equivalents in commercial banks	\$	80,620	102,577	12,307	469	128,469	17	_	10,538	17,413
Investments			_	_	_	4,896	_	_	_	_
Receivables – net:										
Intergovernmental		_	_	_	_	_	_	_	_	1,819
Accounts		_	178	338	_	_	_	_	_	8,535
Loans		_	_	_	_	130,069	78	_	_	_
Other		466	_	23	_	4,188	_	_	_	62
Due from:										
Other funds		_	_	43,378	415	<del>-</del>	<del></del>	_	_	_
Other governmental entities			297	_	63	<del>-</del>	<del></del>	_	_	_
Other assets		1,131	_	_	_	<del>-</del>	<del></del>	_	_	1,109
Restricted assets:										
Cash and cash equivalents in commercial banks		_	4,657	145,208	_	<del>-</del>	35,005	1,117	_	52,244
Investments		_	_	_	_	<del>-</del>	<del></del>	_	_	_
Due from other funds		_	_	_	_	<del>-</del>	<del></del>	210	_	_
Due from other governmental entities		_	_	_	_	<del>-</del>	_	531	_	_
Other		_	_	984	_	_	_	4	_	_
Real estate held for sale or future development	_									
Total assets	\$ _	82,217	107,709	202,238	947	267,622	35,100	1,862	10,538	81,182
Liabilities, deferred outflow of resources, and fund balances (deficit):										
Accounts payable and accrued liabilities  Due to:	\$	8,742	32,318	73,170	933	2,558	_	20,696	84	6,631
Other funds		_	_	18,967	4,022	_	_	_	_	_
Component units			_	14,646	, <u> </u>	_	_	_	_	1,579
Other governmental entities		2,637	_	2,257	28	_	_	15	_	_
Interest payable		15,992	_		_	_	_	_	_	43,138
Unearned revenue		1,099	1,336	_	_	_	_	_	_	· —
Notes payable to GDB		48,821	, <u> </u>	_	1,700	_	_	_	_	_
Commonwealth appropriation bonds		· —	_	_	_	_	_	_	_	_
General obligation and revenue bonds	_									
Total liabilities	_	77,291	33,654	109,040	6,683	2,558		20,711	84	51,348
Deferred inflow of resources:										
Global tobacco settlement agreement			_	_	_	_	_	_		_
Total deferred inflow of resources	_									
Fund balances:	_									
Restricted for:										
Education		_	_	_	_	265,064	_	_	_	_
Public Safety		_	_	_	_	_	35,100	_	_	_
Debt service		_	_	_	_	_	_	_	_	_
Capital projects		_	_	_	_	_	_	_	_	_
Health		_	_	_	_	_	_	_	_	27,563
Committed to:										
Public housing and welfare		_	_	_	_	_	_	_	10,089	_
Capital projects		_	_	_	_	_	_	_	_	2,271
Assigned to:										
Public housing and welfare		_	_	_	_	<del>-</del>	<del>-</del>	_	_	_
Capital projects		4,926	_	93,198	_	<del>-</del>	_	_	_	_
General Government		_	74,055	_	<del>_</del>	_	_	_	_	_
Unassigned (deficit)	_				(5,736)			(18,849)	365	
Total fund balances (deficit)	_	4,926	74,055	93,198	(5,736)	265,064	35,100	(18,849)	10,454	29,834
Total liabilities, deferred inflow of resources, and fund balances (deficit)	\$_	82,217	107,709	202,238	947	267,622	35,100	1,862	10,538	81,182

# Combining Balance Sheet – Nonmajor Governmental Funds

June 30, 2021

(In thousands)

			Debt S	Service			Capital Projects			
	Th	ne Children's Trust	Public Buildings Authority	Puerto Rico Infrastructure Financing Authority	Puerto Rico Maritime Shipping Authority	Commonwealth of Puerto Rico	Public Buildings Authority	Puerto Rico Infrastructure Financing Authority	Eliminations	Total Nonmajor Governmental Funds
Assets:										
Cash and cash equivalents in commercial banks	\$	_	_	_	_	_	_	_	_	352,410
Investments		_	_	_	_	_	_	_	_	4,896
Receivables – net:										
Intergovernmental		_	_	_	_	_	_	_	_	1,819
Accounts		_	_	_	_	710	_	_	_	9,761
Loans		<del>_</del>	_	_	_	_	_	_	_	130,147
Other		37,018	_	_	_	_	_			41,757
Due from:				•				0.055	(0.050)	40.700
Other funds		_	_	3	_	_	_	3,055	(3,058)	43,793
Other governmental entities		_	_	_	_	_	_	_	_	360
Other assets										2,240
Restricted assets:			12.020	<b>5</b> 2		47.164	00.450	10 E0C		400 444
Cash and cash equivalents in commercial banks Investments		107.040	12,930	53	_	47,164	88,450	13,586	_	400,414
Due from other funds		107,049	_	_	_	_	_	<del></del>	<del></del>	107,049 210
Due from other funds  Due from other governmental entities		_	_	_	_	_	_	_	_	531
Other		442	_	_	_		_	_	<u> </u>	1,430
Real estate held for sale or future development		<del></del>	_	_	_	1,854	_	_	_	1,854
Total assets	\$	144,509	12,930	56		49,728	88,450	16,641	(3,058)	1,098,671
Liabilities, deferred outflow of resources, and fund	<del></del>									
balances (deficit):	Φ			40	7	0.40	0.500	40.044		474.054
Accounts payable and accrued liabilities	\$	_	_	10	7	342	9,522	16,641	_	171,654
Due to: Other funds									(3,058)	19,931
Component units		_	_	_	_	_	_	_	(3,030)	16,225
Other governmental entities		_	_	<u> </u>	7	_	_	_	_	4,944
Interest payable		_	923,071	388,378	41,023	_	_	_	_	1,411,602
Unearned revenue			525,071 —	300,370 —	41,025 —	_				2,435
Notes payable to GDB						_				50,521
Commonwealth appropriation bonds				570						570
General obligation and revenue bonds		_	322,756	310,195	_	_	_	_	_	632,951
Total liabilities			1,245,827	699,153	41,037	342	9,522	16,641	(3,058)	2,310,833
Deferred inflow of resources:			1,243,627	099,133	41,037	342	9,322	10,041	(3,036)	2,310,633
Global tobacco settlement agreement		37,018							<u></u>	37,018
•										
Total deferred inflow of resources		37,018								37,018
Fund balances:										
Restricted for:										
Education		_	_	_	_	_	_	_	_	265,064
Public safety		_	_	_	_	_	_	_	_	35,100
Debt service		107,491	_	_	_	_	_	_	_	107,491
Capital projects		_	_	_	_	49,386	78,928	_	_	128,314
Health		_	_	_	_	_	_	_	_	27,563
Committed to:										40.000
Public housing and welfare		_	_	_	_	_	_	_	_	10,089
Capital projects		_	_	_	_	_	_	_	_	2,271
Assigned to:										00.404
Capital projects										98,124
General Government		_	(4 000 007)	— (600.007)	(44.007)	_	_	_	_	74,055
Unassigned (deficit)			(1,232,897)	(699,097)	(41,037)					(1,997,251)
Total fund balances (deficit)		107,491	(1,232,897)	(699,097)	(41,037)	49,386	78,928			(1,249,180)
Total liabilities, deferred inflow of resources, and fund balances (deficit)	\$	144,509	12,930	56		49,728	88,450	16,641	(3,058)	1,098,671

Combining Statement of Revenue, Expenditures, and Changes in Fund Balances – Nonmajor Governmental Funds

Year ended June 30, 2021

(In thousands)

					Special Revenue				
	Public Buildings Authority	Puerto Rico Fiscal Agency and Financial Advisory Authority	Puerto Rico Infrastructure Financing Authority	Ponce Authority	Puerto Rico Systems of Annuities and Pensions for Teachers	Retirement System of the Judiciary of the Commonwealth of Puerto Rico	Special Communities Perpetual Trust	The Children's Trust	University of Puerto Rico Comprehensive Cancer Center
Revenue:									
Intergovernmental	\$ —	7,677	2,015	_	6,517	_	_	_	4,140
Interest and investment earnings	40	61	_	_	_	_	_	6	2
Other	48,103	3,033	53,091		327		335	600	70,006
Total revenue	48,143	10,771	55,106		6,844		335	606	74,148
Expenditures:									
Current:									
General government	116,279	85,749	9,985	_	_	_	_	_	_
Public safety	_	_	_	_	_	501	_	_	_
Health	_	_	_	_	_	_	_	1,048	39,664
Public housing and welfare	_	_	_	_	_	_	1,415	_	_
Education	_	_	2,278	_	9,324	_	_	_	_
Economic development	_	_	827	18		_	_	_	_
Capital outlays	_	569	_	_	15	_	_	_	2,146
Debt service:									
Principal	_	_	_	_	_	_	_		
Interest and other		_	_	_	_	_	_	82	6,565
Other – debt issuance costs	2,441								
Total expenditures	118,720	86,318	13,090	18	9,339	501	1,415	1,130	48,375
Excess (deficiency) of revenue									
over (under) expenditures	(70,577)	(75,547)	42,016	(18)	(2,495)	(501)	(1,080)	(524)	25,773
Other financing sources (uses):									
Transfers in	153,980	67,712	3,167	188	2,313	501	_	216	20,460
Transfers out	(56,823)		(3,056)		(35,392)	(1,010)			
Total other financing sources	97,157	67,712	111	188	(33,079)	(509)		216	20,460
Net change in fund balances	26,580	(7,835)	42,127	170	(35,574)	(1,010)	(1,080)	(308)	46,233
Fund balances (deficit) – beginning of year									
as restated (note 4 to financial statements)	(21,654)	81,890	51,071	(5,906)	300,638	36,110	(17,769)	10,762	(16,399)
Fund balances (deficit) – end of year	\$4,926	74,055	93,198	(5,736)	265,064	35,100	(18,849)	10,454	29,834

See accompanying independent auditors' report.

Combining Statement of Revenue, Expenditures, and Changes in Fund Balances – Nonmajor Governmental Funds

Year ended June 30, 2021

(In thousands)

		Debt Service					Capital Projects				
	The Children's Trust	Public Buildings Authority	Puerto Rico Infrastructure Financing Authority	Puerto Rico Maritime Shipping Authority	Commonwealth of Puerto Rico	Public Buildings Authority	Puerto Rico Infrastructure Financing Authority	Eliminations	Total Nonmajor Governmental Funds		
Revenue:											
Intergovernmental	\$ <del>-</del>	_	_	_	_	_	_	_	20,349		
Interest and investment earnings Other	3,396		4						3,509 175,495		
Total revenue	3,396		4						199,353		
Expenditures: Current:											
General government	_	_	_	_	1,218	_	655	_	213,886		
Public safety	_	_	_	_	_	_	_	_	501		
Health	_	_	_	_	_	_	_	_	40,712		
Public housing and welfare	_	_	_	_	_	_		_	1,415		
Education	_	_	_		_	_	291	_	11,893		
Economic development	<del>-</del>	_	_	11	_	4 000	148	_	1,004		
Capital outlays	<del>-</del>	_	_		69	1,339	2,435	_	6,573		
Debt service: Principal	44,745	74.460	E4 E7E						170 100		
Interest and other	39,216	74,163 210,853	51,575 63,431	6,837	_	<del></del>	_	_	170,483 326,984		
Other – debt issuance costs	39,210 —	210,000	03,431	0,037	_	_	_	_	2,441		
					4.007						
Total expenditures	83,961	285,016	115,006	6,848	1,287	1,339	3,529		775,892		
Excess (deficiency) of revenue over (under) expenditures	(80,565)	(285,016)	(115,002)	(6,848)	(1,287)	(1,339)	(3,529)		(576,539)		
Other financing sources (uses):											
Transfers in	80,400	465	_	4	69	56,358	3,056	(60,099)	328,790		
Transfers out	(216)		(4)					60,099	(36,402)		
Total other financing sources	80,184	465	(4)	4	69_	56,358	3,056		292,388		
Net change in fund balances	(381)	(284,551)	(115,006)	(6,844)	(1,218)	55,019	(473)	_	(284,151)		
Fund balances (deficit) – beginning of year as restated (note 4 to financial statements)	107,872	(948,346)	(584,091)	(34,193)	50,604	23,909	473		(965,029)		
Fund balances (deficit) – end of year	\$ 107,491	(1,232,897)	(699,097)	(41,037)	49,386	78,928			(1,249,180)		

Nonmajor Proprietary Funds Year ended June 30, 2021

Proprietary funds are used to account for operations that are financed and operated in a manner similar to private business enterprises where the intent of the government is that the costs of providing goods or services to the general public on a continuing basis be financed or recovered primarily through user charges.

### Bureau of Emergency Services 9-1-1

This fund was created by Act No. 144-1994. The Bureau of Emergency Services 9-1-1 is responsible for providing an efficient service of fast response to emergency calls through the 9-1-1 number and transferring these to the appropriate response agencies.

### Disability Insurance

This fund was created by Act No. 139-1968. It is used to account for disability benefits to remedy temporarily the loss of income as a result of disability caused by sickness or accident unrelated to employment.

#### Drivers' Insurance

This fund was created by Act No. 428-1950. It is used to account for contributions made by the drivers and their employers to provide a social security plan for the benefit of the drivers in Puerto Rico. The plan also includes payment of benefits for health and life insurance.

#### **Lotteries Fund**

This fund accounts for the assets and operations of the two lottery systems administered by the Commonwealth.

#### Ponce Ports Authority

This fund was created by Act No. 240-2011. It is used to account for the development of the container terminal formerly undertaken by Ponce Authority and handle such facilities future operations.

#### Puerto Rico Safe Drinking Water Treatment Revolving Loan Fund

This fund was created by Act No. 32-1997. It is administered, pursuant to Act No. 9-1970, as amended, by the PRDOH. Pursuant to such act, the PRDOH, on behalf of the Commonwealth, is authorized to enter into operating and capitalization grant agreements with the EPA for lending activities.

### Puerto Rico Water Pollution Control Revolving Fund

This fund, administered by the EQB, is authorized to enter into operating agreements and capitalization grant agreements with the EPA, mostly for water infrastructure projects, under a joint cooperation agreement between the EQB, PRIFA, PRASA, and the FAFAA, where each entity has agreed to assume their corresponding responsibilities.

Combining Statement of Net Position – Nonmajor Proprietary Funds

June 30, 2021

(In thousands)

	Business-Type Activities – Nonmajor Enterprise Funds									
			Dusiness	Type Activities –	Nominajor Ente	Puerto Rico				
	Bureau of Emergency Services 9-1-1	Disability Insurance	Drivers'	Lotteries	Ponce Ports Authority	Safe Drinking Water Treatment Revolving Loan Fund	Puerto Rico Water Pollution Control Revolving Fund	Total		
Assets:										
Current assets:										
Cash and cash equivalents in commercial banks Receivables - net:	\$ 41,040	32,556	4,106	204,052	1,057	_	_	282,811		
Insurance premiums	<del>_</del>	3,353	1,323	<del></del>	<del>_</del>	_		4,676		
Accounts	3,177	400	_	1,935	5	_	_	5,117		
Accrued interest Other	63	162 103	_	_	 587	_	_	162 753		
Due from other funds	— —	103	_	_	4,022	_	_	4,022		
Other assets	14	_	_		-,022	_	_	14		
Restricted assets:										
Cash and cash equivalents in commercial banks	_	2,252	9,433	_	63	60,441	168,264	240,453		
Receivables - net:										
Accounts						_	18	18		
Accrued interest	_	_	_	_	_	5	762 957	767		
Intergovernmental receivable	_	_	_	_	_	3 300	6,700	957		
Loans from component units						3,300		10,000		
Total current assets	44,294	38,426	14,862	205,987	5,734	63,746	176,701	549,750		
Noncurrent assets:										
Receivables - net:						101 650	442 OEE	E04 70E		
Loans from component units – restricted Restricted investments	_	33,118	_	<del></del>	<del></del>	181,650	413,055	594,705 33,118		
Other restricted assets	_	33,110	_	 13,576	_	_	<u>—</u> 55	13,631		
Land and other nondepreciable assets	490	_	_	10,570	28,643	_	_	29,133		
Depreciable assets	4,934	_	_	185		_		5,119		
Total assets	49,718	71,544	14,862	219,748	34,377	245,396	589,811	1,225,456		
Deferred outflows of resources:										
Other postemployment benefits related	3	97	45	138		_	_	283		
Pension related	634	6,468	3,027	10,376	_	_	_	20,505		
Total deferred outflows of resources	637	6,565	3,072	10,514				20,788		
Liabilities and net position:										
Current liabilities:										
Accounts payable and accrued liabilities	1,265	77	100	4,816	435	487	626	7,806		
Due to other funds	6,415	_	_	17,355	_	_	_	23,770		
Due to other governmental entities	_	_	_	_	63	_	_	63		
Interest payable	_	_	_		9,840	_	_	9,840		
Unearned revenue	_	1,585	13	13,448	_	_	_	15,046		
Compensated absences	131	143	59	125	_	_	_	458		
Obligation for unpaid lottery prizes	_	_	_	114,304	_	_	_	114,304		
Voluntary termination benefits payable	_			274	_	_	_	274		
Liability for insurance benefits		484	105	10.247		_		589		
Total pension liability  Total other postemployment benefits liability	634 3	1,693 97	792 45	10,347 138			_	13,466 283		
Total current liabilities	8,448	4,079	1,114	160,807	10,338	487	626	185,899		
Noncurrent liabilities:	_, •	-,	-,	- <b>- ,</b>	. 2,300			,500		
Notes payable to component units	_	_	_	_	20,762	_	_	20,762		
Compensated absences	740	341	108	1,038		_	_	2,227		
Obligation for unpaid lottery prizes	<del>-</del>	<del>-</del>	_	44,659		_		44,659		
Voluntary termination benefits payable	_	_	_	1,129	_	_	_	1,129		
Total pension liability	2,451	35,601	16,662	45,368	_	_	_	100,082		
Total other postemployment benefits liability	43	1,221	572	1,713				3,549		
Total liabilities	11,682	41,242	18,456	254,714	31,100	487	626	358,307		
Deferred inflows of resources:		4.0=0	7-0	0.400						
Pension related	122	1,659	776	3,138				5,695		
Net position:										
Net investment in capital assets	5,424	_	_	185	4,740	_	_	10,349		
Restricted for emergency services	6,269	_	_	_	_	_		6,269		
Restricted for lending activities	_	_	_	_	_	244,909	589,185	834,094		
Restricted for payment of insurance benefits	_	34,887	9,433	——————————————————————————————————————		_	_	44,320		
Unrestricted	26,858	321	(10,731)	(27,775)	(1,463)			(12,790)		
Total net position	\$ 38,551	35,208	(1,298)	(27,590)	3,277	244,909	589,185	882,242		

Combining Statement of Revenue, Expenses, and Changes in Fund Net Position – Nonmajor Proprietary Funds

Year ended June 30, 2021

(In thousands)

Total operating revenue   21,621   12,463   6,080   733,427   34   19,359   43,520   836,504		Business-Type Activities – Nonmajor Enterprise Funds									
Part		_	Emergency Services	•		Lotteries	Ports	Safe Drinking Water Treatment Revolving	Water Pollution Control	Total	
Company   Comp											
Coltery licket sales	•	\$	_	12,463	6,080	_	_	_	_		
Release of provision for loan losses			21,621	_	_	722 402	_	_	<del>-</del>		
Release of provision for loan losses	· · · · · · · · · · · · · · · · · · ·		_	_		733,402	_	_	308		
Other         —         —         —         2         25         34         —         —         59           Total operating revenue         21,621         12,463         6,080         733,427         34         19,359         43,520         836,504           Operating expenses:         —         —         1,227         591         —         —         —         1,818           Lottery ticket sales         —         —         591         —         —         —         1,818           Lottery ticket sales         —         —         —         591         —         —         —         —         484,219           General, administrative, and other operating         —         —         —         484,219         —         —         —         484,219           General, administrative, and other operating         —         —         —         484,219         —         —         —         484,219           General, administrative, and other operating         —         —         —         —         4         4         4         633         383         369,601           Total operating expenses         11,097         9,901         3,267         1813,813 <th< td=""><td></td><td></td><td>_</td><td>_</td><td>_</td><td>_</td><td>_</td><td>19.359</td><td></td><td></td></th<>			_	_	_	_	_	19.359			
Departing expenses:	·					25	34			59	
Insurance benefits	Total operating revenue	_	21,621	12,463	6,080	733,427	34	19,359	43,520	836,504	
Total operating expenses         10,524         2,562         2,813         549,614         414         633         383         566,943           Operating income (loss)         11,097         9,901         3,267         183,813         (380)         18,726         43,137         269,561           Nonoperating revenue (expenses):         U.S. government grants         9         —         —         —         —         1,509         16,933         18,451           Contributions to component units         —         —         —         —         —         —         (1,202)         (3,102)         (4,304)           Interest and investment earnings         —         3,857         —         7         —         61         166         4,091           Interest expense         (58)         —         —         —         (1,490)         —         —         —         —         11,548           Other         —         —         4         —         —         13         —         —         —         17           Total nonoperating revenue (expenses)         (49)         3,857         4         7         (1,490)         381         13,997         16,707           Income (l	Insurance benefits Lottery ticket sales General, administrative, and other operating		  10.524	_	_		 _ 414	  633	_ _ 383		
Operating income (loss)         11,097         9,901         3,267         183,813         (380)         18,726         43,137         269,561           Nonoperating revenue (expenses):         U.S. government grants         9         —         —         —         —         1,509         16,933         18,451           Contributions to component units         —         —         —         —         —         (1,202)         (3,102)         (4,304)           Interest and investment earnings         —         3,857         —         7         —         61         166         4,091           Interest expense         (58)         —         —         —         (1,490)         —         —         —         (1,548)           Other         —         —         4         7         (1,490)         —         —         —         17           Total nonoperating revenue (expenses)         (49)         3,857         4         7         (1,490)         381         13,997         16,707           Income (loss) before transfers         11,048         13,758         3,271         183,820         (1,870)         19,107         57,134         286,268           Transfers from other funds         —	·	-									
Nonoperating revenue (expenses): U.S. government grants 9 1,509 16,933 18,451 Contributions to component units (1,202) (3,102) (4,304) Interest and investment earnings - 3,857 - 7 - 61 166 4,091 Interest expense (58) (1,490) (1,548) Other 4 13 - 17  Total nonoperating revenue (expenses) (49) 3,857 4 7 (1,490) 381 13,997 16,707 Income (loss) before transfers 11,048 13,758 3,271 183,820 (1,870) 19,107 57,134 286,268  Transfers from other funds 951 951 Transfers to other funds (4,841) (183,820) (188) (188,849)  Net change in net position 6,207 13,758 3,271 - (1,107) 19,107 57,134 98,370  Net position (deficit) – beginning of year, as restated (see note 4 to financial statement) 32,344 21,450 (4,569) (27,590) 4,384 225,802 532,051 783,872		-									
U.S. government grants         9         —         —         —         —         —         1,509         16,933         18,451           Contributions to component units         —         —         —         —         —         —         (1,202)         (3,102)         (4,304)           Interest and investment earnings         —         3,857         —         7         —         61         166         4,091           Interest expense         (58)         —         —         —         —         (1,490)         —         —         —         (1,548)           Other         —         —         4         —         —         13         —         —         17           Total nonoperating revenue (expenses)         (49)         3,857         4         7         (1,490)         381         13,997         16,707           Income (loss) before transfers         11,048         13,758         3,271         183,820         (1,870)         19,107         57,134         286,268           Transfers from other funds         —         —         —         —         951         —         —         —         951           Transfers from other funds         (4,841)         <	Operating income (loss)	_	11,097	9,901	3,267	183,813	(380)	18,726	43,137	269,561	
Income (loss) before transfers         11,048         13,758         3,271         183,820         (1,870)         19,107         57,134         286,268           Transfers from other funds         —         —         —         —         951         —         —         —         951           Transfers to other funds         (4,841)         —         —         (183,820)         (188)         —         —         (188,849)           Net change in net position         6,207         13,758         3,271         —         (1,107)         19,107         57,134         98,370           Net position (deficit) – beginning of year, as restated (see note 4 to financial statement)         32,344         21,450         (4,569)         (27,590)         4,384         225,802         532,051         783,872	U.S. government grants Contributions to component units Interest and investment earnings Interest expense	_		  3,857 	    4	•	   (1,490) 	(1,202) 61 —	(3,102)	(4,304)	
Income (loss) before transfers         11,048         13,758         3,271         183,820         (1,870)         19,107         57,134         286,268           Transfers from other funds         —         —         —         —         951         —         —         —         951           Transfers to other funds         (4,841)         —         —         (183,820)         (188)         —         —         (188,849)           Net change in net position         6,207         13,758         3,271         —         (1,107)         19,107         57,134         98,370           Net position (deficit) – beginning of year, as restated (see note 4 to financial statement)         32,344         21,450         (4,569)         (27,590)         4,384         225,802         532,051         783,872	Total nonoperating revenue (expenses)		(49)	3,857	4	7	(1,490)	381	13,997	16,707	
Transfers to other funds         (4,841)         —         —         —         (183,820)         (188)         —         —         (188,849)           Net change in net position         6,207         13,758         3,271         —         (1,107)         19,107         57,134         98,370           Net position (deficit) – beginning of year, as restated (see note 4 to financial statement)         32,344         21,450         (4,569)         (27,590)         4,384         225,802         532,051         783,872		_		13,758	3,271	183,820		19,107	57,134	286,268	
Transfers to other funds         (4,841)         —         —         —         (183,820)         (188)         —         —         (188,849)           Net change in net position         6,207         13,758         3,271         —         (1,107)         19,107         57,134         98,370           Net position (deficit) – beginning of year, as restated (see note 4 to financial statement)         32,344         21,450         (4,569)         (27,590)         4,384         225,802         532,051         783,872	Transfers from other funds		_	_	_	_	951	_	_	951	
Net position (deficit) – beginning of year, as restated (see note 4 to financial statement) 32,344 21,450 (4,569) (27,590) 4,384 225,802 532,051 783,872		_	(4,841)			(183,820)				(188,849)	
(see note 4 to financial statement) 32,344 21,450 (4,569) (27,590) 4,384 225,802 532,051 783,872	Net change in net position		6,207	13,758	3,271	_	(1,107)	19,107	57,134	98,370	
Net position (deficit) – end of year \$ 38.551 35.208 (1.209) (27.500) 3.277 244.000 590.105 992.242		_	32,344	21,450	(4,569)	(27,590)	4,384	225,802	532,051	783,872	
Net position (definit) — end of year \$60,001 \$0,001 \$002,242	Net position (deficit) – end of year	\$	38,551	35,208	(1,298)	(27,590)	3,277	244,909	589,185	882,242	

Combining Statement of Cash Flows – Nonmajor Proprietary Funds

Year ended June 30, 2021

(In thousands)

	Business-Type Activities – Nonmajor Enterprise Funds							
	Bureau of Emergency Services 9-1-1	Disability Insurance	Drivers'	Lotteries	Ponce Ports Authority	Puerto Rico Safe Drinking Water Treatment Revolving Loan Fund	Puerto Rico Water Pollution Control Revolving Fund	Total
Cash flows from operating activities:			_					
Receipts from customers and users	\$ 20,107	13,775	5,675	736,300	38	_	_	775,895
Other receipts	(2.172)	(1.226)	<u> </u>	25 (61.568)	(114)	(490)		25 (69.200)
Payments to suppliers Payments to employees	(3,173) (7,694)	(1,336) (2,832)	(1,131) (1,588)	(61,568) (5,779)	(114) (113)	(480)	(497) —	(68,299) (18,006)
Loans originated				<del>-</del>	<del>-</del>	(1,812)	(12,415)	(14,227)
Principal collected on loans Interest received on loans	_	_	_	_	_	3,300	6,841	10,141
Payments of lottery prizes	_	_	_	— (493,676)	_	_	42 —	42 (493,676)
Payments of insurance benefits		(1,120)	(569)				<u> </u>	(1,689)
Net cash provided by (used in) operating activities	9,240	8,487	2,387	175,302	(189)	1,008	(6,029)	190,206
Cash flows from noncapital financing activities:								
U.S. government grants	_	_	_	_	_	1,522	16,013	17,535
Contributions to component units  Transfers from other funds	<u> </u>	3,062	<del></del>	_	 1,130	(1,202)	(3,101)	(4,303) 4,815
Transfers to other funds Transfers to other funds	(6,504)	3,002	— —	— (176,769)	1,130	_	_ _	(183,273)
Net cash provided by (used in) noncapital financing								
activities	(6,504)	3,062	623	(176,769)	1,130	320	12,912	(165,226)
Cash flows from capital and related financing activities:								<u> </u>
Capital expenditures	(253)			(34)			<u> </u>	(287)
Net cash provided by (used in) by capital and related financing activities	(253)	_	_	(34)	_	_	_	(287)
Cash flows from investing activities:	(200)			(0.)			-	(201)
Interest collected on deposits, and investments Proceeds from sales and maturities of investments	9	 569		7 —		61	166 	243 569
Net cash provided by (used in) investing activities	9	569		7	_	61	166	812
Net increase (decrease) in cash and cash equivalents	2,492	12,118	3,010	(1,494)	941	1,389	7,049	25,505
Cash and cash equivalents – beginning of year, as restated	38,548	22,690	10,529	205,546	179	59,052	161,215	497,759
	\$ 41,040	34,808	13,539	204,052	1,120	60,441	168,264	523,264
	<u> </u>		10,000	204,002	1,120		100,204	020,204
Reconciliation of operating income (loss) to net cash provided by (used in) operating activities:  Operating income (loss)	\$ 11,097	9,901	3,267	183,813	(380)	18,726	43,137	269,561
Adjustments to reconcile operating income (loss) to net								
cash provided by (used in) operating activities:								
Depreciation Impairment (recovery) loss on loans receivable	426	_	_	132	_	(19,359)	— (43,122)	558 (62,481)
Changes in operating assets and liabilities:	_	_	_	_	_	(19,559)	(43,122)	(02,401)
Decrease (increase) in accounts receivable	(1,510)	974	(363)	1,016	(5)		(356)	(244)
Decrease (increase) in other assets	(4)	(2.644)	— (4.705)	(1,565) (5,331)	_	_	_	(1,569)
Decrease (increase) in deferred outflow of resources Increase (decrease) in accounts payable and	(274)	(3,644)	(1,705)	(5,321)	<del>_</del>	_	_	(10,944)
accrued liabilities	(1,019)	(144)	(60)	(2,098)	196	153	(115)	(3,087)
Increase (decrease) in due from component units	_	_			_	1,488	(5,573)	(4,085)
Increase (decrease) in unearned revenue Increase (decrease) in compensated absences	— 192	339 (45)	(10) (41)	3,447 221	<u> </u>			3,776 327
Decrease in deferred inflow of resources	(41)	(536)	(251)	(565)	_		_	(1,393)
Decrease in total pension liability	357	1,471	1,499	5,927	_	_	_	9,254
Increase (decrease) in otherpostemployment benefits liability Increase in obligation for unpaid lottery prizes	46	64	30	128 (9,457)	_	_	_	268 (9.457)
Decrease in voluntary termination benefits payable	(30)	_	_	(9,457) (376)	_	_	_	(9,457) (406)
Increase (decrease) in liability for disability	()			(/				, ,
benefits payable		107	21					128
Total adjustments	(1,857)	(1,414)	(880)	(8,511)	191	(17,718)	(49,166)	(79,355)
Net cash provided by (used in) operating	_							
activities	\$9,240	8,487	2,387	175,302	(189)	1,008	(6,029)	190,206

Nonmajor Discretely Presented Component Units Year ended June 30, 2021

These entities, all legally separate entities, consistent with GASB Statement No. 14, as amended by GASB Statement No. 39 and No. 61, are discretely presented in a separate column of the basic financial statements of the Primary Government principally because of the nature of the services they provide, the Commonwealth's ability to impose its will, principally through the appointment of their governing authorities, and because these discretely presented component units provide specific financial benefits to, or impose financial burdens on, the Commonwealth (with the exception of Culebra Conservation and Development Authority and the Puerto Rico Science, Technology and Research Trust, which does not meet all these criteria, but the Commonwealth has determined it would be misleading to exclude them from the Commonwealth's financial reporting entity). These entities have been classified as nonmajor discretely presented component units because management believes they do not meet the following factors for inclusion as major: a) the services provided by the discretely presented component unit to the citizenry are such that separate reporting as a major discretely presented component unit is considered to be essential to financial statement users, b) there are significant transactions with the Primary Government, or c) there is a significant financial benefit or burden relationship with the Primary Government. The accounting principles followed by each of the discretely presented component units included herein may vary depending on the type of industries they are involved in (that is, banking, construction, public utilities, and so forth). The detailed information for each of these entities may be obtained directly from the administrative offices of the corresponding entities, as described in Note 1 to the basic financial statements.

Nonmajor Discretely Presented Component Units

Combining Statement of Net Position

June 30, 2021

(In thousands)

Cardiovascular Company for Center the Integral Corporation **Agricultural** Corporation **Development** for the "Caño Automobile **Center of Diabetes** Accidents of Puerto of the Martín Peña" **Enterprises** "Península **ENLACE Development** Rico and the Compensation for Administration Administration Caribbean Puerto Rico de Cantera" Project Assets: 125,282 56,984 36,233 308 1,717 Cash and cash equivalents in commercial banks 11,399 Cash and cash equivalents in governmental banks 131,339 Investments Receivables – net: Insurance premiums Intergovernmental 218 104 13,156 5,018 14 Accounts Loans and advances 5,528 Accrued interest 287 75 Other 629 745 Due from – net: Primary government 7,643 Component units 3,840 946 589 46 Other governmental entities 5,343 1,896 Inventories 887 1,208 9 Prepaid expenses 144 Other assets Restricted assets: 3,532 Cash and cash equivalents in commercial banks 300 Investments 497 Other restricted assets Real estate held for sale or future development 1,061 Capital assets: 3,739 901 103 80 2,112 Land and other nondepreciable 400 Depreciable, net 16,973 3,944 19,399 1,461 132 Total assets 163,811 208,630 68,723 798 10,575 13,689 Deferred outflows of resources: Loss on bonds refunding 494 385 55 Other postemployment benefits related 33,661 52,262 7,065 Pension related Total deferred outflows of resources 34,155 52,647 7,120 Liabilities: 1,381 Accounts payable and accrued liabilities 29,846 3,681 27,989 89 1,291 Deposits and escrow liabilities Due to: 2,479 2,137 33,455 Primary government Component units 1,925 5,991 Other governmental entities 9,436 843 3,671 223 Interest payable 146 17,944 Unearned revenue 9,838 38 42,546 161 Liabilities payable within one year: Commonwealth appropriation bonds Revenue bonds Notes payable to financial institutions Capital leases Compensated absences 892 2,130 55 58 1,840 2 Voluntary termination benefits payable 2,331 1,546 Liability for insurance benefit 55,798 Total pension liability 9,380 12,162 7,065 Total other postemployment benefits liability 493 385 55 Other long-term liabilities 153 Liabilities payable after one year: Commonwealth appropriation bonds Revenue bonds Notes payable to financial institutions Capital leases Compensated absences 701 267 Voluntary termination benefits payable 7,737 5,610 Net pension obligation Total pension liability 176,556 253,860 23,136 Total other postemployment benefits liability 6,099 708 4,712 Other long-term liabilities 674 2,000 5,911 Total liabilities 240,102 120,102 368 57,335 1,598 395,713 Deferred inflows of resources: Service concession arrangements Pension related 9,153 10,555 1,198 Total deferred inflows of resources 9,153 10,555 1,198

20,712

(72,001)

(51,289)

225

4,845

(149,836)

(144,991)

19,502

(64,959)

(45,457)

400

30

430

1,541

497

(48,798)

(46,760)

2,244

9,847

12,091

Net position:

Restricted for:

Capital projects
Debt service

Unrestricted (deficit)

Net investment in capital assets

Other specified purposes

Student loans and other educational purpose

Total net position (deficit)

Nonmajor Discretely Presented Component Units

Combining Statement of Net Position

June 30, 2021

(In thousands)

	Culebra Conservation and Development Authority	Economic Development Bank for Puerto Rico	Farm Insurance Corporation of Puerto Rico	Fine Arts Center Corporation	Government Development Bank Debt Restructuring Authority	Institute of Puerto Rican Culture
Assets:	Ф 057	07.440	0.500	000		40.770
Cash and cash equivalents in commercial banks Cash and cash equivalents in governmental banks	\$ 657 —	97,412 —	9,568 —	803		10,779 —
Investments	_	48,804	_		_	
Receivables – net:		·				
Intergovernmental	_	<del>-</del>	_		_	547
Accounts Loans and advances	_	— 12,125	_	768 —		716
Accrued interest	_ _	78	_ _		<u> </u>	
Other	_	<del>-</del>	134	_		_
Due from – net:						
Primary government	_	6,488	4.005	_	45.050	_
Component units Other governmental entities		_ _	1,925 562		45,256 1,122,204	
Inventories	_	_	_			1,971
Prepaid expenses	_	_	7	418	_	
Other assets	_	300	_		39	
Restricted assets:  Cash and cash equivalents in commercial banks			<u></u>	7,362	301,363	663
Investments	_ _		_ _	7,302	301,303 —	— —
Other restricted assets	_	_	_	_	_	_
Real estate held for sale or future development	_	2,095	_	_	5,909	_
Capital assets:	0.40	0.705		0.404		
Land and other nondepreciable  Depreciable, net	640 159	2,735 4,674	99	3,164 8,035	_ _	55 32,632
Total assets	1,456	174,711	12,295	20,550	1,499,878	47,363
Deferred outflows of resources:						
Loss on bonds refunding	_		_	_	_	400
Other postemplyment benefits related Pension related	<u> </u>	35 8,415	5 488	9 1,668	_ _	169 11,841
Total deferred outflows of resources	21	8,450	493	1,677		12,010
Liabilities:						
Accounts payable and accrued liabilities	20	1,496	3,707	241 197	20,777	3,001
Deposits and escrow liabilities  Due to:	_	145,372	_	197	<del></del>	<del></del>
Primary government	_	_	_	_	_	
Component units	_	4,483	3,840		_	
Other governmental entities	_	4,647	4,692		_	
Interest payable	_	69	4.052		56,488	4.000
Unearned revenue Liabilities payable within one year:	_	_	4,853	_	_	1,686
Commonwealth appropriation bonds	_	_	_	_	_	
Revenue bonds	_	_	_		292,738	
Notes payable to financial institutions	_	<del>-</del>	_		_	
Capital leases	— 15	— 221	450	— 120	<del>_</del>	
Compensated absences Voluntary termination benefits payable	15 11	569	158 —	146	_ _	25 246
Liability for insurance benefits	<del>-</del>	_	_	<del></del>	_	
Total pension liability	_	1,361	98	321	_	2,938
Total other postemployment benefits liability	_	35	5	8	_	170
Other long-term liabilities Liabilities payable after one year:	_	416	52		<del></del>	
Commonwealth appropriation bonds	_	_	_		_	
Revenue bonds	_	_	_	_	1,792,965	_
Notes payable to financial institutions	_	_	_	_	_	_
Capital leases	_				_	470
Compensated absences Voluntary termination benefits payable	23	424 838	376	120 872	_ _	470 1,198
Net pension obligation	_	_	_	——————————————————————————————————————	_	
Total pension liability	133	26,476	2,252	6,512	_	62,760
Total other postemployment benefits liability	15	453	59	100	_	2,107
Other long-term liabilities						
Total liabilities	217	186,860	20,092	8,637	2,162,968	74,601
Deferred inflows of resources:						
Service concession arrangements	_	_	_	_	<del>-</del>	
Pension related	9	1,105	162	792		3,642
Total deferred inflows of resources	9	1,105	162	792	<del>_</del>	3,642
Net position:						·
Net investment in capital assets	799	2,926	99	11,196	_	32,687
Restricted for:	- 33	_, <b>~_</b>		,		~—, <b>~ ~ .</b>
Capital projects	_	_	_		_	663
Debt service	_	_	_	_	_	_
Student loans and other educational purpose Other specified purposes	<del>-</del>	— 8,580		7,362	_	<del>_</del>
Unrestricted (deficit)	<u> </u>	(16,310)	 (7,565)	(5,760)	(663,090)	(52,220)
Total net position (deficit)	\$ 1,251	(4,804)	(7,466)	12,798	(663,090)	(18,870)
. Stat fist position (deficit)	1,201	(7,004)	(1,700)	12,130	(000,000)	(10,010)

Nonmajor Discretely Presented Component Units

Combining Statement of Net Position

June 30, 2021

(In thousands)

	Institutional Trust of the National Guard of Puerto Rico	Land Authority of Puerto Rico	Local Redevelopment Authority of the Lands and Facilities of Naval Station Roosevelt Roads	Musical Arts Corporation	Public Corporation for the Supervision and Deposit Insurance of P.R. Cooperatives
Assets:	0.712	20.070	2.552	E E00	16 541
Cash and cash equivalents in commercial banks Cash and cash equivalents in governmental banks Investments	9,713 —	30,070 — —	2,552 — —	5,583 — —	16,541 — 345,975
Receivables – net:	_			_	343,973
Intergovernmental Accounts	 1,735	467 30,069	420 1,055	 18	_ _
Loans and advances Accrued interest	— 83	_ _	<u> </u>	_ _	3,731 2,490
Other Due from – net:	_	_	_	12	297
Primary government	_	2,019	_	_	_
Component units Other governmental entities	_ _	— 1,384	<del>_</del> _	<del></del>	_ _
Inventories Prepaid expenses	— 199	<u> </u>	— 125	<u> </u>	_
Other assets	<del>-</del>	2,456	<del>-</del>	_	_
Restricted assets:  Cash and cash equivalents in commercial banks	_	33,159	51	200	_
Investments Other restricted assets	40,150 —	_	_	_	_
Real estate held for sale or future development	_	_	_	_	_
Capital assets:  Land and other nondepreciable	8,887	88,128	12,678	568	35
Depreciable, net	5,887	5,905	3,553	378	890
Total assets  Deferred outflows of resources:	66,654	193,657	20,434	7,049	369,959
Loss on bonds refunding	_	_	_	_	_
Other postemplyment benefits related  Pension related	— 189	131 12,268	_	18 1,603	— 2,413
Total deferred outflows of resources	189	12,399		1,621	2,413
Liabilities:					
Accounts payable and accrued liabilities  Deposits and escrow liabilities	1,854 —	7,293 2,504	1,057 401	120 —	215,074 —
Due to: Primary government	_	3,032	_	_	_
Component units	_	7,957	_	_	_
Other governmental entities Interest payable	_	39,471 451	17,214 13	809 —	_
Unearned revenue Liabilities payable within one year:	_	41,494	<del>_</del>	200	
Commonwealth appropriation bonds	_	10,440	_	_	_
Revenue bonds  Notes payable to financial institutions	_	_	_	_	— 9,482
Capital leases	_	_	_	_	—
Compensated absences Voluntary termination benefits payable	58 	127 723	_	529 48	_
Liability for insurance benefits	<del></del>	_	<del>_</del>	<del>_</del>	_
Total pension liability Total other postemplyment benefits liability	<u> </u>	3,201 128	<u> </u>	<u> </u>	504 —
Other long-term liabilities Liabilities payable after one year:	_	886	_	_	_
Commonwealth appropriation bonds	_	45,378	_	_	_
Revenue bonds  Notes payable to financial institutions	_	_	_	_	_
Capital leases	_	_	_	_	_
Compensated absences Voluntary termination benefits payable	<u> </u>	1,984 1,842	104 —	— 267	1,342 —
Net pension obligation		_	_	27,104	
Total pension liability Total other postemplyment benefits liability	975 —	64,448 1,557	_	8,166 236	10,199 —
Other long-term liabilities		39,705			
Total liabilities	2,887	272,621	18,789	37,479	236,601
Deferred inflows of resources:  Service concession arrangements	_	_	_		_
Pension related	39	3,259		324	549
Total deferred inflows of resources	39	3,259		324	549
Net position:  Net investment in capital assets	14,774	94,033	271	945	925
Restricted for:	,	,		2.0	
Capital projects  Debt service	<u> </u>	_ _	<u> </u>	_ _	_ _
Student loans and other educational purpose  Other specified purposes	— 42,938		<u> </u>	 200	— 101,377
Unrestricted (deficit)	6,205	(163,857)	1,323	(30,278)	32,920
Total net position (deficit) \$	63,917	(69,824)	1,645	(29,133)	135,222

Nonmajor Discretely Presented Component Units

Combining Statement of Net Position

June 30, 2021

(In thousands)

	Puerto Rico Conservatory of Music Corporation	Puerto Rico Convention Center District Authority	Puerto Rico Destination Marketing Corporation	Puerto Rico Industrial Development Company
Assets:				
Cash and cash equivalents in commercial banks Cash and cash equivalents in governmental banks Investments	\$ 3,024 —	13,769 — 6,624	17,058 — 136	72,849 — —
Receivables – net:		0,024	100	
Intergovernmental	_	<del>_</del>	<del>_</del> -	<del>_</del> .
Accounts Loans and advances	_	8,346 455	75	9,890
Accrued interest	_ _	455 —	<u> </u>	_ _
Other	333	_	26	_
Due from – net:				
Primary government Component units	_	434 1,629	7,613 8,500	3,257 1,359
Other governmental entities	_	1,029	0,300 —	1,359 —
Inventories	_	_	_	_
Prepaid expenses	71	6,529	431	1
Other assets Restricted assets:	_	271	_	_
Cash and cash equivalents in commercial banks	4,480	12,343	_	1,841
Investments	, <u> </u>	606	_	1,800
Other restricted assets	_	_	_	_
Real estate held for sale or future development  Capital assets:	_	_	_	_
Land and other nondepreciable	5,157	269,604	_	217,867
Depreciable, net	61,764	342,057	83	321,306
Total assets	74,829	662,667	33,922	630,170
Deferred outflows of resources:		· ·	· · ·	
Loss on bonds refunding	_	_	_	373
Other postemployment benefits related	_	_	_	438
Pension related	951			60,967
Total deferred outflows of resources	951			61,778
Liabilities:				
Accounts payable and accrued liabilities	717	9,627	7,493	10,010
Deposits and escrow liabilities  Due to:	_	12,343	_	8,504
Primary government	_	_	_	26,898
Component units	_	142,701	_	52,860
Other governmental entities	_	<u>—</u> ,	_	<u> </u>
Interest payable Unearned revenue	1.059	135,685 9,576	 1,337	52,072 8,106
Liabilities payable within one year:	1,058	9,576	1,337	0,100
Commonwealth appropriation bonds	_	_	_	_
Revenue bonds	_	65,090	_	51,193
Notes payable to financial institutions Capital leases	_	300	_	8,819 109
Compensated absences	64	_	_	173
Voluntary termination benefits payable	_	_	_	1,509
Liability for insurance benefits		_	_	
Total pension liability Total other postemployment benefits liability	439 16	_	_	14,146 438
Other long-term liabilities	—	_	1,882	<del></del>
Liabilities payable after one year:				
Commonwealth appropriation bonds	_		_	
Revenue bonds Notes payable to financial institutions	_ _	322,953		98,663 29,827
Capital leases	_	_	_	103
Compensated absences	120	_	_	338
Voluntary termination benefits payable	_	_	_	5,016
Net pension obligation Total pension liability	9,085	_	_	<u> </u>
Total other postemployment benefits liability	156	_	_	5,312
Other long-term liabilities			1,503	25,798
Total liabilities	11,655	698,275	12,215	694,093
Deferred inflows of resources:				
Service concession arrangements	_	_	_	_
Pension related	1,036			15,790
Total deferred inflows of resources	1,036			15,790
Net position:				
Net investment in capital assets	66,921	(50,482)	83	350,459
Restricted for:		222		
Capital projects Debt service	_ _	606	_ _	<del></del>
Student loans and other educational purpose	1,634	_	_	<del></del>
Other specified purposes	2,846	_	698	_
Unrestricted (deficit)	(8,312)	14,268	20,926	(372,035)
Total net position (deficit)	\$ 63,089	(35,608)	21,707	(17,935)

Nonmajor Discretely Presented Component Units

Combining Statement of Net Position

June 30, 2021

(In thousands)

Puerto Rico Industrial, Tourist, Educational,

		icational,			Duanta Dias		
		dical and ronmental,			Puerto Rico and Municipal		
		Control	Puerto Rico		Islands	Puerto Rico	Puerto Rico
		acilities	Integrated	Puerto Rico	Maritime	Metropolitan	Municipal
		nancing	Transit	Land	Transport	Bus	Finance
	A	uthority	Authority	Administration	Authority	Authority	Agency
Assets:	·			_			
Cash and cash equivalents in commercial banks	\$	265	8,974	24,169	2,731	5,817	_
Cash and cash equivalents in governmental banks	•	_	<del>-</del>			_	_
Investments		_	_	_	_	_	_
Receivables – net:							
Intergovernmental		_	_	_	_		
Accounts		_	_	_	120	481	_
Loans and advances		_	_	_	_		
Accrued interest Other		_	_	<del></del> 511	— 739	_	20
Due from – net:		_	_	311	739	_	20
Primary government		_	_	_	_		_
Component units		_	_	_	_		_
Other governmental entities			127	555	493	3,918	
Inventories		_	_	_	163	5,131	_
Prepaid expenses		_	_	175	9,718		889
Other assets		_	_	_	653	_	_
Restricted assets:							
Cash and cash equivalents in commercial banks		_	_	_	_	_	53,546
Investments Other restricted sees to		_	_	_	_	_	336,843
Other restricted assets		_	_	407 222	_		7,451
Real estate held for sale or future development  Capital assets:		_	_	187,333	_	_	_
Land and other nondepreciable			_	14,509	93	2,500	
Depreciable, net			 166	7,982	43,199	21,416	<u> </u>
				·			
Total assets		265	9,267	235,234	57,909	39,263	398,749
Deferred outflows of resources:							
Loss on bonds refunding		_	_	_	_	_	82
Other postemployment benefits related		1	_	77	14	655	_
Pension related		150		8,832	6,647	47,032	
Total deferred outflows of resources		151	_	8,909	6,661	47,687	82
		101		0,000	0,001	11,001	
Liabilities:		_			40.004	40.04=	a=4
Accounts payable and accrued liabilities		7	227	1,926	12,604	13,047	251
Deposits and escrow liabilities  Due to:		_	_	32,739	_	_	24,188
Primary government				3,225	704	47,093	
Component units			_	3,223 —	70,413	8,339	_
Other governmental entities		163	170	289	4,613	10,615	<u> </u>
Interest payable		<del>-</del>	<del>_</del>	<del>_</del>			6,061
Unearned revenue		_	_	991	_	_	<del>_</del>
Liabilities payable within one year:							
Commonwealth appropriation bonds		_		_	_	_	_
Revenue bonds		_	_	_	_	_	44,860
Notes payable to financial institutions		_	<del>-</del>	_	_	28,255	<del>-</del>
Capital leases		_					_
Compensated absences		_	71	129	476	1,040	_
Voluntary termination benefits payable		_	_	269	585	1,281	_
Liability for insurance benefits  Total pension liability		32	_	 2,152	— 848	— 12,691	<del>-</del>
Total other postemployment benefits liability		1	_	73	14	655	
Other long-term liabilities		<u>'</u>		—	176	442	
Liabilities payable after one year:					•		
Commonwealth appropriation bonds		_	_	_	_		_
evenue bonds		_	_	_	_	_	243,821
Notes payable to financial institutions		_	_	_	_		_
Capital leases		_		_	_	_	_
Compensated absences		_	47	320	569	1,656	_
Voluntary termination benefits payable		_		1,067	2,551	4,891	_
Net pension obligation				44.000	40.000	250 420	
Total pension liability Total other postemployment benefits liability		664 14	_	41,829 966	16,908 185	256,430 7,789	_
Other long-term liabilities		14 	_	900	777	2,655	_
Total liabilities		881	515	85,975	111,423	396,879	319,181
Deferred inflows of resources:							
Service concession arrangements		_	_	_	_		_
Pension related		144	_	3,002	1,127	22,519	
Total deferred inflows of resources		144		3,002	1,127	22,519	
rotal deletred IIIIIOWS OF Tesources		144		3,002	1,141	۷۷,۵۱۶	
Net position:							
Net investment in capital assets		_	166	22,491	43,292	23,915	_
Restricted for:							
Capital projects		_	_	_	_	_	400.000
Debt service		_	_	_	_	_	103,098
Student loans and other educational purpose Other specified purposes		_	_	_		_	<del></del>
Unrestricted (deficit)		(609)	8,586	— 132,675	— (91,272)	(356,363)	(23,448)
· '	. —	· · · · · · · · · · · · · · · · · · ·					
Total net position (deficit)	\$	(609)	8,752	155,166	(47,980)	(332,448)	79,650

Nonmajor Discretely Presented Component Units

Combining Statement of Net Position

June 30, 2021

(In thousands)

	Puerto Rico Municipal Finance Corporation	Puerto Rico Ports Authority	Puerto Rico Public Broadcasting Corporation	Puerto Rico Public Private Partnerships Authority	Puerto Rico School of Plastic Arts
Assets:  Cash and cash equivalents in commercial banks	\$ 36,857	48,048	5,265	10,494	1,468
Cash and cash equivalents in commercial banks  Cash and cash equivalents in governmental banks	φ 30,03 <i>1</i> —	543	5,205 —		1,400 —
Investments	_	_	_	_	_
Receivables – net: Intergovernmental	18,310			68,752	
Accounts	6	15,173	450	—	1,042
Loans and advances	_	_	_	_	_
Accrued interest Other	_	_	 22	 2,644	<u> </u>
Due from – net:	_	_	22	2,044	_
Primary government	_	811	_	1,458	_
Component units	_			3,958	_
Other governmental entities Inventories	_ _	6,489 —	5,433 —	2,375	
Prepaid expenses	_	6,555	_	13	_
Other assets	_	_	412	_	_
Restricted assets:  Cash and cash equivalents in commercial banks		80,331	2,945	13,183	_
Investments	_	<del></del>	<del></del>	——————————————————————————————————————	3,064
Other restricted assets	_	25,351	_	_	_
Real estate held for sale or future development  Capital assets:	_	_	_	<del>_</del>	_
Land and other nondepreciable	_	350,407	83	_	<u> </u>
Depreciable, net		905,132	7,807	974	7,888
Total assets	55,173	1,438,840	22,417	103,851	13,462
Deferred outflows of resources:					
Loss on bonds refunding	_	_	_	_	_
Other postemployment benefits related	_	733	36	<del>_</del>	9
Pension related		90,493	4,843		897
Total deferred outflows of resources		91,226	4,879		906
Liabilities: Accounts payable and accrued liabilities	90	55,040	3,393	58,991	245
Deposits and escrow liabilities	<del></del>	1,308	3,393 —	56,991	<u></u>
Due to:					
Primary government	_	66,324	_		_
Component units Other governmental entities	<u> </u>	296,123 5,674	_	6,262 8,698	<u> </u>
Interest payable		127,481	_	<del>-</del>	_
Unearned revenue	_	39,891	_	6,431	_
Liabilities payable within one year:  Commonwealth appropriation bonds		_	_	_	
Revenue bonds	_	13,465	_	_	
Notes payable to financial institutions	_	3,185	_	_	_
Capital leases Compensated absences	_	— 3,393	<del></del>	 294	<del></del>
Voluntary termination benefits payable	_	3,393 885	208		<del>-</del>
Liability for insurance benefits	_	_		_	_
Total pension liability	_	23,390	1,058	_	_
Total other postemployment benefits liability Other long-term liabilities	_	733 —	36 —	_ _	
Liabilities payable after one year:	_	_	_	_	_
Commonwealth appropriation bonds	_	_	_	_	_
revenue bonds Notes payable to financial institutions	_	— 12,982	_	_	_
Capital leases	_		_	_	
Compensated absences	_	_	545	1,360	91
Voluntary termination benefits payable  Net pension obligation	_	5,576 —	1,413	_	_
Total pension liability	_ _	<u> </u>	<u> </u>	_ _	<u> </u>
Total other postemployment benefits liability	_	8,632	463	<del>_</del>	122
Other long-term liabilities	_	_	1,680	_	_
Total liabilities	20,527	1,147,691	31,549	82,036	5,366
Deferred inflows of resources:		.,,		02,000	
Service concession arrangements	_	654,984	_	_	_
Pension related		29,878	1,661		240
Total deferred inflows of resources		684,862	1,661		240
Net position:					
Net investment in capital assets Restricted for:	_	666,989	7,889	974	7,888
Capital projects	_	105,682	_	_	_
Debt service	_	<u> </u>	_	_	_
Student loans and other educational purpose	_	_	_		3,064
Other specified purposes Unrestricted (deficit)	<del></del> 34,646	— (1,075,158)	2,608 (16,411)	13,183 7,658	— (2,190)
Total net position (deficit)	\$ 34,646	(302,487)	(5,914)	21,815	
rotal not position (denote)	<u> </u>	(502,401)	(0,914)	21,010	8,762

Nonmajor Discretely Presented Component Units

Combining Statement of Net Position

June 30, 2021

(In thousands)

Case and cash equivalents in governmental tarvier (		Puerto Scier Technolo Researcl	ice, igy and	Puerto Rico Tourism Company	Puerto Rico Trade and Export Company	Nonmajor Component Units Total
Canis and canis ecutivariant in potentiments   4,274   507, 707, 707, 707, 707, 707, 707, 707,						
Processeriants	·	\$ 2	3,531	39,404	_	729,324 543
Reservation			<u> </u>	_	_	537,152
Accounts			,			
A 785   28.66   28.6	•		_	_	_	88,714
Accordinate			_		_	
District   District			_		_	28,045
Printary governments			2,185	1,657	_	10,033
Component units				10 F22		40 DEE
Diversion promotes a continue of the programment another in the programment and programment another in the programment and programment another in the programment and programment another in the programment ano	· ·		_	10,532	_ _	40,255 66,467
Pennet colorino accordant parallel series in commercial bands   135.241   185.041	·		5,429	_	_	1,150,840
Commerce assertion   10   10   10   10   10   10   10   1			_	_	_	14,505
Passinizaria assants	·		<u> </u>		_	27,235
Case and cash equiversit in commercial baries   -			101	10	_	4,386
Page			_	135,341	_	650,640
Real state lest for sale of inture development			_	, <u> </u>	_	382,463
Capital assetts		5	4,082	_	_	87,381
Depende   1,0,0,00   1,0			_	2,600	_	198,998
Personation of the Section of S	·	4	0,583	5,066	_	1,029,694
Defined cutilizer of inscissories	·					1,847,552
Defined untilines of resources:   Loss can broate related   177   3.44     Pension related   - 21,002   - 375,70     Total deferred outflows of resources   - 22,033   - 376,60     Total deferred outflows of resources   - 22,033   - 376,60     Lubiflieur:   Lubiflieur:   Lubiflieur:   - 22,033   - 376,60     Disposition of section liabilities   - 38,60   - 376,70     Disposition of section liabilities   - 38,60   - 376,70     Lubiflieur:   - 38,60   - 376,70     Commonweilth appropriation bonds   - 38,00   - 376,70     Commonweilth appropriation bonds   - 38,00   - 376,70     Capital leases   - 461   - 12,77     Commonweilth appropriation bonds   - 36,00   - 376,70     Lubiflieur:   - 38,60   - 376,70     Capital leases   - 461   - 12,77     Cutal liabilities public to financial institutions   - 36,60   - 376,70     Lubiflieur:   - 38,60   - 376,70   - 376,70     Lubiflieur:   - 38,6	Total assets	13	8.896	234.024	_	7,029,170
Desponsion for refunding   9						
Other postemployment barrelis related         —         1,707         —         3,34           Pension related         —         21,009         —         375,60           Total deferred outflows of resources         —         22,039         —         376,66           Liabilities:         —         1,438         14,538         —         151,44           Counts posphie and accrued liabilities         —         1,148         —         277,55           Due to:         —         1,328         —         151,44         —         277,55           Component units         —         1,3,107         —         551,75         One of commend activities         —         1,202         —         1,202         —         1,202         —         1,202         —         1,202         —         1,202         —         1,202         —         1,202         —         1,202         —         1,202         —         1,202         —         1,202         —         1,			_	860	_	1 315
Pension related	· · · · · · · · · · · · · · · · · · ·		_		_	3,441
Labilition:				21,002		373,708
Labilition:	Total deferred outflows of resources		_	22,039	_	378,464
Accounts payable and account liabilities				,		· · ·
Deposits and secrow liabilities			4.318	14.538	_	511,441
Primary government         —         1,928         —         187,27           Component units         —         133,164         —         269,84           Interest payable         —         1,5813         —         269,84           Interest payable         —         1,5813         —         126,222           Unamed revenue         —         —         —         16,222           Liabilities payable within one year.         —         —         —         467,33           Commonwealth appropriation bonds         —         —         —         —         467,33           Notes payable to innancial institutions         —         —         —         —         10,00           Capital classes         —         —         —         —         10,00           Capital classes         —         —         —         —         11,07           Total pension liability         —         5,616         —         9,616         —         9,616         —         9,616         —         9,616         —         9,616         —         9,616         —         9,616         —         9,616         —         9,617         —         1,617         —         4,617			<del>_</del>	_	_	227,556
Component units						
Other governmental entities         — 139,194         — 289,84           Interest payable         — 15,1813         — 142,222           Uneamed revenue         — 15,1813         — 142,222           Liabilities payable within one year:         — 3,220         — 18,76           Gommonwealth appropriation bonds         — 3,220         — 18,76           Revenue bonds         — 3,220         — 18,76           Notes payable to financial institutions         — 3,220         — 10,00           Capital leases         — 461         — 12,76           Compensated absences         — 722         — 11,00           Voluriary termination benefits payable         — 722         — 11,00           Liability for insurance benefits         — 72         — 11,00           Total other postemployment benefits liability         — 5,616         — 9,44           Total other postemployment benefits liability         — 17,7         — 3,42           Total other postemployment benefits liability         — 37,036         — 82,48           Revenue bonds         — 72         — 72         — 4,11           Revenue bonds         — 73,038         — 72         — 2,48,4           Revenue bonds         — 74         — 72         — 72           Revenue bonds <td< td=""><td></td><td></td><td>_</td><td></td><td></td><td></td></td<>			_			
Interest payable	·		_			
Commonwealth appropriation bonds   8,320   8,720   8			_			412,223
Commonwealth appropriation bonds         —         8,320         —         18,76           Revenue bonds         —         —         —         50,04           Notes payable to financial institutions         —         —         —         50,00           Capital leases         —         461         —         12,72           Componsated absences         —         461         —         12,72           Voluntary termination benefits         —         5,616         —         97,42           Voluntary termination benefits         —         1,77         —         3,72           Total persion liability         —         1,77         —         3,42           Other long-term liabilities         —         1,77         —         3,42           Commonwealth appropriation bonds         —         —         —         4,62           Revenue bonds         —         —         —         2,245,44           Notes payable to financial institutions         —         —         —         4,26           Revenue bonds         —         —         —         —         4,28           Notes payable to financial institutions         —         —         —         —         —	Unearned revenue		_	_	_	168,206
Revenue bonds				0.000		40.700
Notes payable to financial institutions         —         —         50.04           Capital leases         —         —         —         11.76           Compensated absences         —         461         —         12.76           Voluntary termination benefits payable         —         722         —         11.07           Liability for insurance benefits         —         —         5.616         —         97.40           Total pension liabilities         —         177         —         3.42           Other long-term liabilities         —         177         —         3.42           Componenwealth appropriation bonds         —         37,036         —         82.41           Revenue bonds         —         —         —         2.458,4           Notes payable to financial institutions         —         —         —         2.458,4           Notes payable to financial institutions         —         —         —         1.02         —         2.258,4           Notes payable to financial institutions         —         —         —         —         2.256,4         —         —         —         2.256,4         —         —         —         —         —         —			_	8,320	_	
Capital leases         —         —         —         11         —         12.78         Compensated absences         —         461         —         12.78         Voluntary termination benefits payable         —         7.22         —         11.07         Liability for insurance benefits         —         —         5.57         —         —         5.616         —         97.46         —         1.07         —         3.42         —         —         4.16         —         97.46         —         3.42         —         —         4.16         —         97.46         —         3.42         —         —         4.17         —         3.42         —         —         4.16         —         97.44         —         —         4.12         More payable of non-payer         —         —         —         4.14         —         —         —         2.248         Revenue bonds         —         —         —         —         2.248         Revenue bonds         —         —         —         —         2.248         Revenue bonds         —         —         —         —         —         2.248         Revenue bonds         —         —         —         —         —         —         2.248			_	_		50,041
Voluntary termination benefits payable         —         722         —         11.07           Liability for insurance benefits         —         —         5.578           Total pension liability         —         5,616         —         97.40           Total other postemployment benefits liability         —         177         —         3.44           Other long-term liabilities         154         —         —         4.16           Liabilities payable after one year:         —         —         37,036         —         82.41           Commonwealth appropriation bonds         —         37,036         —         82.41           Revenue bonds         —         —         —         2.48           Nots payable to financial institutions         —         —         —         2.48           Capital leases         —         —         —         —         1.1           Compensated absences         —         —         1.071         —         1.1           Net persion obligation         —         2,752         —         4.16           Net persion obligation         —         —         2,154         —         1.379,78           Total other postemployment benefits liability			_	_	_	109
Liability for insurance benefits	·		_		_	12,789
Total pension liability         —         5,616         —         97.40           Total other postemployment benefits liability         154         —         —         3,42           Cherr long-term liabilities         154         —         —         4,16           Liabilities payable after one year:         —         —         —         2,248,40           Commonwealth appropriation bonds         —         —         —         2,248,40           Notes payable to financial institutions         —         —         —         42,86           Notes payable to financial institutions         —         —         —         —         42,86           Capital leases         —         —         —         —         10         —         —         10         —         —         —         11,90         —<			_		_	
Total other postemployment benefits liability         —         177         —         3,42           Other long-term liabilities         154         —         —         4,16           Liabilities payable after one year:         —         37,036         —         2,458,44           Revenue bonds         —         —         —         2,458,44           Notes payable to financial institutions         —         —         —         42,86           Notes payable to financial institutions         —         —         —         42,86           Capital leases         —         —         —         —         10,71         —         11,93           Commensated absences         —         —         1,071         —         11,93           Voluntary termination benefits payable         —         2,752         —         41,65           Net pension obligation         —         —         2,752         —         41,65           Total other postemployment benefits liability         —         —         11,433         —         1,879,78           Total correction protect benefits liabilities         —         —         1,2154         —         7,817,01           Deferred inflows of resources:         —	·		_		_ _	97,402
Liabilities payable after one year:       37,036       82,41         Commonwealth appropriation bonds       —       37,036       82,41         Revenue bonds       —       —       2,458,40         Notes payable to financial institutions       —       —       —       42,86         Capital leases       —       —       —       10         Compensated absences       —       1,071       —       11,90         Voluntary termination benefits payable       —       2,752       —       41,65         Net pension obligation       —       —       —       27,10         Total pension liability       —       1,443       —       1,879,7         Total pension liabilities       —       1,050       —       81,75         Total liabilities       —       1,050       —       81,75         Total liabilities       —       1,050       —       7,817,01         Deferred inflows of resources       —       —       7,817,01         Total liabilities       —       —       5,247       —       7,817,01         Deferred inflows of resources       —       —       5,247       —       7,817,01         Net investment in capital assets <td></td> <td></td> <td>_</td> <td></td> <td>_</td> <td>3,422</td>			_		_	3,422
Commonwealth appropriation bonds         —         37,036         —         82,41           Revenue bonds         —         —         —         2,458,40           Notes payable to financial institutions         —         —         —         42,88           Capital leases         —         —         —         11         16           Compensated absences         —         —         —         11         <			154	_	_	4,161
Revenue bonds         —         —         —         2,458,40           Notes payable to financial institutions         —         —         —         42,60           Capital leases         —         —         —         1,071         —         11,90           Compensated absences         —         1,071         —         11,90           Voluntary termination benefits payable         —         2,752         —         41,65           Net pension obligation         —         —         —         27,17           Total pension liability         —         114,383         —         1,879,78           Total object postemployment benefits liability         —         2,154         —         41,83           Other long-term liabilities         —         2,154         —         41,83           Total diabilities         —         4,472         357,312         —         7,817,01           Deferred inflows of resources:         —         —         —         7,817,01           Service concession arrangements         —         —         —         7,817,01           Total deferred inflows of resources         —         —         5,247         —         111,43           Net josition: </td <td></td> <td></td> <td></td> <td>27.020</td> <td></td> <td>00.444</td>				27.020		00.444
Notes payable to financial institutions			_	37,036	_	
Compensated absences         —         1,071         —         11,900           Voluntary termination benefits payable         —         2,752         —         41,65           Net pension obligation         —         —         —         27,161           Total pension liability         —         114,383         —         1,879,78           Total other postemployment benefits liability         —         2,154         —         41,83           Other long-term liabilities         —         1,050         —         81,75           Total liabilities         —         4,472         357,312         —         7,817,01           Deferred inflows of resources:         —         —         —         654,98           Service concession arrangements         —         —         —         654,98           Pension related         —         —         —         766,41           Net position:         —         —         —         —         766,41           Net position:         —         —         —         —         766,41           Net position:         —         —         —         —         —         —         1,417,39           Restricted for:			_	_	_	42,809
Voluntary termination benefits payable         —         2,752         —         41,65           Net pension obligation         —         —         —         27,10           Total pension liability         —         114,383         —         1,879,78           Total other postemployment benefits liability         —         2,154         —         41,83           Other long-term liabilities         —         1,050         —         81,75           Total liabilities         4,472         357,312         —         7,817,01           Deferred inflows of resources         —         —         —         654,98           Pension related         —         —         —         766,41           Net position:         —         —         5,247         —         766,41           Net position:         —         —         5,247         —         1,417,38           Restricted for:         —         —         —         —         1,417,38           Restricted for:         —         —         —         —         1,417,38           Restricted for:         —         —         —         —         1,69,59           Debt service         —         —	·		_	_	_	103
Net pension obligation       —       —       —       27,10         Total pension liability       —       114,383       —       1,879,78         Total other postemployment benefits liabilities       —       2,154       —       9,1050       —       81,75         Other long-term liabilities       —       1,050       —       81,75         Total liabilities       —       4,472       357,312       —       7,817,01         Deferred inflows of resources:       —       —       —       654,98         Pension related       —       —       5,247       —       111,43         Total deferred inflows of resources       —       —       5,247       —       766,41         Net position:       Net investment in capital assets       49,295       19,612       —       1,417,38         Restricted for:       —       —       —       —       106,95         Capital projects       —       —       —       106,95         Debt service       —       —       —       1,47         Student loans and other educational purpose       —       —       —       4,66         Other specified purposes       —       —       —       —	·		_		_	11,906
Total pension liability         —         114,383         —         1,879,782           Total other postemployment benefits liability         —         2,154         —         41,83           Other long-term liabilities         —         1,050         —         81,75           Total liabilities         4,472         357,312         —         7,817,01           Deferred inflows of resources:         —         —         654,98           Service concession arrangements         —         —         —         654,98           Pension related         —         5,247         —         111,43           Total deferred inflows of resources         —         5,247         —         766,41           Net position:         —         5,247         —         766,41           Net investment in capital assets         49,295         19,612         —         1,417,39           Restricted for:         —         —         —         —         16,99           Debt service         —         —         —         —         106,75           Student loans and other educational purpose         —         —         —         —         —         180,28           Other specified purposes         —<			_	2,752		
Total other postemployment benefits liability Other long-term liabilities         —         2,154 — 41,83 model of the posterior liabilities         —         1,050 — 81,75 model of the posterior liabilities           Total liabilities         4,472 357,312 — 7,817,01 model of resources:         —         —         7,817,01 model of the posterior liability         —         —         654,98 model of the posterior liability         —         —         654,98 model of the posterior liability         —         —         654,98 model of the posterior liability         —         —         —         654,98 model of the posterior liability         —         —         7,817,01 model of the posterior liability         —         —         —         —         654,98 model of the posterior liability         —         —         —         —         654,98 model of the posterior liability         —         7,817,01 model of the posterior liability         —         1,417,39 model of the posterior liability         —         1,417,39 model of the posterior liability         —			_	114,383		1,879,783
Total liabilities   4,472   357,312   - 7,817,01			_	2,154	_	41,839
Deferred inflows of resources:         —         —         —         654,98           Pension related         —         5,247         —         111,43           Total deferred inflows of resources         —         5,247         —         766,41           Net position:           Net investment in capital assets         49,295         19,612         —         1,417,39           Restricted for:         —         —         —         106,95           Debt service         —         —         —         106,79           Student loans and other educational purpose         —         —         —         4,68           Other specified purposes         —         —         —         180,28           Unrestricted (deficit)         85,129         (126,108)         —         (2,991,91)	Other long-term liabilities			1,050		81,753
Service concession arrangements         —         —         —         654,98           Pension related         —         5,247         —         111,43           Total deferred inflows of resources           Net position:         —         5,247         —         766,41           Net investment in capital assets         49,295         19,612         —         1,417,39           Restricted for:         —         —         —         106,95           Capital projects         —         —         —         106,95           Debt service         —         —         —         106,79           Student loans and other educational purpose         —         —         —         4,69           Other specified purposes         —         —         —         —         180,28           Unrestricted (deficit)         85,129         (126,108)         —         (2,991,91	Total liabilities		4,472	357,312	_	7,817,015
Pension related         —         5,247         —         111,43           Total deferred inflows of resources         —         5,247         —         766,41           Net position:         Net investment in capital assets         49,295         19,612         —         1,417,39           Restricted for:         —         —         —         —         106,95           Capital projects         —         —         —         106,79           Student loans and other educational purpose         —         —         —         4,69           Other specified purposes         —         —         —         180,28           Unrestricted (deficit)         85,129         (126,108)         —         (2,991,91					_	
Total deferred inflows of resources			_		_	654,984
Net position:       49,295       19,612       — 1,417,39         Restricted for:       Capital projects       — — — — 106,95         Debt service       — — — — 106,79         Student loans and other educational purpose       — — — — 4,69         Other specified purposes       — — — — 180,28         Unrestricted (deficit)       85,129       (126,108)       — (2,991,91)						
Net investment in capital assets       49,295       19,612       — 1,417,39         Restricted for:       Capital projects       — — — — 106,95         Debt service       — — — — — 106,79         Student loans and other educational purpose       — — — — 4,69         Other specified purposes       — — — — 180,28         Unrestricted (deficit)       85,129       (126,108)       — (2,991,91	Total deferred inflows of resources			5,247		766,415
Restricted for:       —       —       —       106,95         Capital projects       —       —       —       106,75         Debt service       —       —       —       —       4,69         Student loans and other educational purpose       —       —       —       4,69         Other specified purposes       —       —       —       180,28         Unrestricted (deficit)       85,129       (126,108)       —       (2,991,91)	·					
Capital projects       —       —       —       —       106,95         Debt service       —       —       —       —       106,79         Student loans and other educational purpose       —       —       —       —       4,69         Other specified purposes       —       —       —       —       180,28         Unrestricted (deficit)       85,129       (126,108)       —       (2,991,91		4	9,295	19,612	_	1,417,391
Debt service       —       —       —       —       106,79         Student loans and other educational purpose       —       —       —       4,69         Other specified purposes       —       —       —       —       180,28         Unrestricted (deficit)       85,129       (126,108)       —       (2,991,91						106 051
Student loans and other educational purpose       —       —       —       4,69         Other specified purposes       —       —       —       180,28         Unrestricted (deficit)       85,129       (126,108)       —       (2,991,91)	· · ·		_	_	_ _	106,951
Other specified purposes       —       —       —       180,28         Unrestricted (deficit)       85,129       (126,108)       —       (2,991,91)			_	_	_	4,698
				_	_	180,289
Total not notified (405 400) (4.07 70	Unrestricted (deficit)	8	5,129	(126,108)	<u> </u>	(2,991,915)
Total net position (deficit) $\frac{134,424}{2} = \frac{(106,496)}{2} = \frac{(1,175,79)}{2}$	Total net position (deficit)	\$ <u>13</u>	4,424	(106,496)		(1,175,796)

# Nonmajor Discretely Presented Component Units

# Combining Statement of Activities

# Year ended June 30, 2021 (In thousands)

						General revenue and transfers									
	Expenses	Charges for services	Program revenue Operating grants and contributions	Capital grants and contributions	Net revenues (expenses) and changes in net position	Payments from (to) primary government	Payments from (to) other component units	Grants and contributions not restricted to specific programs	Interest and invest- ment earnings	Excise taxes and others	Change in net position	Net position (deficit) beginning of year as previously reported	Correction of errors, change in reporting entity and adoption of new pronouncements (note 4 to financial statements)	Net position (deficit)– beginning of year, as restated	Net position (deficit) end of year
Agricultural Enterprises Development Administration	\$ 120,079	69,700	_	_	(50,379)	69,490	_	_	52	157	19,320	(70,609)	_	(70,609)	(51,289)
Automobile Accidents Compensation Administration	72,286	89,408	_	_	17,122	(1,367)	_	_	18,780	_	34,535	(179,526)	<del>_</del>	(179,526)	(144,991)
Cardiovascular Center Corporation of Puerto Rico and the Caribbean	76,449	81,844	_	_	5,395	3,696	_	7,827	_	1,527	18,445	(67,547)	3,645	(63,902)	(45,457)
Center of Diabetes for Puerto Rico	798	270	_	_	(528)	338	_	_	_	66	(124)	554	_	554	430
Company for the Integral Development of the "Península de Cantera"	4,588	_	1,517	_	(3,071)	_	_	5	29	_	(3,037)	(43,783)	60	(43,723)	(46,760)
Corporation for the "Caño Martin Peña" Enlace Project	18,181	_	15,821	1,270	(1,090)		_	_	44	_	(1,046)	13,137	_	13,137	12,091
Culebra Conservation and Development Authority	250	59	_	_	(191)	241	_	_	_	47	97	1,154	_	1,154	1,251
Economic Development Bank for Puerto Rico	41,086	161	_	30,673	(10,252)	_	_	_	21,234	491	11,473	(16,277)	_	(16,277)	(4,804)
Farm Insurance Corporation of Puerto Rico	2,805	3,124	_	_	319	_	_	_	3	_	322	(7,732)	(56)	(7,788)	(7,466)
Fine Arts Center Corporation	4,749	710	_	4,800	761	3,943	_	_	1	_	4,705	8,093	_	8,093	12,798
Government Development Bank Debt Restructuring Authority	185,874	50,799	_	_	(135,075)	_	_	_	17	344,422	209,364	(872,454)	_	(872,454)	(663,090)
Institute of Puerto Rican Culture	18,040	_	2,162	_	(15,878)	13,011	_	_	_	840	(2,027)	(17,218)	375	(16,843)	(18,870)
Institutional Trust of the National Guard of Puerto Rico	5,904	6,532	_	_	628	_	_	_	5,119	_	5,747	58,170	_	58,170	63,917
Land Authority of Puerto Rico	19,775	9,135	405	_	(10,235)	_	_	_	_	15,472	5,237	(70,875)	(4,186)	(75,061)	(69,824)
Local Redevelopment Authority of the Lands and Facilities of Naval															
Station Roosevelt Roads	3,262	2,246	899	_	(117)	892	_	_	_	_	775	424	446	870	1,645
Musical Arts Corporation	3,925	478	_	_	(3,447)	5,714	_	_	29	152	2,448	(31,581)	_	(31,581)	(29,133)
Public Corporation for the Supervision and Deposit Insurance of Puerto															
Rico Cooperatives	12,530	25,212	5,859	_	18,541	_	_	_	13,216	_	31,757	103,465	_	103,465	135,222
Puerto Rico Conservatory of Music Corporation	9,971	2,940	_	40	(6,991)	5,377	_	379	2	101	(1,132)	54,864	9,357	64,221	63,089
Puerto Rico Convention Center District Authority	61,762	5,428	_	_	(56,334)	3,518	4,129	_	6	1,113	(47,568)	11,960	_	11,960	(35,608)
Puerto Rico Destination Marketing Corporation	35,375	237	_	_	(35,138)	47,122	_	_	51	824	12,859	8,848	<del>-</del>	8,848	21,707
Puerto Rico Industrial Development Company	93,325	53,324	1,942	_	(38,059)	_	_	_	96	6,531	(31,432)	11,155	2,342	13,497	(17,935)
Puerto Rico Industrial, Tourist, Educational, Medical, and Environmental					()									/ ··	()
Control Facilities Financing Authority	20	_	_	_	(20)	_	_	_	_	35	15	(624)	_	(624)	(609)
Puerto Rico Integrated Transit Authority	2,016		1,494	_	(522)	_	_	_	3	_	(519)	9,271	_	9,271	8,752
Puerto Rico Land Administration	8,962	12,568		_	3,606	_	_	_	/		3,613	151,271	282	151,553	155,166
Puerto Rico and Municipal Islands Maritime Transport Authority	57,747	2,944	147	_	(54,656)	33,901	_	_	_	4,697	(16,058)	(35,040)	3,118	(31,922)	(47,980)
Puerto Rico Metropolitan Bus Authority	54,082	1,487	26,732	_	(25,863)	36,956	_	_		1	11,094	(387,932)	44,390	(343,542)	(332,448)
Puerto Rico Municipal Finance Agency	14,770	_		_	(14,770)	_	_	_	25,073	_	10,303	69,347	_	69,347	79,650
Puerto Rico Municipal Finance Corporation	160,571		159,726	_	(845)	_	_	_	1,335	62	552	34,094	_	34,094	34,646
Puerto Rico Ports Authority	136,536	94,511	21,142	_	(20,883)	9,198	_		13	30,048	18,376	(343,875)	23,012	(320,863)	(302,487)
Puerto Rico Public Broadcasting Corporation	14,203	19,720		_	5,517	603	_	3,951	279	_	10,350	(18,740)	2,476	(16,264)	(5,914)
Puerto Rico Public Private Partnerships Authority	678,579	15,287	622,585	_	(40,707)	52,889	_	_	34	6	12,222	7,828	1,766	9,594	21,816
Puerto Rico School of Plastic Arts	5,790	730	2,968	_	(2,092)	2,221	_	_	648	4 000	777	7,998	(13)	7,985	8,762
Puerto Rico Science, Technology and Research Trust	26,024	197	27,869	_	2,042	_	(4.400)	_	11,149	4,228	17,419	117,004	(0.050)	117,004	134,423
Puerto Rico Tourism Company	95,389	4,134	_	_	(91,255)	_	(4,129)	_	_	114,242	18,858	(123,302)	(2,052)	(125,354)	(106,496)
Puerto Rico Trade and Export Company												10,836	(10,836)		
Total nonmajor component units	\$ 2,045,703	553,185	891,268	36,783	(564,467)	287,743		12,162	97,220	525,062	357,720	(1,607,642)	74,126	(1,533,516)	(1,175,796)